

(Incorporated in the Cayman Islands with limited liability) (於開曼群島註冊成立的有限公司)

(Stock code 股份代號: 0776)

2018 Annual Report 年報



2

Financial Summary	財務摘要	2
Corporate Information	公司資料	3
Chairman's Statement	主席報告	5
Management Discussion and Analysis	管理層討論及分析	9
Biographical Details of Directors and Senior Management	董事及高級管理人員之詳細履歷	18
Report of the Directors	董事會報告	23
Corporate Governance Report	企業管治報告	35
Environmental, Social and Governance Report	環境、社會及管治報告	47
Independent Auditor's Report	獨立核數師報告	71
Consolidated Statement of Profit or Loss	綜合損益表	78
Consolidated Statement of Profit or Loss and Other Comprehensive Income	綜合損益及其他全面收益表	79
Consolidated Statement of Financial Position	綜合財務狀況表	80
Consolidated Statement of Changes in Equity	綜合權益變動表	82
Consolidated Statement of Cash Flows	綜合現金流量表	83
Notes to the Consolidated Financial Statements	綜合財務報表附註	85

-

FINANCIAL SUMMARY 財務摘要

.

.

		2014 二零一四年 HK\$ 港元	2015 二零一五年 HK \$ 港元	2016 二零一六年 HK \$ 港元	2017 二零一七年 HK\$ 港元	2018 二零一八年 HK\$ 港元
Results	業績					
Revenue Loss for the year attributable to owners	收益 本公司擁有人 3 應佔年內虧損	170,373,314	166,290,966	163,495,555	219,516,957	252,363,498
of the Company		(8,081,467)	(10,377,250)	(16,602,345)	(9,112,762)	(34,901,161)
Assets and Liabilities	資產及負債					
Total assets Total liabilities Equity attributable to owners of	總資產 總負債 本公司擁有人 應佔權益	246,353,099 79,690,997	223,279,672 71,672,060	202,723,149 70,034,112	232,752,673 106,240,910	246,504,667 154,188,456
the Company		166,662,102	151,607,612	132,689,037	126,511,763	91,054,088
Loss per share	每股虧損					
Basic Diluted	基本 攤薄	(0.03) (0.03)	(0.04) (0.04)	(0.06) (0.06)	(0.03) (0.03)	(0.12) (0.12)

CORPORATE INFORMATION 公司資料

BOARD OF DIRECTORS

Executive Directors

Mr. Cheng Ting Kong *(Chairman)* Ms. Yeung So Mui Mr. Luk Wai Keung Mr. Leung Kwok Yin

Independent Non-Executive Directors

Mr. Fung Tze Wa Mr. Ting Wong Kacee Mr. Tse Ting Kwan

AUDIT COMMITTEE

Mr. Fung Tze Wa *(Chairman)* Mr. Ting Wong Kacee Mr. Tse Ting Kwan

REMUNERATION COMMITTEE

Mr. Ting Wong Kacee *(Chairman)* Mr. Fung Tze Wa Mr. Tse Ting Kwan

NOMINATION COMMITTEE

Mr. Tse Ting Kwan *(Chairman)* Mr. Fung Tze Wa Mr. Ting Wong Kacee

COMPANY SECRETARY

Mr. Ip Ka Ki

AUDITOR

RSM Hong Kong 29th Floor Lee Garden Two 28 Yun Ping Road Causeway Bay Hong Kong

董事會

執行董事

鄭丁港先生(*主席)* 楊素梅女士 陸偉強先生 梁國賢先生

獨立非執行董事

馮子華先生 丁煌先生 謝庭均先生

審核委員會

馮子華先生(*主席)* 丁煌先生 謝庭均先生

薪酬委員會

丁煌先生(*主席)* 馮子華先生 謝庭均先生

提名委員會

謝庭均先生(*主席)* 馮子華先生 丁煌先生

公司秘書

葉家麒先生

核數師

羅申美會計師事務所 香港 銅鑼灣 恩平道28號 利園二期 29字樓

CORPORATE INFORMATION 公司資料

REGISTERED OFFICE

Cricket Square, Hutchins Drive P. O. Box 2681 Grand Cayman KY1-1111 Cayman Islands

HEAD OFFICE AND PRINCIPAL PLACE OF BUSINESS IN HONG KONG

Room 2408, 24/F, China Merchants Tower, Shun Tak Centre, 168-200 Connaught Road Central, Sheung Wan, Hong Kong

PRINCIPAL BANKERS

In Hong Kong:

The Hongkong and Shanghai Banking Corporation Limited DBS Bank Bank of Communications

In the PRC:

Bank of China Bank of Hangzhou Co., Limited

CAYMAN ISLANDS PRINCIPAL SHARE REGISTRAR AND TRANSFER OFFICE

Maples Fund Services (Cayman) Limited P.O. Box 1093, Boundary Hall, Cricket Square Grand Cayman, KY1-1102 Cayman Islands

HONG KONG BRANCH SHARE REGISTRAR AND TRANSFER OFFICE

Tricor Investor Services Limited Level 22, Hopewell Centre 183 Queen's Road East Hong Kong

STOCK CODE

0776

INVESTOR RELATIONS

For other information relating to the Company, please contact Corporate Communications Department website: www.776.hk e-mail: ir@776.hk

註冊辦事處

Cricket Square, Hutchins Drive P. O. Box 2681 Grand Cayman KY1-1111 Cayman Islands

香港總辦事處及主要營業地點

香港上環干諾道中168-200號 信德中心招商局大廈24樓2408室

主要往來銀行

在香港:

香港上海滙豐銀行有限公司 星展銀行 交通銀行

在中國:

中國銀行 杭州銀行股份有限公司

開曼群島主要股份過戶登記處

Maples Fund Services (Cayman) Limited P.O. Box 1093, Boundary Hall, Cricket Square Grand Cayman, KY1-1102 Cayman Islands

香港股份過戶登記分處

卓佳證券登記有限公司 香港 皇后大道東183號 合和中心22樓

股份代號

0776

投資者關係

有關本公司的其他資料, 請聯絡企業通訊部 網址:www.776.hk 電子郵箱:ir@776.hk

TO OUR SHAREHOLDERS

On behalf of the Board ("Board") of Directors ("Directors") of Imperium Group Global Holdings Limited (the "Company"), I am pleased to present the annual report of the Company and its subsidiaries (collectively, the "Group") and its audited financial results for the financial year ended 31 December 2018.

Amidst generally negative global economic environment coupled with the intense trade dispute with the US, the economy of the People's Republic of China ("PRC") experienced both growth and recovery in 2018. The PRC's gross domestic product annual growth rate was 6.4%, lower than the 6.9% recorded in 2017 and its overall manufacturing business improved due to an increase in export sales. Group turnover increased by approximately HK\$32,847,000 to approximately HK\$252,363,000. In 2018, the Group's loss attributable to shareholders was approximately HK\$34,901,000 representing an increase of approximately HK\$25,788,000 compared to that in 2017. The increase in the Group's loss was mainly attributable to the challenging environment faced by the Group's household products business and our investment in the mobile game business.

BUSINESS REVIEW

During the reporting period, the Group saw marginal improvement in the financial performance of its household products business and successfully established a strong foundation for its mobile business. Whilst this is in line with the Group's plan to broaden its income base, we shall continue to review the profitability and outlook of each business segment and carefully allocate resources to the preferred segments, in order to create the maximum return for the shareholders. As such, we have reviewed the allocation of corporate expenses to business segments over the past two years to better reflect the financial contribution of the segments to the Group.

致股東

本人謹代表帝國集團環球控股有限公司(「本公司」) 董事(「董事」)會(「董事會」)欣然提呈本公司及其 附屬公司(統稱「本集團」)截至二零一八年十二月 三十一日止財政年度的年度報告及經審核財務業 績。

二零一八年年內,縱使全球經濟狀況整體欠佳 及中美貿易糾紛如火如荼,中華人民共和國(「中 國」)經濟仍有所增長及復甦。中國的國內生產總 值年增長率為6.4%,較二零一七年的6.9%為低, 而其整體製造業務受出口銷售額增加帶動而有所 改善。本集團的營業額增加約32,847,000港元至約 252,363,000港元。於二零一八年,本集團的股東 應佔虧損約為34,901,000港元,較二零一七年增加 約25,788,000港元。本集團的虧損增加主要由於本 集團之家居產品業務面臨經營環境困難及我們對 手機遊戲業務之投資所致。

業務回顧

於報告期間,本集團家居產品業務的財務表現仍 略見改善,並已成功為手機遊戲業務建立穩固基 礎。儘管此與本集團擴大收入基礎的計劃一致, 惟我們將繼續檢討各業務分部的盈利能力及前景, 並審慎為優先發展的分部分配資源,以為股東創 造最大回報。因此,我們已檢討過去兩年內向各 業務分部分配公司開支的情況,以更好地反映該 等分部對本集團的財務貢獻。

Household products business

During 2018, revenue from our household products business was approximately HK\$238,848,000 (2017: approximately HK\$209,877,000) representing an increase of 13.8%. The segmental loss for the household products business was approximately HK\$947,000 (2017: approximately HK\$7,921,000). The household products business segment has yet to deliver a positive financial contribution to the Group, even after relocating production to the new site in Yuyao City and taking into consideration the full implementation of the environmental protection and energy saving action plan.

Mobile game business

In order to diversify its business and broaden its income base, the Group expanded into the mobile game business in the second half of 2017 and focused on establishing the foundations for growth in this segment. Besides creating teams in Hong Kong and Taiwan, the Group also completed the acquisition of the entire interests in Cubinet Interactive (MSC) Sdn. Bhd. ("Cubinet") in July 2018 to develop business in Southeast Asia.

During the reporting period, the Group actively identified mobile games to publish in the region and exercised a prudent approach to evaluating such opportunities. Hence, the Group only launched one new game title in December 2018. Combined with the contribution from Cubinet, revenue from the mobile game business during the reporting period was approximately HK\$5,081,000 (2017: not applicable). The segment loss for the twelve months ended 31 December 2018 was approximately HK\$27,906,000 (2017: approximately HK\$5,835,000).

家居產品業務

於二零一八年,來自家居產品業務的收益約為 238,848,000港元(二零一七年:約209,877,000港 元),增加13.8%。家居產品業務的分部虧損約為 947,000港元(二零一七年:約7,921,000港元)。即 使在家居產品業務遷入余姚的新生產基地,並計 及全面實施的環保及節能行動計劃後,該業務分 部仍未能為本集團作出正數財務貢獻。

手機遊戲業務

為分散本集團業務並擴大其收入基礎,本集團已 於二零一七年下半年拓展手機遊戲業務,並努力 為該分部的增長建立基礎。除於香港及台灣建立 團隊外,本集團亦於二零一八年七月完成收購 Cubinet Interactive (MSC) Sdn. Bhd. (「Cubinet」)的全 部權益,以於東南亞發展業務。

於報告期間,本集團積極物色於該地區發佈的 手機遊戲,並審慎審核該等機會。因此,本集團 僅於二零一八年十二月推出一項新遊戲。連同 Cubinet的貢獻,報告期間手機遊戲業務的收益約 為5,081,000港元(二零一七年:不適用)。截至二 零一八年十二月三十一日止十二個月的分部虧損 約為27,906,000港元(二零一七年:約5,835,000港 元)。

During the reporting period, in addition to writing off a deposit paid for game license rights in the first half of 2018, the segment loss included operating expenses incurred for the promotion (including preparation of marketing materials not capitalized) of the game title launched in December 2018 and another game title launched in January 2019. The revenue contribution of these game licenses will be reflected in our 2019 results.

Notwithstanding the above, marketing activities undertaken during 2018 successfully raised the Group's profile in the industry, resulting in a significant increase in the number and quality of business opportunities available to the Group. Through the dedicated effort of the management team, we successfully established a strong foundation for the Group in the mobile game business in 2018, and for its accelerated growth in the near future.

Money lending business

The Group's money lending business continued to provide stable income through its existing customer base. The Group's revenue from the money lending business during the reporting period was approximately HK\$7,105,000 (2017: HK\$8,745,000) while the segment profit was approximately HK\$2,393,000 (2017: approximately HK\$5,683,000).

Property investment business

The Group consolidated its position in the property investment business in 2018 by disposing of its entire interest in the hotel in Liaoning Province, the PRC. As a result, the Group's property investment business now comprises an investment property in Hong Kong and a property in Malaysia, which was obtained as part of the acquisition of Cubinet. The Group's revenue from its property investment business during the reporting period was approximately HK\$1,329,000 (2017: approximately HK\$895,000). The segment profit was approximately HK\$3,521,000 (2017: approximately HK\$1,324,000), mainly due to a gain in the disposal of the interests in the hotel in the PRC. 於報告期間,除撇銷於二零一八年上半年就遊戲版權已付的按金外,分部虧損包括於二零一八年 十二月發佈的遊戲及於二零一九年一月發佈的另 一款遊戲的推廣(包括準備市場推廣材料(尚未資 本化))所產生的經營開支。該等遊戲版權的收益 貢獻將於二零一九年的業績中反映。

儘管如此,於二零一八年開展的市場推廣活動已 成功提升本集團於該行業的知名度,使本集團可 得的商機數量及質量明顯增加。透過管理層團隊 的不懈努力,我們於二零一八年已成功為本集團 的手機遊戲業務於不久的將來的加速發展建立穩 固的基礎。

放債業務

本集團的放債業務繼續透過現有客戶群帶來穩定 的收入。本集團於報告期間來自放債業務的收益 約為7,105,000港元(二零一七年:8,745,000港元), 而分部溢利約為2,393,000港元(二零一七年:約 5,683,000港元)。

物業投資業務

本集團於二零一八年透過出售其於中國遼寧省 的酒店的全部權益,整合其物業投資業務的投資 狀況。因此,本集團的物業投資業務現時包括香 港一處投資物業及馬來西亞一處物業(作為收購 Cubinet之其中一部份所得)。於報告期間,本集 團來自其物業投資業務的收益約為1,329,000港元 (二零一七年:約895,000港元)。分部溢利約為 3,521,000港元(二零一七年:約1,324,000港元), 主要由於出售於中國的酒店的權益所得的收益所 致。

Future prospects

After due review of the competitive position and outlook of the Group's businesses in their respective industries, as detailed in the Management Discussion and Analysis section below, we will focus our growth on the mobile game business as the driver of the Group's performance in the near future.

We will continue to grow the business by publishing more new titles in 2019, as well as investing in research and development to create our own games. We are confident in our ability to grow our mobile game business to become the major contributor of the Group's financial performance, delivering sustainable returns to our shareholders.

APPRECIATION

On behalf of the Board, I would like to express our sincere appreciation to all our investors, customers, partners and shareholders for their ongoing support. I would also like to thank my colleagues for their invaluable contributions throughout the year.

未來前景

於妥善回顧本集團之業務於相應行業之競爭形勢 及展望(詳情載於下文「管理層討論及分析」一節), 我們將手機遊戲業務的增長作為不久將來本集團 業績的驅動力。

我們將繼續透過於二零一九年發佈更多新的遊戲 以及投資於自創遊戲的研發發展該業務。我們相 信有能力將手機遊戲業務發展為本集團財務表現 的主要貢獻者,並為股東帶來可持續的回報。

致謝

本人謹代表董事會衷心感謝所有投資者、客戶、 合作夥伴及股東一如既往的支持,以及各同仁於 過去一年對本集團作出的寶貴貢獻。

Cheng Ting Kong	主席
Chairman	鄭丁港
Hong Kong, 29 March 2019	香港,二零一九年三月二十九日

BUSINESS REVIEW

Household products business

As export sales in the PRC increased, revenue from the household products business was approximately HK\$238,848,000 (2017: approximately HK\$209,877,000) representing an increase of 13.8%. As a result, the segment's gross margin was restored to its 2016 historical level. However, in order to meet the requisites established by the major customer raising their ESG requirements, the Group invested more resources into management systems, resulting in a significant increase in administrative costs. The segmental loss for the Group's household products business was approximately HK\$947,000 (2017: approximately HK\$7,921,000).

The business segment has yet to deliver a positive financial contribution, even after relocating production to the new site in Yuyao City and taking into consideration the full implementation of the environmental protection and energy saving action plan, as set out three years ago. During such period, the Group invested approximately HK\$9,500,000 in capital expenditure to fulfil such initiatives. According to management's estimate, the Group is required to invest additional HK\$6,000,000 to further enhance its ESG standard, as requested by its major customer. This is in parallel to its efforts to diversify its customer base and ongoing operational efficiency improvement programs, with a view to generating a sustainable contribution to the Group.

業務回顧

家居產品業務

由於中國出口銷售增加,來自家居產品業務 的收益約為238,848,000港元(二零一七年:約 209,877,000港元),增加13.8%。因此,分部毛利 率恢復至二零一六年的歷史水平。然而,為達到 主要客戶因其環境、社會及管治要求提高而提出 之先決條件,本集團已向管理系統投入更多資源, 導致行政成本的大幅增加。本集團家居產品業 務之分部虧損約為947,000港元(二零一七年:約 7,921,000港元)。

即使在業務遷入余姚的新生產基地,並計及全面 實施兩年前所頒佈的環保及節能行動計劃後,該 業務分部仍未能為本集團作出正數財務貢獻。於 該期間內,本集團投資約9,500,000港元的資本開 支推行該等計劃。根據管理層估計,本集團須投 資額外6,000,000港元,以按其主要客戶所要求進 一步提升環境、社會及管治水準。這與本集團使 客戶群多元化所作出的措施及持續改善經營效率 之計劃同步進行,以為本集團帶來可持續貢獻。

Mobile game business

According to the 2018 Global Games Market Report published by Newzoo, the size of the global games market increased by 13.3% to US\$137.9 billion in 2018. The Asia Pacific market represented 52% of the global market and grew by 16.8% compared to 2017. Furthermore, mobile gaming was estimated to have generated approximately US\$70.2 billion in 2018, representing 51% of all global game revenues (including computer, console and mobile game). This comprises approximately US\$56.4 billion from smartphone gaming and approximately US\$13.9 billion from tablet games. Growth in 2018 was even higher than the forecast outlined in Newzoo's report released on 28 November 2017.

Besides establishing teams in Hong Kong and Taiwan in the second half of 2017, the Group also acquired the entire interests in Cubinet Interactive (MSC) Sdn. Bhd. ("Cubinet") to develop business in Southeast Asia. The Group was active in identifying mobile games for publishing in the region and has exercised a prudent approach to evaluating such opportunities, particularly after having written off an approximately HK\$4,830,000 deposit paid for game license rights in the first six months of 2018. Furthermore, we have developed various co-publishing arrangements with games studios and business partners, to help mitigate the risks associated with publishing game titles. Hence, the Group only launched one new game title in December 2018. Coupled with the contribution from Cubinet, revenue from the mobile game business during the reporting period was approximately HK\$5,081,000 (2017: not applicable). The segment loss for the twelve months ended 31 December 2018 was approximately HK\$27,906,000 (2017: approximately HK\$5,835,000).

Apart from writing off an approximate HK\$4,830,000 deposit paid for game license rights, the segment loss for the reporting period included operating expenses of approximately HK\$6,803,000 incurred for the promotion of the game title launched in December 2018 and another game title launched in January 2019. The revenue contribution of such game licenses will be reflected in our 2019 results.

Management's efforts in 2018 successfully raised the Group's profile in the industry, resulting in a significant increase in the number and quality of business opportunities available to the Group. The Group is developing a variety of collaboration platforms and appropriate internal control measures to mediate the risks associated with growing the business.

手機遊戲業務

根據Newzoo發佈的《二零一八全球遊戲市場報告》, 全球遊戲市場規模於二零一八年增加13.3%至 1,379億美元。亞太區市場佔全球市場52%,比二 零一七年增長16.8%。此外,估計手機遊戲於二零 一八年已產生約702億美元,佔全球所有遊戲收益 (包括電腦、遊戲機及手機遊戲的收益)約51%, 其中約564億美元來自智能手機遊戲,而約139億 美元平板電腦遊戲。二零一八年的增長甚至超過 Newzoo於二零一七年十一月二十八日發表之報告 內概述的預測。

除於二零一七年下半年在香港及台灣建立團隊外, 本集團亦收購Cubinet Interactive (MSC) Sdn.Bhd. (「Cubinet」)的全部權益,以於東南亞發展業務。 本集團積極物色於該地區發佈的手機遊戲,並審 慎審核該等機會,具體而言於二零一八年首六個 月撇銷為遊戲版權支付的按金約4,830,000港元之 後。此外,我們已與遊戲工作室及商業夥伴發展 不同形式的共同發佈安排,以降低與發佈遊戲有 關的風險。因此,本集團僅於二零一八年十二月 推出一項新遊戲。連同Cubinet的貢獻,報告期間 手機遊戲業務的收益約為5,081,000港元(二零一七 年:不適用)。截至二零一八年十二月三十一日 止十二個月的分部虧損約為27,906,000港元(二零 一七年:約5,835,000港元)。

除撇銷就遊戲版權已付約4,830,000港元的按金外, 報告期間的分部虧損包括於二零一八年十二月發 佈的遊戲及於二零一九年一月發佈的另一款遊戲 的推廣所產生的約6,803,000港元的經營開支。該 等遊戲版權的收益貢獻將於二零一九年業績中反 映。

管理層於二零一八年作出的努力成功提升本集團 於該行業的知名度,使本集團可得的商機數量及 質量明顯增加。本集團正建立各種協作平台及適 當的內部監控措施,以減少業務發展的相關風險。

Money lending business

The Group's money lending business continued to provide stable income through its existing customer base. The Group's revenue from the money lending business during the reporting period was approximately HK\$7,105,000 (2017: HK\$8,745,000) while the segment profit was approximately HK\$2,393,000 (2017: approximately HK\$5,683,000).

Property investment business

The Group consolidated its position in the property investment business in 2018 by disposing of its entire interest in the hotel in Liaoning Province, the PRC, for approximately HK\$20,000,000. As a result, the Group's property investment business now comprises an investment property in Hong Kong and another property in Malaysia, under Cubinet, for rental purpose. The Group's revenue from the property investment business during the reporting period was approximately HK\$1,329,000 (2017: approximately HK\$895,000). The segment profit was approximately HK\$3,521,000 (2017: approximately HK\$1,324,000), mainly due to a gain in the disposal of the interests in the hotel in the PRC.

放債業務

本集團的放債業務繼續透過現有客戶群帶來穩定 的收入。本集團於報告期間來自放債業務的收益 約為7,105,000港元(二零一七年:8,745,000港元), 而分部溢利約為2,393,000港元(二零一七年:約 5,683,000港元)。

物業投資業務

本集團於二零一八年透過以約20,000,000港元出 售其於中國遼寧省的酒店的全部權益,整合其 物業投資業務的投資狀況。因此,本集團的物業 投資業務現時包括一處香港投資物業及另一處 Cubinet名下位於馬來西亞的物業,作租賃用途。 於報告期間,本集團來自物業投資業務的收益約 為1,329,000港元(二零一七年:約895,000港元)。 分部溢利約為3,521,000港元(二零一七年:約 1,324,000港元),主要由於出售於中國的酒店的權 益所得的收益所致。

RESULTS OF OPERATIONS

For the fiscal year ended 31 December 2018, the Group reported a revenue of approximately HK\$252,363,000 (2017: approximately HK\$219,517,000), representing a increase of 15.0% from that of the fiscal year of 2017. The increase in revenue is mainly due to increase of revenue from household products business in PRC and mobile game business.

Gross profit margin increased from 9.8% in 2017 to 11.0% in 2018 due to increase in production volume of household product and high profit margin for money lending and low profit margin for mobile game business.

Other income decreased from approximately HK\$1,849,000 in 2017 to approximately HK\$1,783,000 in 2018, mainly due to the decrease in fair value gain on investment properties during the year.

Distribution costs increased from approximately HK\$452,000 in 2017 to approximately HK\$7,601,000 in 2018 due to increase in marketing expenses and preparation cost for new mobile games which has been launched December 2018 and in January 2019 respectively.

Administrative expenses increased from approximately HK\$27,663,000 in 2017 to approximately HK\$52,057,000 in 2018, mainly due to increase in staff costs for new gaming business, legal and professional fee incurred for acquisition and equity settled share-based transactions.

Other operating expenses increased from approximately HK\$150,000 in 2017 to approximately HK\$4,830,000 in 2018, mainly due to written off of deposit paid for mobile game license rights in first half of 2018.

Finance costs increased from approximately HK\$2,086,000 in 2017 to approximately HK\$2,792,000 in 2018, attributable to the increase in bank and other borrowings during the year.

Income tax expense slightly decreased from approximately HK\$2,028,000 in 2017 to approximately HK\$1,967,000 in 2018, mainly due to decrease of operating profits in money lending business during the year.

經營業績

截至二零一八年十二月三十一日止財政年度,本 集團錄得收益約252,363,000港元(二零一七年: 約219,517,000港元),較二零一七年財政年度增加 15.0%。收益增加主要由於來自中國家居產品業務 及手機遊戲業務的收益增加所致。

毛利率由二零一七年的9.8%上升至二零一八年的 11.0%,乃由於家居產品產量上升及放債業務毛利 率高以及手機遊戲業務毛利率低所致。

其他收入由二零一七年約1,849,000港元減少至二 零一八年約1,783,000港元,主要由於年內投資物 業公允值收益減少所致。

分銷成本由二零一七年約452,000港元上升至二零 一八年約7,601,000港元,乃由於分別於二零一八 年十二月及二零一九年一月推出之新手機遊戲的 市場推廣費用及籌備成本增加所致。

行政開支由二零一七年約27,663,000港元上升至二 零一八年約52,057,000港元,主要由於新遊戲業務 之員工成本、收購事項所產生之法律及專業費用 以及股權結算以股份支付之交易增加所致。

其他經營開支由二零一七年約150,000港元上升 至二零一八年約4,830,000港元,主要由於在二零 一八年上半年撇銷就手機遊戲版權支付之按金所 致。

融資成本由二零一七年約2,086,000港元上升至二 零一八年約2,792,000港元,乃由於年內銀行及其 他借貸增加所致。

所得税開支由二零一七年約2,028,000港元輕微下 降至二零一八年約1,967,000港元,主要由於年內 放債業務的經營溢利減少所致。

LIQUIDITY, FINANCIAL RESOURCES AND FUNDING

As at 31 December 2018, the Group had cash and bank balances of approximately HK\$47,338,000 (2017: approximately HK\$56,227,000) and net current assets of approximately HK\$7,695,000 (2017: approximately HK\$87,243,000), the decrease in net current assets is mainly due to decrease in loan receivables, financial assets at fair value through profit or loss and increase in due to related companies and other payables.

The Group had bank borrowings of approximately HK\$44,952,000 as at 31 December 2018 (2017: approximately HK\$45,670,000). All borrowings were repayable within one year. The Group's borrowings carried interests at fixed rate.

As at 31 December 2018, the Group had current liabilities of approximately HK\$148,296,000 (2017: approximately HK\$104,525,000). The increase in current liabilities was mainly due to the increase in trade payables, other payables and accruals and contract liabilities.

BANK BORROWINGS

As at 31 December 2018, bank borrowings of approximately HK\$44,952,000 (2017: HK\$45,670,000) were secured by corporate guarantee given by a related company.

GEARING RATIO

The Group's gearing ratio, which was derived from the total bank borrowings to total assets, increased from 19.6% in 2017 to 18.2% in 2018, as a result of the decrease in bank borrowings in the PRC.

COMMITMENTS

As at 31 December 2018, the Group's capital and operating lease commitments amounted to approximately HK\$Nil and HK\$13,801,000 (2017: approximately HK\$18,835,000 and HK\$14,719,000) respectively, attributable to acquisition of property, plant and equipment and unlisted equity instruments and mobile game license rights and rental payable for certain offices and factory premises.

CONTINGENT LIABILITIES

As at 31 December 2018, the Group did not have any significant contingent liabilities (2017: Nil).

流動資金、財務資源及融資

於二零一八年十二月三十一日,本集團擁有現金 及銀行結餘約47,338,000港元(二零一七年:約 56,227,000港元)及淨流動資產約7,695,000港元(二 零一七年:約87,243,000港元),淨流動資產減少 乃主要由於應收貸款、按公允值計入損益之金融 資產減少以及應付關聯公司款項及其他應付款項 增加所致。

本集團於二零一八年十二月三十一日擁有銀行借 貸約44,952,000港元(二零一七年:約45,670,000港 元)。所有借貸均須於一年內償還。本集團的借貸 乃按固定利率計息。

於二零一八年十二月三十一日,本集團擁有 流動負債約148,296,000港元(二零一七年:約 104,525,000港元)。流動負債增加主要由於應付貿 易賬款、其他應付款項及應計項目及合約負債增 加所致。

銀行借貸

於二零一八年十二月三十一日,約44,952,000港元 (二零一七年:45,670,000港元)的銀行借貸由一間 關聯公司提供的公司擔保作抵押。

資產負債比率

本集團的資產負債比率(按銀行借貸總額與總資產 的比例計算得出)由二零一七年的19.6%下降至二 零一八年的18.2%,乃由於在中國的銀行借貸減少 所致。

承擔

於二零一八年十二月三十一日,本集團的資本及 經營租賃承擔分別約為零港元及13,801,000港元(二 零一七年:約18,835,000港元及14,719,000港元), 乃來自收購物業、廠房及設備及非上市股權工具 及手機遊戲許可權以及若干辦公室及工廠物業的 應付租金。

或然負債

於二零一八年十二月三十一日,本集團並無任何 重大或然負債(二零一七年:無)。

EXPOSURE TO FLUCTUATION IN EXCHANGE RATES AND RELATED HEDGES

All transactions of the Group are denominated in RMB, HKD, and United States dollars, Malaysia Ringgit and Thai Baht. The Group is exposed to foreign exchange risk with respect to the fluctuation of RMB which may affect the Group's performance and asset. The Group has not entered into any derivative contract to hedged against the risk.

EMPLOYEES AND REMUNERATION POLICY

As at 31 December 2018, the Group employed approximately 590 staffs. The Group's remuneration to employees, including Directors' emoluments, increased by approximately HK\$23,239,000 to approximately HK\$69,437,000 for the fiscal year of 2018.

The Group reviews employee remuneration annually and rewards its employees with reference to the length of services and performance. The Group also has the liberty to grant share options and bonuses to employees of the Group at the discretion of the Directors based on the financial performance of the Group.

匯率波動風險及有關對沖

本集團的所有交易均以人民幣、港元、美元、馬 來西亞令吉及泰銖列值。本集團就人民幣波動承 受外匯風險,可能影響本集團的表現及資產。本 集團並無訂立任何衍生工具合約以對沖該風險。

僱員及薪酬政策

於二零一八年十二月三十一日,本集團僱用約590 名員工。本集團於二零一八年財政年度的僱員 薪酬(包括董事酬金)增加約23,239,000港元至約 69,437,000港元。

本集團經參考僱員的服務年期及表現每年檢討僱 員薪酬及獎勵僱員。本集團亦可基於本集團的財 務表現由董事酌情決定向本集團僱員授出購股權 及花紅。

TREASURY POLICIES AND CAPITAL STRUCTURE

The Group adopts a prudent approach with respect to treasury and funding policies, with a focus on risk management and transactions that are directly related to the underlying business of the Group.

FUTURE PROSPECTS

In order to create maximum returns for Shareholders in a sustainable manner, we have evaluated the outlook and risk factors of the Group's two major businesses as follows:

Household products business

Despite our continuous efforts to diversify our customer base, the Group's household products business is heavily concentrated, with its largest customer contributing over 95% of the segment's revenue. Any disruption to our relationship with the customer or the customer's final performance, could adversely affect the Group's sales performance, financial condition and the results of our operations.

In addition, the raising of requirements for employee benefits and environmental protection initiatives has increased the burden of maintaining the profitability of operations. The recent increased public concern in these areas has further amplified pressure from the Group's customers to invest in equipment and facilities to meet such requests, in addition to raised material costs.

Furthermore, as the trade dispute between China and the US continues, the manufacturing sector in China will likely face intense pressure and become much more competitive. This could pose a significant challenge for the Group to improve its financial performance for the household products business.

財務政策及資本結構

本集團在財務及融資政策方面取態審慎,並專注 於風險管理及與本集團相關業務有直接關係的交 易。

未來前景

為替股東以可持續方式實現最大回報,我們已評 估本集團兩個主要業務之前景及風險因素如下:

家居產品業務

儘管我們持續嘗試分散客戶群,本集團的家居產 品業務極為集中於最大客戶,佔該分部收益超過 95%。如我們與該客戶的關係或該客戶的財務表 現有任何干擾,對銷售表現、財務狀況及經營業 績將有不利影響。

此外,僱員福利要求提高及環境保護倡議均為保 持營運的盈利能力增加負擔。近期公眾對此等範 疇的關注增加,進一步令客戶向本集團加大壓力, 就配合上述要求投資設備及設施,以及提高物料 成本。

此外,中美之間的貿易糾紛持續,中國製造行業 似會面對沉重壓力,競爭亦更白熱化,或會為本 集團改善其家居產品業務之財務表現帶來重大挑 戰。

Mobile game business

The mobile game industry is a fast-growing segment with ever-changing dynamics and opportunities to gain significant market share through enhanced consumer experiences via new products and IPs. Whilst the Group only expanded into this segment in the second half of 2017, it has already established a strong foundation for its accelerated growth in the near future. Notwithstanding the above, the Group is also mindful of the risk associated with this fast growing industry including:

The majority of revenue from mobile games is generated through the sale of in-game virtual items in operating self/co-developed games and licensed games. If the Group is unable to effectively market in-game virtual items or there is a need to change the revenue model in the future, its revenue, operations, financial conditions and business prospects could be materially and adversely affected.

Moreover, the inability to extend the relatively short expected life-span of a mobile game or maintain a game's popularity during its expected life cycle, due to rapid technological changes in the industry, could quickly render games obsolete or unattractive to users.

手機遊戲業務

手機遊戲行業為一個增長迅速的分部,不斷變化 的動力及機遇能讓企業透過以新產品及知識產權 提升客戶服務以佔據重大市場份額。同時本集團 於二零七年下半年始涉足該分部,但已為其於不 久的將來的加速發展建立穩固的基礎。儘管如此, 本集團亦有注意增長迅速行業相關的風險如下:

手機遊戲的大部分收益來自於營運自身/共同開 發的遊戲及特許遊戲時銷售遊戲虛擬物品。倘本 集團無法有效有效推廣遊戲虛擬物品,或有需要 改變未來的收益模式,則收益、營運、財務狀況 及業務前景可能會受到重大不利影響。

此外,由於遊戲行業受瞬息萬變的科技變革所影響,無法延長手機遊戲相對較短的預期遊戲壽命, 或倘遊戲無法維持其於預期生命週期之受歡迎程 度,遊戲將迅即過時或不再吸引用戶。

The mobile games industry is highly competitive. Major competitive factors include the ability to acquire popular games from developers and successful marketing strategies, which increases the visibility of publishers' games amongst the large number of games in the market. Therefore, significant marketing campaigns and promotional efforts are necessary to achieve commercial success, and as such, mobile game operators/publishers need to possess sufficient financial resources.

External interruptions, such as hacking, could weaken players' confidence and drive them away if the Group fails to discover and eliminate such external interruptions. This could disrupt operations and may adversely affect the Group's sales performance, financial position and the result of operations.

Mobile games are operated in a number of countries which have different legal and regulatory requirements. Changes in such requirements could lead to a disruption in our financial performance and in operation model.

During the reported period, the Group implemented appropriate internal control measures to monitor the performance of its business. To further expand the business, the Group will publish more new game titles in 2019, as well as investing in research and development to create its own games. This will be achieved through various partnerships with studios and investors throughout the region. Apart from expanding our network in the mobile game industry, such commercial arrangements will also enable us to better manage the risk associated in growing in this segment.

In summary, the Group believes the mobile game business will become the major contributor of the Group's financial performance in the near future. As such, we will prioritize our the allocation of our resources to focus our growth in the mobile game business, in order to deliver sustainable returns to shareholders. 手機遊戲行業競爭激烈。主要競爭因素包括向開 發商收購流行遊戲的能力,以及成功的市場推廣 策略增加發行商的遊戲在市場眾多遊戲中的知名 度。因此,進行重大市場推廣活動及宣傳工作為 取得商業成功的必要關鍵,故手機遊戲營運商/ 發行商需擁有充足財力。

倘未能發現黑客入侵等外部干擾並將其消除,該 等外部干擾會削弱玩家的信心,並驅使玩家放棄 遊戲。此或會影響營運,並可能對本集團的銷售 表現、財務狀況及經營業績造成不利影響。

手機遊戲將在多個國家營運,而該等國家的法律 及監管要求各異。該等要求的變動或會影響我們 的財務表現及營運模式。

於報告期內,本集團實施適當的內部監控措施以 監察其業務表現。為進一步發展業務,本集團將 於二零一九年發佈更多新遊戲,並投資於自創遊 戲的研發。為實現上文所述,我們將於該地區與 工作室及投資者建立多種形式的合作夥伴關係。 除於手機遊戲行業擴大我們的網絡外,該等商業 安排亦能夠使我們更能管理與發展該分部的相關 風險。

總括而言,本集團相信手機遊戲業務將於不久將 來成為本集團財務表現的主要貢獻者。因此,我 們會將資源優先分配到專注發展手機遊戲業務, 以為股東帶來可持續的回報。

EXECUTIVE DIRECTORS

Mr. Cheng Ting Kong, aged 44, who has been appointed as an executive Director and the chairman of the board of directors on 21 September 2012 and 5 October 2012 respectively. Mr. Cheng is the chairman of the board of directors and executive director of Sun International Group Limited (stock code: 8029) ("Sun International"), a company listed on the Growth Enterprise Market of The Stock Exchange of Hong Kong Limited (the "Stock Exchange") from 5 July 2013. Mr. Cheng's wife, Ms. Yeung So Mui is an executive Director of the Company.

Ms. Yeung So Mui, aged 43, who has been appointed as an executive Director and vice chairlady of the board of directors on 1 September 2016. Ms. Yeung is the founder and a director of Sparkle Life Charity Fund Limited. Ms. Yeung was appointed as a director of Yan Oi Tong Limited on 1 April 2013. Ms. Yeung is experienced in corporate management. Ms. Yeung was an executive director of Suncity Group Holdings Limited (Stock Code: 1383), a company listed on the Main Board of the Stock Exchange from 5 October 2010 to 20 July 2017.

Mr. Luk Wai Keung, aged 54, obtained a Master Degree in Business Administration from the Australian Graduate School of Management of the University of New South Wales and a Bachelor of Science in Engineering from the University of Hong Kong. He has been a member of the Hong Kong Institute of Certified Public Accountants (the "HKICPA") and a Chartered Financial Analyst at the Association for Investment Management and Research. Mr. Luk has over 18 years of experience in the accounting and finance area. He worked for an international accounting firm and held senior positions in a number of listed companies in Hong Kong. Immediately before joining the Company, Mr. Luk served Fu Shou Yuan International Group Limited (Stock Code: 1448), a company listed on the Main Board of the Stock Exchange from November 2013 to April 2015 as its chief financial officer. He was the chief financial officer of Larry Jewelry International Company Limited (Stock Code: 8351), a company listed on the Growth Enterprise Market of the Stock Exchange from July 2011 to October 2013. Mr. Luk was being an executive director of Sun International from 2 December 2015 to July 2016 and he is an independent non- executive Director of Suchuang Gas Corporation Limited (Stock Code: 1430), a company listed on the Main Board of the Stock Exchange.

Mr. Leung Kwok Yin, aged 66, is one of the co-founders of the Group. Mr. Leung is responsible for product development, materials sourcing and marketing of the Group. Mr. Leung graduated from the Hong Kong Polytechnic University in 1975 with a technician diploma in electrical engineering.

執行董事

鄭丁港先生,44歲,分別於二零一二年九月 二十一日及二零一二年十月五日獲委任為執行董 事及董事會主席。鄭先生由二零一三年七月五日 起為太陽國際集團有限公司(股份代號:8029)(「太 陽國際」,一間於香港聯合交易所有限公司(「聯交 所」)創業板上市的公司)之董事會主席及執行董 事,鄭先生的妻子楊素梅女士為本公司執行董事。

楊素梅女士,43歲,於二零一六年九月一日獲委 任為執行董事及董事會副主席。楊女士為點點亮 慈善基金有限公司的創辦人及董事。楊女士於二 零一三年四月一日獲委任為仁愛堂有限公司董事。 楊女士於企業管理方面擁有豐富經驗。楊女士於 二零一零年十月五日至二零一七年七月二十日出 任太陽城集團控股有限公司(股份代號:1383)執 行董事,該公司於聯交所主板上市。

陸偉強先生,54歲,取得新南威爾士大學澳大利 亞管理研究所之工商管理碩士學位及香港大學工 程學理學士學位。彼一直為香港會計師公會(「香 港會計師公會1)會員及美國投資管理研究協會的 特許財務分析師。陸先生於會計及金融方面擁有 逾18年經驗。彼曾任職國際會計師行,並出任香 港多間上市公司的高級職位。緊接加入本公司前, 陸先生於二零一三年十一月至二零一五年四月出 任福壽園國際集團有限公司(股份代號:1448)之 財務總監,該公司於聯交所主板上市。彼於二零 一一年七月至二零一三年十月出任俊文寶石國際 有限公司(股份代號:8351)之財務總監,該公司 於聯交所創業板上市。陸先生於二零一五年十二 月二日至二零一六年七月出任太陽國際之執行董 事,彼現為蘇創燃氣股份有限公司(股份代號: 1430)之獨立非執行董事,該公司於聯交所主板上 市。

梁國賢先生,66歲,本集團聯合創辦人之一。梁 先生負責本集團產品開發、物料採購及市場推廣。 梁先生於一九七五年於香港理工大學畢業,取得 電機工程技術文憑。

INDEPENDENT NON-EXECUTIVE DIRECTORS

Mr. Fung Tze Wa, aged 62. He is a certified public accountant and a director of an accounting firm in Hong Kong. Mr. Fung has various years of experience in auditing, taxation and company secretarial practice in Hong Kong. He obtained a master degree in professional accounting from the Hong Kong Polytechnic University in 2000. He is a member of the HKICPA, the Chartered Association of Certified Accountants, the Taxation Institute of Hong Kong and the Society of Chinese Accountants and Auditors. He has also been appointed as the independent nonexecutive director of Citychamp Watch & Jewellery Group Limited, a company incorporated in the Cayman Island with limited liability and the issued shares of which are listed on the Main Board of the Stock Exchange (Stock Code: 0256), since April 2004 and from September 2004 to September 2015, he was an independent non-executive director of Jiwa Bio-Pharm Holdings Limited, a company incorporated in Bermuda with limited liability and the issued shares of which are listed on the Main Board of the Stock Exchange (Stock Code: 2327). From April 2004 to February 2012, he was an independent non-executive director of New Capital International Investment Limited, a company incorporated in the Cayman Islands with limited liability and the issued shares of which are listed on the Main Board of the Stock Exchange (Stock Code: 1062). Since January 2017, he was an independent non- executive director of Freeman Fintech Corporation Limited, a company incorporated in the Cayman Islands with limited liability and the issued shares of which are listed on the Main Board of the Stock Exchange (Stock Code: 279). Since May 2018, he was an independent non-executive director of Shen Yuan Holdings Limited, a company incorporated in the Bermuda with limited liability and the issued shares of which are listed on the Main Board of the Stock Exchange (Stock Code: 851).

Mr. Ting Wong Kacee, aged 43. He holds a Master of Laws and Postgraduate Certificate in Laws from City University of Hong Kong. He is currently a member of The Hong Kong Bar Association.

Mr. Tse Ting Kwan, aged 43. He holds a Bachelor's Degree in Business Administration. He is currently a fellow member of the Association of Chartered Certified Accountants and an associate member of the HKICPA. Mr. Tse has over 10 years of experience in auditing, finance and accounting. He is currently the financial controller of Chinese People Holdings Company Limited, a company incorporated in Bermuda with limited liability and the issued shares of which are listed on the Main Board of the Stock Exchange (Stock Code: 0681). Since September 2015, he was an independent non-executive director of Thelloy Development Group Limited, a company incorporated in the Cayman Islands with limited liability and the issued shares of which are listed on the Main Board of the Stock Exchange (Stock Code: 1546).

獨立非執行董事

馮子華先生,62歲。彼為執業會計師及香港一間 會計師事務所之董事。馮先生於香港審計、税務 及公司秘書實務方面擁有多年經驗。彼於二零零 零年獲香港理工大學頒授專業會計學碩士學位。 彼為香港會計師公會、特許公認會計師公會、香 港税務學會及香港華人會計師公會會員。彼亦自 二零零四年四月起獲委任為冠城鐘錶珠寶控股有 限公司(該公司為於開曼群島註冊成立之有限公 司,其已發行股份於聯交所主板上市(股份代號: 0256))之獨立非執行董事,及彼自二零零四年九 月至二零一五年九月獲委任為積華生物醫藥控股 有限公司(該公司為於百慕達註冊成立之有限公 司,其已發行股份於聯交所主板上市(股份代號: 2327)) 之獨立非執行董事。自二零零四年四月 起至二零一二年二月,彼擔任新資本國際投資有 限公司(該公司為於開曼群島註冊成立之有限公 司,其已發行股份於聯交所主板上市(股份代號: 1062))之獨立非執行董事。自二零一七年一月起, 彼擔任民眾金融科技控股有限公司(該公司為於開 曼群島註冊成立之有限公司,其已發行股份於聯 交所主板上市(股份代號:279))之獨立非執行董 事。自二零一八年五月起,彼擔任盛源控股有限 公司(該公司為於百慕達註冊成立之有限公司,其 已發行股份於聯交所主板上市(股份代號:851)) 之獨立非執行董事。

丁煌先生,43歲。彼持有香港城市大學法學碩士 和法學專業證書。目前,彼為香港大律師公會的 成員。

謝庭均先生,43歲。彼持有工商管理學士學位。 彼現為特許公認會計師公會之資深會員及香港會 計師公會之會員。謝先生於審計、財務及會計方 面擁有逾10年經驗。彼現為中民控股有限公司(該 公司為於百慕達註冊成立之有限公司,其已發行 股份於聯交所主板上市(股份代號:0681))之財務 總監。自二零一五年九月起,彼為德萊建業集團 有限公司(該公司為於開曼群島註冊成立之有限公 司,其已發行股份於聯交所主板上市(股份代號: 1546))之獨立非執行董事。

SENIOR MANAGEMENT

Choe Yang Yeat, aged 43, is the co-founder, executive director, and chief executive officer of the Cubinet Interactive Holdings Sdn. Bhd, a wholly-owned subsidiary of the Company since 2006. Under his leadership, he has successfully expanded the online entertainment business to five countries in Southeast Asia with an impressive eight million registered member database. He is directly responsible for the corporate strategy planning and business development expansion. He graduated with Bachelor of Commerce from Curtin University of Technology, Western Australia.

During his 13 years of experience in the online entertainment business, he has won numerous awards as the lending game publisher in the Southeast Asia region and built an expansive business relationships network with leading companies in the online entertainment industry in East Asia, he managed to secure world class products in Southeast Asia region. With his strategies in penetrating Southeast Asia markets, Cabinet Interactive Holdings Sdn. Bhd. has established wide coverage of payment channels in almost every city with experienced internal content localisation, marketing and operation teams in different countries and serving millions of users with different languages in five countries in Southeast Asia.

He also currently serves on the board of Trisilco IT Sdn Bhd, a leading software vendor providing innovative software solutions for the banking and financial industry.

Lim Hock Yew, aged 45, is the co-founder, executive director, and chief technology officer of the Cubinet Interactive Holdings Sdn. Bhd, a wholly-owned subsidiary of the Company since 2006. He is responsible for the IT strategy and directing the growth of development of online platform (www.cubizone.com) to five countries in Southeast Asia. Under his leadership, the IT implementation services extended from games portals and servers hosting through IDC (Internet Data Centre) and cloud to payment gateway integration as well as customer acquisition and analytics.

He graduated from Coventry University, the United Kingdom with Bachelor of Science (Honours) major in Computer Science. He also holds Postgraduate Diploma in Information Technology in Business from the University of Lincolnshire and Humberside, the United Kingdom.

高級管理人員

Choe Yang Yeat,43 歲,自二零零六年起為 Cubinet Interactive Holdings Sdn. Bhd.(本公司的全 資附屬公司)之聯合創始人、執行董事及首席執行 官。在其帶領下,彼成功將網上娛樂業務擴展至 東南亞地區的五個國家,並擁有驚人的八百萬註 冊會員數。彼直接負責公司戰略規劃及業務發展 擴張。彼畢業於西澳洲科廷科技大學獲商業學士 學位。

Choe先生在網絡娛樂業務方面擁有13年的經驗, 曾作為借貸遊戲發行商在東南亞地區獲得多個 獎項,並與東亞在線娛樂行業的領先公司建立了 廣泛的業務關係網絡,彼致力於在東南亞地區獲 得世界級產品。憑藉其打入東南亞市場的策略, Cabinet Interactive Holdings Sdn. Bhd.幾乎在每個城 市都通過經驗豐富的內部內容本地化建立了廣泛 的支付渠道、在不同國家建立了營銷及運營團隊 並在東南亞的五個國家用不同語言為數百萬用戶 提供服務。

彼目前亦擔任Trisilco IT Sdn Bhd(一間為銀行業及 金融業提供創新軟件解決方案的領先軟件供應商) 之董事會成員。

Lim Hock Yew,45歲,自二零零六年起為Cubinet Interactive Holdings Sdn. Bhd.(本公司的全資附屬 公司)之聯合創辦人、執行董事及首席技術官。 彼負責信息技術戰略,並指導在線平台(www. cubizone.com)發展至東南亞五個國家之增長。在 其領導下,信息技術實施服務從通過IDC(互聯網 數據中心)及雲託管的遊戲門戶和服務器擴展至支 付網關集成以及客戶獲取和分析。

彼畢業於英國考文垂大學,獲計算機科學專業理 學學士(榮譽)學位。彼亦擁有英國林肯郡與亨伯 賽德郡大学的商業信息技術碩士文憑。

Li Hang Sze, aged 40, was appointed as head of business development of Seven Senses Game Company Limited, a wholly-owned subsidiary of the Company since September 2017. He has over 20 years' experience in game industry. He previously worked in various game companies including Gameone Group Limited, Funtwon Hong Kong Limited and Gamania Digital Entertainment (H.K.) Co., Ltd.. Afterward, he joined a telecom company in Hong Kong, namely PCCW and was in charge of the game department. He has experiences in management, business development, operation and marketing, etc., with business network in the PRC, Japan, Korea, Taiwan and Southeast Asia. He previously used two months to set up operation and localisation team in Taiwan, and the team released two games in Chinese version, both were developed by Japanese developers which then had great success. He also helped to set up game operation teams in Indonesia and released a mobile app platform with over 10 thousand applications. He was also the co-producer with Shanghai Juduo (上海句多網絡科技有限 公司) for their strategic football mobile game "Realtime Eleven". He worked with business partners, including Microsoft, Baidu, Beijing Kunlun Tech Co., Ltd., International Games System Co., Ltd. (IGS) and Chinese Gamer International Corporation, etc. He also launched various MMORPG, casino, music, soccer and puzzle games. One of the games, "Championship Football Manger" was ranked top 10 in both App Store for iOS and Google Play Store.

Lee Xuanrong, aged 44, was appointed as general manager of Seven Senses Game Company Limited, a wholly-owned subsidiary of the Company has been engaged in the game industry for more than ten years and has extensive experience in game operations, marketing, and product content planning. He was responsible for large-scale terminal operations such as "Audition" and "Age of WuShu". Furthermore, he is also a well-known FPS (first person shooter) game distribution consultant for "King of AVA". He is good at game operations management, platform operation, channel gold flow, cooperation in different industries, advertising, game check and procurement, factory coordination and product adjustment, background statistics analysis, etc., and is experienced in item game operation business operation. The game, "Audition", has a total of 7 million users in Taiwan, and the revenue exceeded US\$30 million. "Age of WuShu" achieved over US\$4.0 million in half a year through international service.

Afterwards, he devoted more time and effort in the mobile game market with market trends and led a new team to focus on Taiwan, Hong Kong and Macau mobile game operations and movie entertainment production and licensing promotion business. He is also familiar with games and home games in Japan and South Korea and ACG (Animation, Comic, Game). He officially joined the Group in 2018, leading a Taiwan team responsible for game operations in Northeast Asia and other overseas regions such as Europe and the United States. 李恒思,40歲,自二零一十年九月獲委任為本公 司全資附屬公司七元素遊戲有限公司的業務發展 主管,彼於過去二十年一直活躍於遊戲行業。李 先生曾於Gameone Group Limited、Funtwon Hong Kong Limited及Gamania Digital Entertainment (H.K.) Co., Ltd.等遊戲公司任職。其後,彼於香港最大電 訊公司PCCW負責遊戲部門工作。其專業知識涵蓋 管理、商務、研發、營運及推廣等等,足跡及人 脈遍及中、日、韓、台及東南亞各國。彼曾僅用 兩個月的時間於台灣建立營運及本地化團隊,並 成功推出兩款由日本製作團隊開發的手遊產品中 文版,東南亞方面也曾在印尼組建營運團隊及推 出移動應用平台,平台上擁有多達過萬款應用。 遊戲研發方面亦曾以聯合製作人身份於國內參與 上海句多網絡科技有限公司開發的《實戰11人》足 球經營手遊項目。彼曾合作的遊戲夥伴包括歐美 的Microsoft、中國的百度、昆侖、台灣的IGS、中 華網龍等等。李先生曾處理過的線上產品類別包 括MMORPG、棋牌、音樂、足球、Puzzle等等。其 中《冠軍球會》曾在香港蘋果App Store及谷歌電子 商店達到前十名。

李萱榮,44歲,已獲委任為本公司全資附屬公司 七元素遊戲有限公司之總經理,從事遊戲業十多 年,具有豐富遊戲營運、市場、產品內容策畫經 驗。彼負責「勁舞團」、「九陰真經」等大型端遊運 營。此外,彼兼任「AVA戰地之王」知名FPS(第一 人稱射擊遊戲)遊戲發行顧問;擅長遊戲營運管 理、平台運作、通路金流、異業合作、廣告投放、 遊戲檢核及採購、原廠協調與產品調改、後臺統 計分析等並於遊戲營運事務運作方面頗有經驗。 該遊戲,「勁舞團」,在台累計用戶達700萬,營 收突破3,000萬美元;「九陰真經」國際服半年突破 400萬美元佳績。

其後,彼隨市場趨勢於移動遊戲市場投入更多的時間及精力,率領新團隊專注台港澳手遊運營事務及電影娛樂製作與授權推廣事業。彼亦熟捻日、 韓地區遊戲、家機以及二次元動漫市場(動畫、漫 畫、遊戲)。彼於二零一八年正式加入本集團,率 領台灣團隊負責東北亞與歐美等海外地區遊戲運 營事務。

Chen Hung Wen, aged 47, was appointed as deputy general manager of Seven Senses Game Company Limited, a wholly-owned subsidiary of the Company since August 2017. He has over 20 years experience in game operation, marketing, media, content channels, etc. Joined Soft-world in 2004, and in charge of RO, World of Warcraft online game marketing. James and his team worked closely with the developer in localizing the game to fit market needs, and it was a huge success. They have built "World of Warcraft" official website, and published "World of Warcraft" newsletter online, used online media to create massive exposure. Made full use of online ads, forum discussions, create online hit topics, manage game guilds and community, making "World of Warcraft" a constantly discussed topic online and soon became the biggest MMORPG game in the market. In 2006, James was promoted to team leader of World of Warcraft operation team, he was in charge of operation, community promotion and esport marketing, etc. He was then given the great challenge to grow the user base of the game, therefore he made many changes in operating the game and manage to break the highest online record in his first year as team leader. In November 2008, the team brought in the 3.0 version of the game, and they broke the top user online record again. In 2014, James leads the team to handle NBA 2K online game operation, which allowed him to work with various big names in the global game industry. He is in charge of Taiwan operation team.

Ip Ka Ki, aged 39, was appointed as the company secretary with effect from 31 March 2017. He obtained a Bachelor's Degree in Business Administration (Honours) in Accountancy from the Lingnan University in 2003. He is a member of The Association of Chartered Certified Accountants and a member of The Hong Kong Institute of Chartered Secretaries. He has over 15 years of experience in accounting, auditing and finance. Since December 2017, he was an independent non-executive director of Vicon Holdings Limited, a company incorporated in the Cayman Islands with limited liability and the issued shares of which are listed on the Main Board of the Stock Exchange (Stock Code: 3878).

陳鴻文,47歲,自二零一七年八月起獲委任為本 公司全資附屬公司七元素遊戲有限公司的副經理, 他曾有20年以上遊戲營運/行銷/媒體/內容頻 道/相關經驗,於二零零四年加入智冠科技後, 初期負責RO仙境傳説、魔獸世界等大型端遊行銷。 陳鴻文及其團隊完美結合原廠規範在地經驗,規 劃建立線上遊戲「魔獸世界」官方網站,同時發行 「魔獸世界」遊戲電子報,改變集團過往行銷策略, 大量運用網路行銷,善用網路廣告策略、討論版 話題操作、網路議題塑造、經營遊戲公會社群, 讓「魔獸世界」話題在網路延燒,推出後即成為市 場上最大的MMORPG遊戲。於二零零六年,陳鴻 文轉任 魔獸世界營運主管,負責 魔獸世界營運/ 社群推廣/電競推廣等事項,被賦予突破成長瓶 頸的大挑戰,因此大幅修改過往運營模式,於經 手營運第一年即打破前年最高上線人數紀錄,二 零零八年十一月引進美方3.0改版,再創歷年最高 上線人數紀錄。陳鴻文於二零一四年帶領團隊接 手NBA 2K端遊營運等相關工作,擁有與多間國際 知名遊戲廠商合作經驗,他負責台灣遊戲營運團 隊。

葉家麒,39歲,自二零一七年三月三十一日起獲 委任為公司秘書,他於二零零三年自嶺南大學取 得會計學(榮譽)工商管理學士學位。他為特許公 認會計師公會資深會員及香港特許秘書公會會員。 他擁有逾15年會計、審計及財務經驗。自二零 一七年十二月起,彼為Vicon Holdings Limited(該公 司為於開曼群島註冊成立之有限公司,其已發行 股份於聯交所主板上市(股份代號:3878))之獨立 非執行董事。

The Board are pleased to present their report together with the audited financial statements of the Group for the year ended 31 December 2018.

The Company was incorporated in the Cayman Islands as an exempted company with limited liability on 19 January 2005 under the Companies Law, Cap 22 (Law 3 of 1961, as consolidated and revised) of the Cayman Islands.

PRINCIPAL ACTIVITIES AND SUBSIDIARIES

The Company acts as an investment holding company. The activities of its principal subsidiaries as at 31 December 2018 are set out in note 42 to the financial statements.

RESULTS AND APPROPRIATIONS

The results of the Group for the year ended 31 December 2018 and the state of affairs of the Group at that date are set out in the consolidated statement of profit or loss and consolidated statement of financial position of this annual report respectively.

The Board do not recommend payment of any final dividend for the year ended 31 December 2018 (2017: Nil).

RESERVES

Details of the movement in the reserves of the Group and the Company during the year are set out in the consolidated statement of changes in equity and note 41(b) to the financial statements respectively.

DISTRIBUTABLE RESERVES

At 31 December 2018, the Company's reserves available for cash distribution amounted to approximately HK\$42,967,000. Under the Companies Law (Revised) of the Cayman Islands, the share premium of the Company is distributable to the shareholders of the Company provided that immediately following the date on which the dividend is proposed to be distributed, the Company will be in a position to pay off its debts as they fall due in the ordinary course of business. The share premium may also be distributed in the form of fully paid bonus shares.

PROPERTY, PLANT AND EQUIPMENT

Details of movements in property, plant and equipment of the Group during the year are set out in note 18 to the financial statements. 董事會欣然提呈董事會報告及截至二零一八年 十二月三十一日止年度本集團的經審核財務報表。

本公司於二零零五年一月十九日根據開曼群島法 例第22章公司法(一九六一年第3號法律,經綜合 及修訂)在開曼群島註冊成立為獲豁免有限公司。

主要業務及附屬公司

本公司為投資控股公司。其於二零一八年十二月 三十一日的主要附屬公司的業務載於財務報表附 註42。

業績及撥付

截至二零一八年十二月三十一日止年度本集團業 績及於該日期的本集團事務狀況分別載於本年報 的綜合損益表及綜合財務狀況表。

董事會並不建議派付截至二零一八年十二月 三十一日止年度任何末期股息(二零一七年:無)。

儲備

本集團及本公司年內儲備變動的詳情分別載於綜 合權益變動表及財務報表附註41(b)。

可供分派儲備

於二零一八年十二月三十一日,本公司可供現金 分派之儲備約為42,967,000港元。根據開曼群島公 司法(經修訂),本公司之股份溢價可分派予本公 司股東,惟本公司須於緊隨建議派發股息日之後 仍有能力償還在日常業務過程中到期之債務。股 份溢價亦可以繳足紅利股份的形式分派。

物業、廠房及設備

本集團年內物業、廠房及設備的變動詳情載於財務報表附註18。

INVESTMENT PROPERTIES

Details of movements in investment properties of the Group during the year are set out in note 19 to the financial statements.

SHARE CAPITAL

Details of movements in share capital of the Company during the year are set out in note 37 to the financial statements.

MAJOR CUSTOMERS AND SUPPLIERS

The information in respect of the Group's sales and purchases attributable to the major customers and suppliers respectively during the financial year is as follows:

投資物業

本集團年內投資物業的變動詳情載於財務報表附 註19。

股本

本公司年內股本的變動詳情載於財務報表附註37。

主要客戶及供應商

於本財政年度內,主要客戶及供應商分別佔本集 團銷售及採購額的資料如下:

		Percentage of the Group's total Sales/Purchases 佔本集團銷售/ 採購總額百分比
The largest customer	最大客戶	93.17%
Five largest customers in aggregate	五大客戶合計	95.03%
The largest supplier	最大供應商	21.91%
Five largest suppliers in aggregate	五大供應商合計	56.23%

None of the Directors or any of their associates or any shareholders of the Company (who or which to the knowledge of the Directors own more than 5.0% of the share capital of the Company) has any beneficial interest in any of the Group's five largest customers and five largest suppliers.

DIRECTORS

The Directors during the financial year and up to the date of this report were:

Executive Directors

Mr. Cheng Ting Kong *(Chairman)* Ms. Yeung So Mui Mr. Luk Wai Keung Mr. Leung Kwok Yin

Independent Non-Executive Directors

Mr. Fung Tze Wa Mr. Ting Wong Kacee Mr. Tse Ting Kwan 概無董事、彼等的聯繫人或本公司的任何股東(就 董事所知擁有超過5.0%本公司股本者)擁有本集團 任何五大客戶及五大供應商的實益權益。

董事

於本財政年度及直至本報告刊發日期止的董事如 下:

執行董事

鄭丁港先生(*主席)* 楊素梅女士 陸偉強先生 梁國賢先生

獨立非執行董事

馮子華先生 丁煌先生 謝庭均先生

BIOGRAPHICAL DETAILS OF THE DIRECTORS

The biographical details of the Directors are set out on page 18 to page 19 of this annual report.

DIRECTORS' SERVICE CONTRACTS AND ROTATION

The appointment of each Director is subject to retirement by rotation and, being eligible, offers themselves for re-election in accordance with the Company's articles of association. All of the independent nonexecutive Directors has entered a service contract with the Company for a term of 3 years and is subject to retirement by rotation and re-election in accordance with the articles of association of the Company and the Corporate Government Code as set out in Appendix 14 to the Rules Governing the Listing of Securities on the Stock Exchange (the "Listing Rules").

In accordance with the provisions of the Company's articles of association, Ms. Yeung So Mui, Mr. Luk Wai Keung, and Mr. Leung Kwok Yin will retire from office by rotation and, being eligible, offer themselves for re-election at the forthcoming annual general meeting ("AGM").

Mr. Luk Wai Keung has entered a service contract with the Company, save as disclosed above, none of the Directors has entered or has proposed to enter into any service contract with the Company or any of its subsidiaries which is not expiring or determinable by the employing company within one year without payment of compensation other than statutory compensation.

DIRECTORS' EMOLUMENTS

Details of Directors' emoluments on a named basis are set out in note 12 to financial statements.

ANNUAL CONFIRMATION FROM INDEPENDENT NON-EXECUTIVE DIRECTORS

The Company had received written confirmation from each of the independent non-executive Directors of their independence pursuant to rule 3.13 of the Listing Rules and both the Board and the Nomination Committee considered that all independent non- executive Directors are independent.

董事之詳細履歷

董事之詳細履歷載於本年報第18頁至第19頁。

董事之服務合約及輪席

各獲委任的董事須根據本公司的組織章程細則輪 席告退,並符合資格膺選連任。所有獨立非執行 董事均已與本公司訂立為期3年的服務合約,並須 根據本公司的組織章程細則及聯交所證券上市規 則(「上市規則」)附錄十四所載的企業管治守則輪 席告退及連任。

根據本公司組織章程細則的規定,楊素梅女士、 陸偉強先生及梁國賢先生將於即將舉行的股東週 年大會(「股東週年大會」)上輪席告退,但符合資 格膺選連任。

陸偉強先生已與本公司訂立服務合約,除上文所 披露者外,概無董事已與本公司或其任何附屬公 司訂立或擬訂立不可於一年內無須支付賠償(法定 賠償除外)則期滿或終止的任何服務合約。

董事酬金

以記名方式的董事酬金詳情載於財務報表附註12。

獨立非執行董事之年度確認

本公司已根據上市規則第3.13條收到各獨立非執 行董事的書面獨立性確認書。董事會及提名委員 會均認為所有獨立非執行董事均為獨立人士。

DIRECTORS' INTERESTS AND SHORT POSITIONS IN SHARES, UNDERLYING SHARES AND DEBENTURES OF THE COMPANY AND ITS ASSOCIATED CORPORATIONS

As at 31 December 2018, the interests and short positions of the Directors in the shares, underlying shares and debentures of the Company or any of its associated corporations (within the meaning of Part XV of the Securities and Futures Ordinance (the "SFO")) (the "Associated Corporations") notified to the Company and the Stock Exchange pursuant to Division 7 and 8 of Part XV of the SFO (including interests or short positions which they were taken or deemed to have under such provisions of the SFO or as recorded in the register required to be kept by the Company and the Stock Exchange pursuant to the Model Code for Securities Transactions by Directors of Listed Issuers (the "Model Code") were as follows:

董事於本公司及其相聯法團的股份、相 關股份及債券中的權益及淡倉

於二零一八年十二月三十一日,董事於本公司或 其任何相聯法團(定義見證券及期貨條例(「證券及 期貨條例」)第XV部)(「相聯法團」)的股份、相關股 份及債券中擁有根據證券及期貨條例第XV部第7及 第8分部而須知會本公司及聯交所的權益及淡倉(包 括彼等根據證券及期貨條例的有關條文被當作或 被視為擁有的權益及淡倉),或根據證券及期貨條 例第352條本公司須予存置的登記冊所記錄,或根 據上市發行人董事進行證券交易的標準守則(「標 準守則」)須知會本公司及聯交所的權益及淡倉如 下:

	Number of shares 股份數目							
Nam	e of Director	Personal interests	Family interests		porate terests	Total	Percentage of aggregate interests to total number of shares in issue ³ 權益總額佔 已發行股份	
董事	姓名	個人權益	家族權益	公	司權益	總數	總數之百分比3	
	heng Ting Kong 巷先生	_	_	179,407,	488² (L)	179,407,488 (L)¹	62.46%	
Mr. L	uk Wai Keung 強先生	1,000,000 (Note 3) (附註3)	_		_	1,000,000 (Note 3) (附註3)	0.35%	
Notes:				附註:				
 The letter "L" represents the Director's interests in the Shares and underlying 1. Shares or, as the case may be, the equity interest of the Company or its associated corporations. 				•	字母[L]代表董事於本公司或其相聯法團的股份及 相關股份或(按情況而定)股權的權益。			
Holdings Limited ("Power Ocean"), which holds 179,407,488 shares of the 其持有之 Company. Mr. Cheng Ting Kong has 50% interest in Power Ocean, he is therefore 港先生				其持有本 港先生擁	丁港先生透過力海控服 公司179,407,488股股份 ■有力海50%權益,因↓ 7,488股股份中擁有權差	})持有的權益。鄭丁 比,彼被視為於本公		
3.	3. The 1,000,000 share options of the Company were granted to Mr. Luk Wai Keung 3 on 23 May 2018, which represent the outstanding options granted to, and get to be exercised by Mr. Luk Wai Keung under the Company's share option scheme approved and adopted by the shareholders on 26 November 2008.)	1,000,000 十一月二	·二零一八年五月二十3)份購股權,其指根據2 十六日批准及採納之則 授予陸偉強先生並將由	本公司於二零零八年 構股權計劃將未行使	
4.		usted based on the total num ember 2018 (i.e. 287,206,000 s		e 4.		根據於二零一七年十二 份總數(即287,206,000		

Save as disclosed above, as at 31 December 2018, none of the Directors had any other interests or short positions in the shares, underlying shares or debentures of the Company or any of its Associated Corporations which had been entered in the register kept by the Company pursuant to Section 352 of the SFO or as otherwise notified to the Company and the Stock Exchange pursuant to the Model Code.

DIRECTORS' INTERESTS IN CONTRACTS OF SIGNIFICANCE

No contract of significant to which the Company or any of its subsidiaries was a party and in which a Director had a material interest, whether directly or indirectly, subsisted at the end of the year under review or any time during the year under review save and except for the transactions disclosed as connected and/or related party transactions in accordance with the requirements of the Listing Rules and accounting principles generally accepted in Hong Kong.

DIRECTORS' INTERESTS IN COMPETING BUSINESSES

Mr. Cheng Ting Kong, the Chairman of the Board and an executive Director, (i) is a director and a beneficial owner of Sun Finance Company Limited ("SFCL"), a company incorporated in Hong Kong and a licensed money lender engaged in money lending business under the MLO; and (ii) is a director and a substantial shareholder (as defined under the Listing Rules) of Sun International which engages in money lending business through its subsidiary, Sun International Credit Limited ("SICL"), a company incorporated in Hong Kong and a licensed money lender under MLO.

SFCL and SICL competes or may compete, either directly or indirectly, with the business of the Group.

The Board considers that, having considered the facts that:

- Mr. Cheng is fully aware of his fiduciary duty to the Group and he will abstain from voting on any matter when there is or may be a conflict of interest;
- (ii) The Group is a capable of, and does carry on its business independently of, and on an arm's length basis with the competing business of SFCL and SIRL;

除以上披露者外,於二零一八年十二月三十一日, 概無董事於本公司或其任何相關法團之股份、相 關股份或債券中擁有根據證券及期貨條例第352條 本公司須予存置之登記冊所記錄,或根據標準守 則須知會本公司及聯交所的任何其他權益或淡倉。

董事於重大合約之權益

除根據上市規則及香港公認會計原則之要求披露 為關連及/或關聯方交易之交易外,董事概無於 本公司或其任何附屬公司所訂立之於回顧年度結 束或回顧年度內任何時間存續之重大合約中直接 或間接擁有重大權益。

董事於競爭業務之權益

董事會主席兼執行董事鄭丁港先生,(i)為太陽國際 財務有限公司(「太陽國際財務」)的董事及實益擁 有人,太陽國際財務為於香港註冊成立的公司及 根據放債人條例從事放債業務的持牌放債人;及(ii) 為太陽國際的董事及主要股東(定義見上市規則), 通過其附屬公司太陽國際信貸有限公司(「太陽國 際信貸」)從事放債業務,太陽國際信貸為於香港 註冊成立的公司及放債人條例項下持牌放債人。

太陽國際財務及太陽國際信貸與本集團之業務直 接或間接出現競爭或可能出現競爭。

董事會認為,經考慮以下情況:

- (i) 鄭先生完全知悉彼對本集團的受信責任, 及彼會就有或可能有利益衝突的任何事宜 放棄投票;
- (ii) 本集團的業務能夠並事實上獨立於太陽國際財務及太陽國際資源的競爭業務以及按 公平基準進行;

- (iii) An executive committee will be informed to ensure business opportunities and the performance of Best Gold Corporation Limited, a wholly-owned subsidiary of the Company will be independently assessed and reviewed from time to time;
- (iv) Mr. Cheng will abstain from voting on any matter where there (iv) is or may be a conflict of interest in accordance with the requirements of the articles of association of the Company; and
- (v) Mr. Cheng will allow Best Gold Corporation Limited to remain as an independent operating entity with its own management team and distribution network and will not involve in its daily management.

Since (i) all the major and important corporate actions of the Company are and will be fully deliberated and determined by the Board; and (ii) any director(s) who is/are or deemed to be interested in any proposed transaction(s) will have his/their interest fully disclosed and will abstain from voting at the relevant resolution(s) in accordance with the applicable requirements of the articles of association of the Company, the Board is of the view that each of the Relevant Directors does not, by himself or in an individual capacity, competes with the Company and/or the business of the Group. The Group's interest is adequately safeguarded.

COMPETITION AND CONFLICT OF INTERESTS

Except of the above, as at 31 December 2018, none of the directors, the management shareholders (as defined in the Listing Rules) or the substantial shareholders of the Company, or any of their respective associates, has engaged in any business that competes or may compete with the businesses of the Group or has any other conflict of interests with the Group.

PUBLIC FLOAT

Based on the information that is publicly available to the Company and within the knowledge of the Directors, there was sufficiency of public float of the Company's securities as required under the Listing Rules up to the date of this report.

PRE-EMPTIVE RIGHTS

There is no provision for pre-emptive rights under the Company's Articles of Association or the laws in the Cayman Islands.

- (iii) 執行委員會將予成立,以確保能夠不時獨 立評估和檢討商機和本公司全資附屬公司 金瑞興業有限公司的表現;
 - 鄭先生根據本公司組織章程細則的規定將 就有或可能有利益衝突的任何事宜放棄投 票;及
- (v) 鄭先生將允許金瑞興業有限公司以其自身 管理團隊及分銷網絡保留作為獨立營運實 體,且將不會涉及其日常管理。

由於(i)本公司現時及未來之所有主要及重要企業活動均由董事會全面考慮及決定;及(ii)於任何建議 交易中擁有或被視為擁有權益之任何董事將全面 披露其權益,並將根據本公司組識章程細則之適 用規定放棄就相關決議案投票,故董事會認為各 相關董事並未以其自身或個人身份與本公司及/ 或本集團之業務競爭。本集團之利益得到充分保 障。

競爭及利益衝突

除上述情況外,於二零一八年十二月三十一日, 本公司董事、管理層股東(定義見上市規則)或主 要股東、或任何彼等各自之聯繫人士概無從事任 何與本集團業務構成或可能構成競爭或與本集團 有任何其他利益衝突之業務。

公眾持股量

截至本報告日期,根據本公司公開獲得之資料及 據董事所知,本公司已按上市規則之規定維持足 夠公眾持股量。

優先購買權

本公司的組織章程細則或開曼群島法例並無有關 優先購買權的規定。

SHARE OPTION

On 26 November 2008, the Company adopted the existing share option scheme (the "Existing Option Scheme"), which was valid and effective for a period of ten years from its date of adoption. The Existing Share Option Scheme will expire on 25 November 2018.

As at 31 December 2018, there are 6,980,000 share options were granted under the Existing Option Scheme which remain outstanding. Such outstanding options will confirm to be valid and exercisable upon the termination of the Existing Share Option Scheme.

On 29 June 2018, a resolution was passed in the 2018 annual general meeting of the Company to adopt a new share option scheme (the "New Share Option Scheme").

The Listing Committee of the Stock Exchange has granted the listing of, and permission to deal in the shares of the Company which may fall to be issued pursuant to the exercise of the options which was granted and/or may be granted under the New Share Option Scheme subsequently.

The following is a summary of the principal terms of the New Share Option Scheme.

New Share Option Scheme

Purpose

To provide an incentive or a reward to eligible persons for their contribution to the Group and/or to enable the Group to recruit and retain high-calibre employees and attract human resources that are valuable to the Group.

Participants

Eligible participants include:

Any directors or employees, consultants and/or advisers, the eligible participants also include any business or joint venture partners, contractors, agents or representatives, suppliers, producers or licensors, licensees (including sub-licensee) or distributors, of the Group or any person who, in the sole discretion of the Board, has contributed or may contribute to the Group.

購股權

於二零零八年十一月二十六日,本公司採納現有 購股權計劃(「現有購股權計劃」),該計劃將自採 納日期起計十年期間內有效及生效,而現有購股 權計劃將於二零一八年十一月二十五日屆滿。

於二零一八年十二月三十一日,本集團根據現有 購股權計劃授予之6,980,000股購股權尚未行使。 該等未獲行使之購股權將在現有購股權計劃終止 後確認為有效及可行使。

於二零一八年六月二十九日,一項決議案已於本 公司二零一八年股東週年大會上通過,以採納新 購股權計劃(「新購股權計劃」)。

聯交所上市委員會已批准本公司其後根據新購股 權計劃授出及/或可能授出之購股權獲行使後而 須予發行之股份上市及買賣。

以下為新購股權計劃之主要條款概要。

新購股權計劃

目的

鼓勵或獎賞合資格人士對本集團所作出的貢獻及 /或使本集團能夠聘請及挽留優秀僱員及吸引對 本集團具價值的人力資源。

參與者

合資格參與者包括:

任何董事或僱員、顧問及/或諮詢人士,合資格 參與者亦包括本集團任何業務或合營公司夥伴、 承包商、代理或代表、供應商、生產商或發牌人、 持牌人(包括子持牌人)或分銷商,或董事會全權 酌情認為對本集團已作出或可能作出貢獻的任何 人士。

Exercise price

Determined by the Board and shall not be less than the higher of:

- (a) the closing price of (1) one share as stated in the Stock
 Exchange's daily quotation sheets at the offer date, which must
 be a business day;
- (b) the average closing price of (1) one share as stated in the Stock
 Exchange's daily quotation sheets for the (5) five business days
 immediately preceding the offer date; and
- (c) the nominal value of the share on the offer date, provided that in case of fractional prices, the exercise price per share shall be rounded upwards to the nearest whole cents.

Total number of shares available for issue and the percentage of the issued share capital that it represents as at the date of this interim report

28,720,600 shares, being approximately 10% of the issued shares of the Company.

Maximum entitlement of each participant

Not exceed 1% of the shares in issue in any 12-month period.

Period within which the securities must be taken up under the option

Subject to the discretion by the Board and, in the absence of which, from the date of acceptance to the earlier of the date on which such option lapses and 10 years from the date of offer.

Minimum period for which an option must be held before it can be exercised

Subject to the discretion by the Board.

Amount payable on acceptance

HK\$1.00 payable upon acceptance of the offer.

行使價

由董事會釐定,且不得低於以下之較高者:

- (a) 於授出日期(須為營業日)(1)一股股份在聯 交所每日報價單所列之收市價;
- (b) 緊接授出日期前(5)五個營業日(1)一股股份在 聯交所每日報價單所列之平均收市價;及
- (c) 股份於授出日期之面值,惟就碎股股價而 言,每股行使價應湊整至最接近完整仙位。

可發行股份總數及於本中期報告日期佔已發 行股本之百分比

28,720,600股股份,佔本公司已發行股份約10%。

每名參與者之最高配額

不超過於任何12個月期間已發行股份之1%。

根據購股權認購證券之期限

由董事會酌情釐定,如並無釐定,由接納日期起 至有關購股權失效之日及由授出日期起計滿10年 (以較早發生者為準)。

購股權行使前必須持有之最短期限

由董事會酌情釐定。

接納時應付金額 於接納時應付1.00港元。

Remaining life of the scheme

The scheme will be valid and effective until 28 June 2028, after which no further options will be granted but the provisions of the scheme shall remain in full force and effect in all other respects. Options complying with the provisions of the Listing Rules which are granted during the duration of the scheme and remain unexercised immediately prior to 28 June 2028 shall continue to be exercisable in accordance with their terms of grant, notwithstanding the expiry of the scheme.

Employees and other eligible participants

The following table discloses movements of the Company's share options during the periods ended 31 December 2018:

計劃之餘下年期

計劃將於直至二零二八年六月二十八日有效及生效,此後將不會授出任何購股權,但計劃之條文於所有其他方面將維持十足效力及有效。於計劃 期內授出且於緊接二零二八年六月二十八日前仍 未獲行使但符合上市規則條文之購股權,將可繼 續根據彼等之授出條款予以行使,儘管計劃之期 限已屆滿。

僱員及其他合資格參與人士

於截至二零一八年十二月三十一日止期間內,本 公司購股權變動呈列如下:

					Numl	ber of share option 購股權數目	ns	
Name	Date of grant	Exercise price	Exercisable period	Outstanding at 1.1.2018 於二零一八年 一月一日	Granted during the period	Exercised during the period	Lapsed/ cancelled during the period 期內到期/	Outstanding at 31.12.2018 於二零一八年 十二月三十一日
姓名	授出日期	行使價 <i>HK</i> \$ <i>港元</i>	行使期	尚未行使	期內授出	期內行使	₩/Ч到₩/ 取消	尚未行使
Executive director								
執行董事 Luk Wai Keung	23.5.2018	5.14	23.5.2018- 22.5.2022	-	1,000,000	-	-	1,000,000
陸偉強	二零一八年 五月二十三日		22.3.2022 二零一八年 五月二十三日至 二零二二年 五月二十二日 -					
Consultants 顧問								
(in aggregate)	23.5.2018	5.14	23.5.2018- 22.5.2022	-	2,000,000	-	-	2,000,000
(總計)	二零一八年 五月二十三日		二零一八年 五月二十三日至 二零二二年 五月二十二日					
(in aggregate)	23.5.2018	5.14	23.11.2018- 22.5.2022	-	2,000,000	-	-	2,000,000
(總計)	二零一八年 五月二十三日		二零一八年十一月 二十三日至 二零二二年 五月二十二日					
(in aggregate)	23.5.2018	5.14	23.5.2019- 22.5.2022	-	1,980,000	-	-	1,980,000
(總計)	二零一八年 五月二十三日		二零一九年五月 二十三日至 二零二二年五月 二十二日					
			_	_	6,980,000	_	_	6,980,000

The estimated fair value of the share options granted under the Scheme on 26 November 2008 was approximately HK\$14,939,000, calculated using the Binomial Model (the "Model"). The inputs into the Model were as follows:

於二零零八年十一月二十六日根據計劃所授出購 股權之估算公允值約為14,939,000港元,乃採用二 項式模型(「模型」)計算。模型的參數如下:

> Share options with an exercisable period from 23.5.2018 to 22.5.2022 購股權之行使期由 二零一八年五月二十三日至 二零二二年五月二十二日

Share price at date of grant	於授出日期股價	HK\$4.91港元
Exercise price	行使價	HK\$5.14港元
Expected volatility (per annum)	預期波幅(每年)	65.50%
Expected life of share options	購股權預期年期	4 years年
Expected dividend yield	預期股息率	0%
Risk-free rate	無風險利率	2.14%
Fair value of share option	購股權之公允值	HK\$2.14港元

Fair values of the share options were with reference to the valuation carried out by an independent firm of professional valuers.

Expected volatility was determined by using the historical volatility of the Company's share price. The expected life used in the model has been adjusted, based on management's best estimate, for the effects of non-transferability, exercise restrictions and behavioural considerations.

The risk free interest rate was estimated based on the yield of 5-year exchange fund note issued by the Hong Kong Monetary Authority as of the grant date.

The variables and assumptions used in computing the fair value of the share options are based on the directors' best estimate. The value of an option varies with different variables of certain subjective assumptions.

The Group recognises the total expense of approximately HK\$4,206,000 for the period ended 31 December 2018 (2017: Nil) in relation to share options granted by the Company.

購股權之公允值乃參考由專業獨立估值師之評估。

預期波幅按過去公司股價之歷史波幅釐定。模式 所採用預期年期已就不可轉讓、行使限制及行為 考慮之影響按管理層最佳估計調整。

無風險利率按香港金融管理局之五年期外匯基金 債券率於授出日期估計。

變數及假設用作計算購股權之公允值乃按董事最 佳估計。購股權價值由若干主觀假設之不同變數 而變更。

就本公司授出之購股權,截至二零一八年十二月 三十一日止期間本集團已確認約4,206,000港元之 費用(二零一七年:無)。

RETIREMENT SCHEMES

The Group maintains a mandatory provident fund ("MPF Scheme") for all qualifying employees in Hong Kong. The Group's and employee's contributions to the MPF Scheme are based on 5% of the relevant income of the relevant employee (up to a cap of monthly relevant income of HK\$30,000) and in accordance with the requirements of the Mandatory Provident Fund Schemes Ordinance and related regulations.

Pursuant to the relevant labour rules and regulations in the PRC, the Group participates in defined contribution retirement benefit schemes ("Schemes") organised by the relevant local government authorities in Yuyao, the PRC whereby the Group is required to make contributions to the Schemes at the rate of 26% of the eligible employees' salaries. The local government authorities are responsible for the entire pension obligations payable to retired employees.

The Group has defined benefit obligations arising from one of its subsidiaries, Cubinet (Thailand) Co., Ltd. Details of which are set out in note 36 to the consolidated financial statement.

CONNECTED TRANSACTIONS

During the year, the Company did not have any connected transactions which were subject to requirements of the Listing Rules. Other transactions which exempted from the requirements of the Listing Rule are also disclosed in note 46 to the financial statements as related party transactions.

MANAGEMENT CONTRACTS

No contracts concerning the management and administration of the whole and any substantial part of the business of the Company were entered into or existed during the year.

PURCHASE, SALE OR REDEMPTION OF THE COMPANY'S LISTED SECURITIES

Neither the Company nor any of its subsidiaries has purchased, sold or redeemed any of the Company's shares during the year.

退休計劃

本集團為其全體香港合資格僱員設立強制性公積 金計劃(「強積金計劃」)。本集團及僱員對強積金 計劃之供款乃按照強制性公積金計劃條例及相關 規例的要求,根據相關僱員之相關收入(每月相關 收入上限為30,000港元)的5%計算。

根據中國有關勞工條例及規定,本集團參與了由 中國余姚當地政府機構管理的定額供款退休福利 計劃(「計劃」),據此,本集團須按合資格僱員薪 金的26%向該計劃供款。地方政府負責向退休僱 員全數發放退休金。

本集團已界定其中一間附屬公司Cubinet (Thailand) Co. Ltd之福利責任。有關詳情載於綜合財務報表 附註36。

關連交易

年內,本公司並無訂立任何須遵守上市規則的關 連交易。獲上市規則豁免的其他交易亦於財務報 表附註46披露作關聯人士交易。

管理合約

年內概無訂立或存在任何關於本公司業務全部或 任何重要部分之管理及行政合約。

購買、銷售或贖回本公司已上市證券

年內,本公司或其任何附屬公司概無購買、銷售 或贖回本公司的任何股份。

AUDITOR

RSM Hong Kong, being the auditor of the Company, changed the Chinese name under which it practices from "中瑞岳華(香港)會計師 事務所" to "羅申美會計師事務所" with effect from 22 November 2018 with its English name "RSM Hong Kong" remaining unchanged.

As the Company's last AGM, RSM Hong Kong was reappointed as auditor of the Company. A resolution to re-appoint the retiring auditors, RSM Hong Kong, will be proposed at the forthcoming AGM. There has been no change of the Company's auditors since its incorporation.

On behalf of the Board

核數師

本公司的核數師RSM Hong Kong將執業時所用的中 文名稱由「中瑞岳華(香港)會計師事務所」改為「羅 申美會計師事務所」,由二零一八年十一月二十二 日起生效,而其英文名稱「RSM Hong Kong」則維 持不變。

於本公司之上次股東週年大會上,羅申美會計師 事務所已續聘為本公司之核數師。重新委任退任 核數師羅申美會計師事務所之決議案將於來屆股 東週年大會上提呈。自本公司註冊成立以來,本 公司之核數師並無變動。

代表董事會

Cheng Ting Kong	主席
Chairman	鄭丁港
29 March 2019	二零一九年三月二十九日

CORPORATE GOVERNANCE REPORT 企業管治報告

CODE OF BEST PRACTICE

The Group is committed to ensuring high standards of corporate governance and business practices. The Company's corporate governance practices are based on the principles and the code provisions (the "Code Provisions") as set out in the Corporate Governance Code and Corporate Governance Report (the "CG Code"), amended from time to time, contained in Appendix 14 of the Listing Rules. As far as the CG Code is concerned, during the year and up to the date of this report, the Company complies with all aspect of the Code Provisions except disclosed below:

Under the code provision E.1.2 of the CG Code, the chairman of the Board should attend the AGM and invite the chairmen of audit committee, remuneration committee and nomination committee to attend. However, in the AGM held on 29 June 2018 ("2018 AGM"), our chairman was unable to attend the meeting as he had to attend to other business commitments. He appointed an executive Director to chair the 2018 AGM on his behalf and answer any question from the shareholders concerning the Company's corporate governance. As provided for in the code provision A.6.7 of the CG Code, independent non-executive directors should attend general meetings and develop a balanced understanding of the views of shareholders, Mr. Fung Tze Wa, an independent non-executive Director, was unable to attend the 2018 AGM due to other business commitments.

Under the code provision A.2.1 of the CG Code, the roles of chairman and chief executive should be separate and should not be performed by the same individual. The role of chief executive officer was shared among the members of the Board during the reporting period. There is no time schedule to change this structure, as the Directors consider that this structure provides the Group with consistent leadership in the Company's decision making process and operational efficiency. The Board shall review this arrangement from time to time to ensure appropriate and timely action is taken to meet changing circumstances.

最佳常規守則

本集團致力維持良好的企業管治及業務常規標準。 本公司的企業管治常規依據企業管治守則及企業 管治報告(「企業管治守則」,經不時修訂,載於上 市規則附錄十四)所載的原則及守則條文(「守則條 文」)而作出。就企業管治守則而言,於年內及直 至本報告日期,本公司已全面遵守守則條文,惟 下文所披露者除外:

根據企業管治守則之守則條文第E.1.2條,董事會 主席應出席股東週年大會,並邀請審核委員會、 薪酬委員會及提名委員會主席出席。然而,於二 零一八年六月二十九日舉行的股東週年大會(「二 零一八年股東週年大會」)上,董事會主席因須處 理其他事務而未能出席大會。彼已委任一名執行 董事代表其擔任二零一八年股東週年大會主席, 解答股東有關本公司企業管治的問題。按企業管 治守則之守則條文第A.6.7條規定,獨立非執行董 事應出席股東大會,對股東的意見有公正的了解。 獨立非執行董事馮子華先生因處理其他事務而未 能出席二零一八年股東週年大會。

根據企業管治守則之守則條文第A.2.1條,主席與 行政總裁的角色應有區分,並不應由一人同時兼 任。行政總裁的角色於報告期內由董事會成員分 擔。由於董事認為此架構在本公司決策過程及營 運效率方面為本集團提供一致領導,故並無制定 改變此架構的時間表。董事會須不時檢討此安排, 確保配合情況的轉變及時採取適當的行動。

DIRECTORS' SECURITIES TRANSACTIONS

The Group has adopted a code of conduct regarding directors' securities transactions as set out in Appendix 10 of the Listing Rules. Having made specific enquiry, all Directors have fully complied with the required standard set out in Appendix 10 of the Listing Rules for the year ended 31 December 2018.

THE BOARD

The Board has a balance of skill and experience and a balanced composition of executive and non-executive Directors and is responsible for oversight of the management of the Company's business and affairs. The Board has delegated the day-to-day responsibility to the executive Directors and senior management of the Company.

As at 31 December 2018, the Board comprised of seven members, namely the Chairman and three other executive Directors and three independent non-executive Directors (the biographies of the Directors are set out on page 18 to page 19).

The Board considers that its diversity, including gender diversity, is a vital asset to the business. The Board adopted a Board diversity policy for better transparency and governance. Board appointments are based on merit and candidates are considered against objective criteria, having due regard for the benefits of diversity on the Board, including but not limited to gender, age, cultural and educational background, ethnicity, professional experience, skills, knowledge and length of service.

The Board oversees the Group's strategic development and the overall management of the Group. The Board also monitors the financial performance and internal controls of the Group. The Board members have a broad access to business documents and information about the Group. Three Board committees, namely, the Audit Committee, the Remuneration Committee and the Nomination Committee have been established to oversee particular aspects of the Group's affairs. The Board meets regularly to review the financial and operating performance of the Group and to approve future plans and development.

董事進行證券交易

本集團已採納載於上市規則附錄十有關董事進行 證券交易的操守守則。經作出具體查詢後,全體 董事於截至二零一八年十二月三十一日止年度一 直全面遵守上市規則附錄十所載的規定準則。

董事會

董事會擁有均衡技能及經驗,執行及非執行董事 的組成亦屬平衡,並負責監管本公司業務及事務 的管理。董事會已授權本公司執行董事及高級管 理層履行日常責任。

於二零一八年十二月三十一日,董事會由七名成 員組成,包括主席、三名其他執行董事及三名獨 立非執行董事(董事之履歷載於第18頁至第19頁)。

董事會認為,其多元化(包括性別多元化)對業務 而言屬重要資產。為增加透明度及加強管治,董 事會已採納董事會多元化政策。在充分考慮董事 會多元化(包括但不限於性別、年齡、文化及教育 背景、種族、專業經驗、技能、知識及工作年限) 的好處後,將根據個人才能委任董事會成員,而 候選人將對照客觀標準進行考量。

董事會監管本集團的策略發展及整體管理。董事 會亦監管本集團的財務表現及內部控制。董事會 成員已廣泛查閱本集團的業務文件及資料。三個 董事委員會(即審核委員會、薪酬委員會及提名委 員會)乃為了監察本集團在有關方面的事務而成 立。董事會定期召開會議,審核本集團的財務及 營運表現,以及通過日後的發展策略。

All the Directors have actively participated in the review and monitoring of the Company's business. The Board meets regularly and at least 4 times a year. Between scheduled meetings, the senior management of the Group provides information to the Directors on a regular basis regarding the activities and development in the businesses of the Group. The Directors have full access to information on the Group and independent professional advice in appropriate circumstances, at the Company's expense. With respect to regular meetings of the Board, the Directors will be given written notice of the meeting at least 14 days in advance and an agenda with supporting Board papers no less than 3 days prior to the meeting. For other meetings, the Directors are given as much notice as is reasonable and practicable in the circumstances. If a Director has a conflict of interest in a matter to be considered by the Board which the Board has determined to be material, the matter will be dealt with by a physical Board meeting. All minutes of Board and Board committee meetings are kept by the company secretary to record in sufficient details the matters considered and decisions reached by the Board or Board committee, including any concerns raised or dissenting views expressed by any Director. These minutes are available for inspection at any reasonable time on reasonable notice by any Director.

During the year ended 31 December 2018, a total number of five (5) Board meetings, three (3) Audit Committee meetings, two (2) Remuneration Committee meetings and one (1) Nomination Committee meetings were held. Minutes of these meetings are kept by the company secretary of the Company and are open for inspection by the Directors.

The Directors are able, upon reasonable request, to seek independent professional advice in appropriate circumstances, at the Company's expenses. The Board shall resolve to provide separate appropriate independent professional advice to the Directors to assist the relevant Directors to discharge their duties.

The Company has received annual confirmations of independence from all existing independent non-executive Directors and considers them independent.

The Directors except for the independent non-executive Directors, have no fixed terms of appointment but are subject to re- election at the AGM of the Company in accordance with the Company's article of association.

各董事均積極參與檢討及監察本公司業務。董事 會定期召開會議,且每年召開至少4次。於定期會 議之間,本集團的高級管理層會就本集團業務的 活動及發展定期向董事提供資料。董事可隨時獲 取本集團的資料及可在適當的情況下尋求獨立專 業意見,費用由本公司支付。就召開定期董事會 會議而言,董事將至少提前14天獲得書面會議通 知及在會議前不少於3天獲得董事會議程及所需文 件。就其他會議而言,在合理及切實的情況下, 董事會盡量獲予最早的通知。若董事在董事會上 所考慮的事項中存有董事會認為重大的利益衝突, 有關事項應以舉行董事會會議(而非書面決議)方 式處理。公司秘書應備存董事會及董事委員會的 會議紀錄,該等會議紀錄應對董事會或董事委員 會所考慮事項及達致的決定作足夠詳細的記錄, 其中應該包括董事提出的任何疑慮或表達的反對 意見。若有任何董事發出合理通知,應提供有關 會議紀錄供其在任何合理的時段杳閱。

於截至二零一八年十二月三十一日止年度已舉行 五(5)次董事會會議、三(3)次審核委員會會議、兩(2) 次薪酬委員會會議及一(1)次提名委員會會議。該 等會議的會議紀錄由本公司的公司秘書保存,並 可公開供董事查閱。

董事可於合理要求時在合適情況下尋求獨立專業 意見,費用由本公司承擔。董事會須決議分別向 董事提供合適的獨立專業意見,以協助有關董事 履行其職責。

本公司已接獲各現有獨立非執行董事就其獨立性 作出的年度確認,並認為彼等均為獨立人士。

董事(獨立非執行董事除外)並無固定委任年期, 惟須按本公司之組織章程細則於本公司股東週年 大會膺選連任。

DIRECTORS' TRAINING

Pursuant to Code Provision A.6.5, all directors should participate in continuous professional development to develop and refresh their knowledge and skills. This is to ensure that their contribution to the Board remains informed and relevant. Up to the date of this report, all Directors have participated in appropriate continuous professional development activities by attending training course or reading materials on the topics related to corporate governance and regulations or the Company's business or their duties and responsibilities.

The individual training record of each Director received for the year ended 31 December 2018 is summarised below:

董事培訓

根據守則條文第A.6.5條,所有董事應參與持續專 業發展,發展並更新其知識及技能,以確保其繼 續在具備全面資訊及切合所需之情況下對董事會 作出貢獻。直至本報告日期止,所有董事均透過 出席有關主題為企業管治及相關規例的培訓課程 或閱讀本公司業務或彼等職能及職責相關資料的 方式而參與合適的持續專業發展活動。

於截至二零一八年十二月三十一日止年度內各董 事所接受培訓之個別記錄概述如下:

	Attending seminar(s)/
	programme(s)/reading
	relevant materials in
	relation to the business
Name of Directors	or directors' duties
	出席與業務或董事職責相關之
董事姓名	講座/課程/閲讀相關資料

Mr. Cheng Ting Kong	鄭丁港先生	Yes 是
Ms. Yeung So Mui	楊素梅女士	Yes 是
Mr. Luk Wai Keung	陸偉強先生	Yes 是
Mr. Leung Kwok Yin	梁國賢先生	Yes 是
Mr. Fung Tze Wa	馮子華先生	Yes 是
Mr. Ting Wong Kacee	丁煌先生	Yes 是
Mr. Tse Ting Kwan	謝庭均先生	Yes 是

DIRECTORS' RESPONSIBILITY FOR THE FINANCIAL STATEMENTS

The Directors are responsible for the preparation of the financial statements of the Group for the relevant accounting periods under applicable statutory and regulatory requirements which give a true and fair view of the state of affairs, the results of operations and cash flows of the Group. In preparing the financial statements for the year ended 31 December 2018, suitable accounting policies have been adopted and applied consistently. The financial statements for the reporting year have been prepared on a going concern basis.

董事對財務報表的責任

董事負責根據適用的法定及監管要求編製本集團 於有關會計期間的財務報表,真實公平地呈報本 集團的事務狀況、營運業績及現金流量。於編製 截至二零一八年十二月三十一日止年度的財務報 表時,已一致地採納及應用合適的會計政策。報 告年度的財務報表乃按持續經營基準編製。

The individual attendance records of each Director, on a named basis, at the meetings of the Board, Audit Committee, Remuneration Committee and Nomination Committee during the year ended 31 December 2018 are set out below: 於截至二零一八年十二月三十一日止年度,各董 事個別出席董事會、審核委員會、薪酬委員會及 提名委員會的會議紀錄具名載列如下:

Attendance/Number of meetings entitled to attend 出席率/有權出席會議的次數

Name of Director 董事姓名		Board 董事會	Audit Committee 審核委員會	Remuneration Committee 薪酬委員會	Nomination Committee 提名委員會	Annual General Meeting ¹ 股東週年大會 ¹	Extraordinary General Meeting ² 股東特別大會 ²
Number of Meetings	會議次數	5	3	1	2	1	1
Executive Directors	執行董事						
Mr. Cheng Ting Kong	鄭丁港先生	5/5	-	_	_	0/1	0/1
Ms. Yeung So Mui	楊素梅女士	5/5	-	_	_	0/1	0/1
Mr. Luk Wai Keung	陸偉強先生	5/5	_	_	_	1/1	1/1
Mr. Leung Kwok Yin	梁國賢先生	0/5	-	-	-	0/1	0/1
Independent Non-executive Directors	獨立非執行董事						
Mr. Fung Tze Wa	馮子華先生	5/5	3/3	1/1	2/2	0/1	1/1
Mr. Ting Wong Kacee	丁煌先生	4/5	3/3	1/1	2/2	1/1	0/1
Mr. Tse Ting Kwan	謝庭均先生	5/5	3/3	1/1	2/2	1/1	1/1

Notes:

1. 2018 Annual General Meeting held on 29 June 2018.

2. Extraordinary General Meeting held on 18 July 2018.

REMUNERATION COMMITTEE

The Remuneration Committee is responsible for ensuring that the Company has formal and transparent procedures for developing and overseeing its policies on the remuneration of the Directors and senior management. The committee's authorities and duties are set out in written terms of reference. The Remuneration Committee comprises the following three members, all independent non-executive Directors:

(i)	Mr. Ting Wong Kacee, Chairman of Remuneration Committee
-----	---

(ii) Mr. Fung Tze Wa

(iii) Mr. Tse Ting Kwan

附註:

 二零一八年股東週年大會於二零一八年六月二十九 日舉行。

2. 股東特別大會於二零一八年七月十八日舉行。

薪酬委員會

薪酬委員會負責確保本公司有正式及透明的程序 發展及監察其董事及高級管理層的薪酬政策。委 員會的權力及職責有書面訂明。薪酬委員會由以 下三名成員(全體獨立非執行董事)組成:

- (i) 丁煌先生,薪酬委員會主席
- (ii) 馮子華先生
- (iii) 謝庭均先生

The terms of reference of the Remuneration Committee are in compliance with the Code on Corporate Governance Practices as set out in Appendix 14 of the Listing Rules. Given below are main duties of the Remuneration Committee:

- to make recommendations on the Company's policies and structure for all the remuneration of Directors;
- to propose the specific remuneration packages of the executive Directors, and to make recommendations on the remuneration of the non-executive Directors for the Board's approval;
- to review and propose performance-based remuneration for executive Directors by reference to corporate goals and objectives resolved by the Board from time to time; and
- (iv) to administer and make determinations with regard to the Company's share option scheme.

AUDIT COMMITTEE

The Company has established an Audit Committee with written terms of reference in compliance with the Code on Corporate Governance Practices as set out in Appendix 14 of the Listing Rules. The Audit Committee comprises the following three members, all independent non-executive Directors:

- (i) Mr. Fung Tze Wa, Chairman of Audit Committee
- (ii) Mr. Ting Wong Kacee
- (iii) Mr. Tse Ting Kwan

Given below are the main duties of the Audit Committee:

- to make recommendations with respect to the appointment, reappointment and removal of the Company's external auditor, and to evaluate their independence, objectivity and effectiveness of the audit process;
- to review and monitor the interim and annual financial statements, reports and accounts of the Company, and to review significant and judgemental financial reporting issues contained therein;

薪酬委員會的職權範圍乃遵照上市規則附錄十四 所載企業管治常規守則。以下為薪酬委員會的主 要職責:

- 就本公司所有董事薪酬的政策及架構提出 建議;
- (ii) 就執行董事的特定薪酬待遇提出建議,及 就非執行董事的薪酬提出建議,以供董事 會批准;
 - 根據董事會不時決定的企業方針及目標就 執行董事的按表現釐定薪酬作出檢討及建 議;及
- (iv) 執行及釐定本公司的購股權計劃。

審核委員會

(i)

(iii)

本公司已成立審核委員會並遵照上市規則附錄 十四所載企業管治常規守則訂明書面職權範圍。 審核委員會由以下三名成員(全體獨立非執行董事) 組成:

- (i) 馮子華先生,審核委員會主席
- (ii) 丁煌先生
- (iii) 謝庭均先生

以下為審核委員會的主要職責:

- (i) 就本公司外聘核數師的委任、重聘及免職 提出建議,以及評核其獨立性、客觀性及 審核程序的有效性;
- (ii) 審閱及監察本公司中期及年度財務報表、 報告及賬目,以及審閱當中的重大及決定 性財務報告事宜;

- (iii) to review the Company's financial controls, internal controls and (iii) risk management systems; and
- (iv) to discuss with the management the system of internal controls, and to ensure that the management has discharged its duties and responsibilities in implementing an effective internal control system.

AUDITOR'S REMUNERATION

During the year ended 31 December 2017, the fees paid/payable to auditor of the Company, RSM Hong Kong, for the provision of audit services and non-audit services as follows:

- 檢討本公司的財務監控、內部監控及風險 管理系統;及
- (iv) 與管理層就內部監控系統進行討論,並確 保管理層於執行有效的內部監控系統時其 職責及責任已獲履行。

核數師酬金

於截至二零一七年十二月三十一日止年度,就提 供審計服務及非審計服務已付/應付本公司核數 師羅申美會計師事務所之費用如下:

Nature of services 服務性質		2018 二零一八年 HK\$ 港元	2017 二零一七年 HK\$ 港元
Audit Others	審計 其他	810,000 265,000	730,000 57,500
		1,075,000	787,500

NOMINATION COMMITTEE

The Company has established a Nomination Committee with written terms of reference in compliance with the Code on Corporate Governance Practices as set out in Appendix 14 of the Listing Rules. The Nomination Committee comprises the following three members, all independent non-executive Directors:

- (i) Mr. Tse Ting Kwan, Chairman of Nomination Committee
- (ii) Mr. Fung Tze Wa
- (iii) Mr. Ting Wong Kacee

Given below are main duties of the Nomination Committee:

 to review the structure, size and composition (by taking into account the criteria as set out in the Board diversity policy adopted by the Company from time to time) of the Board at least annually and make recommendations any proposed changes to the Board to complement the Company's corporate strategy;

提名委員會

本公司已成立提名委員會並遵照上市規則附錄 十四所載企業管治常規守則訂明書面職權範圍。 提名委員會由以下三名成員(全體獨立非執行董事) 組成:

- (i) 謝庭均先生,提名委員會主席
- (ii) 馮子華先生
- (iii) 丁煌先生

以下為提名委員會的主要職責:

(i) 每年至少檢討一次董事會的架構、人數及 組成(經計及本公司不時採納的董事會多元 化政策所載的標準),並就任何建議變動向 董事會提出意見以配合本公司的企業策略;

- to review the Board diversity policy regularly (including any measurable objectives that the Board has set for implementing the Board diversity policy and the progress on achieving those objectives); and make disclosure of its review results in the corporate governance report of the Company annually;
- to identify individuals suitably qualified to become Board members and select or make recommendations to the Board on the selection of, individuals nominated for directorships;
- (iv) to assess the independence of independent non-executive Directors; and
- (v) to make recommendations to the Board on relevant matters relating to the appointment or re-appointment of Directors and succession planning for Directors in particular the chairman and the president (chief executive officer).

RISK MANAGEMENT AND INTERNAL CONTROL

The Board has the responsibility to maintain an effective risk management and internal control system in order to protect the Group's assets and shareholder's interests. The risk management and internal control systems of the Group are implemented to minimize risks to which the Group is exposed. The systems can only provide reasonable but not absolute assurance against misstatements or losses.

The internal control system includes a well established corporate structure and organisation with clearly defined lines of responsibility and authority. Each department is responsible for its daily operations, and is also required to implement and monitor the strategies and polices adopted by the Board and effective employment of the resources of the Company, in order to avoid misappropriation of resources and damages made to the Company's assets, and prevent against errors and fraud.

The risk management framework includes identify significant risk in the Group's operation environment and evaluate the impact of those risks on the Group's business, develop necessary measure to manage those risks and monitor and review the effectiveness of such measures.

- (ii) 定期檢討董事會多元化政策(包括董事會就 實施董事會多元化政策而制定的任何可量 化的目標以及該等目標的實現情況);以及 每年在本公司企業管治報告中披露其檢討 結果;
- (iii) 識別有資格成為董事會成員的人士,並於 挑選獲提名出任董事的人士時進行挑選及 向董事會提出意見;
- (iv) 評核獨立非執行董事的獨立性;及
- (v) 就有關董事的委任或重新委任以及董事, 尤其是主席及總裁(行政總裁)的繼任計劃 的相關事宜向董事會提出意見。

風險管理及內部監控

董事會有責任維持有效的風險管理及內部監控系統,以保障本集團的資產及股東的利益。實施本 集團之風險管理及內部監控系統旨在將本集團面 臨的風險減至最低。該系統僅可提供合理之保證, 而非絕對保證不會出現錯誤陳述或損失。

內部監控系統包括有清晰責任及權力的良好企業 架構及組織。各部門負責其日常營運,並須執行 及監察董事會採納的策略及政策以及有效運用本 公司資源,以避免造成資源錯配及損害本公司資 產,以及避免錯誤及欺詐。

風險管理框架包括識別本集團營運環境中的重大 風險以及評估該等風險對本集團業務的影響,制 訂必要措施以管理該等風險及監控以及檢討該等 措施的有效性。

Process used to identify, evaluate and manage significant risks

The Board and management, with the assistance of the external consultants, are responsible for designing, implementing and monitoring of the risk management and internal control systems.

The processes used to identify, evaluate and manage significant risks by the Group are summarized as follows:

Risk identification

• Identifies the risk through discussion with the management and directors of subsidiaries of the Company. Risk identification and management questionnaire are used to document the risks identified by the management and directors of subsidiaries of the Company.

Risk Response

- Categories the risks into low risk, medium and high risk;
- Determines the strategy to handle the risk; and
- Develops the risk register and internal control audit plan and determines the frequency of review and control testing on key controls.

Risk Monitoring and Reporting

- On-going communication of monitoring results to the Board which enables it to assess control the Group and the effectiveness of risk management during the Year;
- risk questionnaires completed by the management, risk register and internal control audit plan; and
- fact finding report with recommendations on the review and testing of internal control on certain operating cycles and areas.

用以識別、評估及管理重大風險的程序

在外部顧問的協助下,董事會及管理層負責設計、 執行及監管風險管理及內部監控系統。

本集團用以識別、評估及管理重大風險的程序概 述如下:

風險識別

 透過與本公司附屬公司的管理層及董事進 行討論以識別風險。我們利用風險識別及 管理問卷記錄本公司附屬公司的管理層及 董事所識別的風險。

風險應對措施

- 將風險分類為低風險、中等及高風險;
- 釐定處理風險的策略;及
- 設立風險登記冊及內部監控審核計劃,並
 釐定主要監控的審閱及監控測試的頻率。

風險監管及報告

- 與董事會就監管結果進行持續溝通,使其 得以評估本集團於本年度的監控及風險管 理的有效性;
- 管理層所完成的風險問卷、風險登記冊及
 內部監控審核計劃;及
- 實況調查報告,並隨附就若干營運週期及
 範圍的審閱及內部監控測試提出的建議。

Internal Audit Function

The Group's internal audit function is performed by the management of the Company, including analyzing and appraising the adequacy and effectiveness of the Group's risk management and internal control systems. For the enhancement of the quality of the internal audit, the Company has engaged an external consultant to execute a certain scope of internal audit function to:

- facilitate the management's process to perform the risk assessment and evaluation; and
- conduct various agreed upon reviews on certain selected operating cycles and areas in accordance with the Company's internal control audit plan.

During the year, the Board conducted an annual review on the effectiveness of the Company's risk management and internal control systems. The Board concluded that the risk management and internal control systems of the Company were adequate and effective during the year.

INSIDER INFORMATION

With respect to procedures and internal controls for handling and dissemination of inside information, the Company is fully aware of its obligations under the new Part XIVA of the Securities and Futures Ordinance, Chapter 571 and the Listing Rules. The Board has adopted a policy which contains the guideline to the Directors and officers of the Company to ensure that the inside information of the Company is to be disseminated to public in an equal and timely manner in accordance with the applicable laws and regulations.

COMPANY SECRETARY'S TRAINING

During the year ended 31 December 2018, Mr. Ip has received no less than 15 hours of relevant professional training to refresh his skills and knowledge.

內部審核職能

本集團的內部審核職能由本公司的管理層負責履 行,當中包括分析及評核本集團的風險管理及內 部監控系統的充足性及有效性。為提高內部審核 的質素,本公司已委聘外部顧問執行內部審核職 能的若干範圍以:

- 促進管理層進行風險評估及評核的流程;
 及
- 根據本公司的內部監控審核計劃對若干選 定的營運週期及範圍進行各項議定審閱。

年內,董事會對本公司的風險管理及內部監控系 統的有效性進行年度審閱。董事會認為,本公司 於年內的風險管理及內部監控系統屬充足且有效。

內幕消息

於處理及發佈內幕消息的程序及內部監控方面, 本公司完全知悉其於證券及期貨條例(第571章)新 第XIVA部以及上市規則項下的責任。董事會已採 納載有董事及本公司高級職員指引的政策,以確 保本公司的內幕消息根據適用法例及法規公平及 適時地向公眾發佈。

公司秘書培訓

截至二零一八年十二月三十一日止年度, 葉先生 已接受不少於15小時相關專業培訓以更新其技能 及知識。

SHAREHOLDERS' RIGHTS AND COMMUNICATION WITH SHAREHOLDERS AND INVESTOR RELATIONS

Details of the Last General Meetings

The Company's AGM is a valuable forum for the Board to communicate directly with the Shareholders. Under Revised Code Provision A.6.7, independent non-executive directors should attend general meetings and develop a balanced understanding of the views of the shareholders.

Due to other business engagement, Mr. Fung Tze Wa could not attend the AGM of the Company held on 29 June 2018. However, at the respective general meeting of the Company, there was an executive Director present to enable the Board to develop a balanced understanding of views of the shareholders of the Company.

Convening a Special General Meeting by Shareholders

Pursuant to the Article 58 of the Articles of Association of the Company, a special general meeting may be convened by the Board upon requisition by any shareholder holding not less than one tenth of the paid up capital of the Company carrying the right of voting at general meetings of the Company. The shareholder shall make a written requisition to the Board or the Company Secretary of the Company, specifying the transaction of any business in such requisition.

The Board shall arrange to hold such general meeting within two (2) months after the receipt of such written requisition. Pursuant to the Article 59 of the Articles of Association of the Company, the Company shall serve requisite notice of the general meeting, including the time, place of meeting and particulars of resolutions to be considered at the meeting and the general nature of the business.

If within twenty one (21) days of the receipt of such written requisition, the Board fails to proceed to convene such special general meeting, the requisitionist(s) may do so in the same manner, and; all the reasonable expenses incurred by the requisitionist(s) as a result of the failure of the Board shall be reimbursed to the requisitionist(s) by the Company.

股東權利以及與股東溝通及投資者關係

最近召開之股東大會詳情

本公司股東週年大會乃董事會直接與股東聯繫之 寶貴機會。根據經修訂守則條文第A.6.7條,獨立 非執行董事應出席股東大會及均衡了解股東意見。

由於其他公務,馮子華先生未能出席本公司於二 零一八年六月二十九日舉行之股東週年大會。然 而,於本公司之各次股東大會上,一位執行董事 已出席以讓董事會對本公司股東之意見有公正的 了解。

由股東召開股東特別大會

根據本公司的組織章程細則第58條,董事會可於 持有賦有於本公司股東大會上投票權之本公司繳 足股本不少於十分之一的股東要求時召開股東特 別大會。有關股東須向本公司董事會或公司秘書 發出書面要求,以處理有關要求中指明的任何事 項。

董事會須安排於該書面要求後兩(2)個月內舉行該 大會。根據本公司的組織章程細則第59條,本公 司應發出股東大會通知,當中包括大會的時間、 地點及擬考慮的決議案的詳情以及該事項的一般 性質。

倘於收到該書面要求二十一(21)日內董事會未有召 開該股東特別大會,該申請人可自行召開大會, 本公司應向有關申請人償付因董事會未有召開大 會而需支付之一切合理費用。

Putting Forward Proposals at General Meetings

A shareholder shall make a written requisition to the Board or the Company Secretary of the Company at the head office address of the Company, specifying the shareholding information of the shareholder, his/her contact details and the proposal he/she intends to put forward at general meeting regarding any specified transaction/business and its supporting documents.

Putting Forward Enquiries to the Board

Shareholders may at any time send their enquiries and concerns to the Board in writing to the Company's head office in Hong Kong at Room 2408, 24/F., China Merchants Tower, Shun Tak Centre, 168-200 Connaught Road Central, Sheung Wan, Hong Kong.

The Company ensures that fair and transparent disclosure is made for its business and financial performance through a variety of formal communication channels. Information regarding the Company will be published in its website: www.776.hk. Interim and annual reports, circulars and notices of the Group will be despatched to Shareholders in due course. The website of the Company provides information such as e-mail address, correspondence address, telephone numbers etc. for inquiries, and provides information on business activities of the Company.

The Company's AGM of Shareholders is a good opportunity for communication between the Board and the Shareholders. Notice of AGM and related documents will be sent to Shareholders pursuant to the requirements of the Listing Rules, and will be published on the website of the Stock Exchange.

The Company will also meet with the investment community and respond to their inquiries about the status of the Company from time to time, so as to strengthen the contacts and communication between the Company and its investors.

於股東大會提呈動議

股東須向本公司董事會或公司秘書發出書面要求, 該要求可寄發至本公司之總辦事處,指明股東的 股權資料、其聯絡詳情及擬於股東大會提呈之動 議與任何特定交易/事宜有關以及其證明文件。

向董事會提出詢問

股東可於任何時間將向董事會提出的書面詢問及 關注寄發至本公司的香港總辦事處香港上環干諾 道中168--200號信德中心招商局大廈24樓2408室。

本公司確保其業務及財務表現透過不同的正式溝 通途徑公平及透明地披露。有關本公司的資料將 於其網站www.776.hk公佈。本集團的中期及年度 報告、通函及通告將適時向股東寄發。本公司網 站提供如電郵地址、通信地址及電話號碼等資料 以供查詢,並提供本公司的業務資訊。

本公司股東週年大會乃董事會及股東交流的良機。 股東週年大會通告及相關文件將根據上市規則的 要求向股東發送,並將於聯交所網站公佈。

本公司亦與投資界會面,並不時回應其對本公司 狀況的查詢,以加強本公司與其投資者之間的聯 繫及溝通。

1. Our Report

1.1. Overview

This report provides information on the corporate social responsibility performance of Imperium Group Global Holdings Limited (the "Company", together with its subsidiaries, the "Group") in terms of environment, society and governance during the year from 1 January 2018 to 31 December 2018. This report is in compliance with the "comply or explain" provisions of the Environmental, Social and Governance Reporting Guide and contains all disclosures as recommended in the Guide.

1.2. Scope of Reporting

The Group is principally engaged in household furnishings business. It also operates property investment and various loan products and services, as well as the mobile game business invested in the third quarter of 2017. This environmental, social and governance report mainly covers our core business, i.e. the household furnishings business of our subsidiary JF Household Furnishings Limited. Unless otherwise indicated, all key performance indicators herein only cover the data of our household furnishings factory.

1.3. Feedback Mechanism

The opinions of customers, business partners, the public, the media or non-governmental organisations can help us determine our future sustainability strategy. If you have any comments or suggestions on this report or our corporate social responsibility reporting, you are welcome to contact us via email.

2. Our Business

Imperium Group Global Holdings Limited has been engaged in manufacturing and selling household furnishings using stainless steel as the main raw material since 1999. We are committed to becoming one of the largest household furnishings manufacturers in China. In order to diversify risks, the Group has also invested in loan business, property investment and mobile game business to generate long-term recurrent returns for the Group.

1. 我們的報告

1.1. 概覽

本報告提供有關帝國集團環球控股有限公 司(下稱「公司」,及其附屬公司(統稱「集團」 或「我們」))2018年1月1日至2018年12月31 日年內在環境、社會及管治的企業社會責 任表現的情況。本報告已遵守《環境、社會 及管治報告指引》載列的所有「不遵守就解 釋」條文,並根據指引中的所有建議披露作 匯報。

1.2. 報告範圍

本集團之主要從事自家居產品業務,亦經 營物業投資和各類貸款產品和服務,以及 在二零一七第三季所投入的手機遊戲業務。 而本環境、社會及管治報主要涵蓋我們的 核心業務,即位於浙江省寧波市的附屬公 司「捷豐家居用品有限公司」的家居用品業 務的營運。除非有另外標示,本報告所有 的關鍵績效指標則只包括家居用品業務廠 房的數據。

1.3. 意見反饋機制

客戶、業務夥伴、公眾、媒體或民間團體的 意見有助我們確定我們未來的可持續發展 策略,如您對本報告又或者對我們的企業 社會責任報告工作有任何意見和建議。歡 迎透過電子郵件與我們聯繫。

2. 我們的業務

帝國集團環球控股有限公司自1999年開始 已從事製造和銷售使用不銹鋼為主要原料 的家居用品:並致力成為中國最大的家居 用品生產商之一。另外,為分散風險,集團 亦有投資於借貸、物業投資及手機遊戲等 領域,為集團提供長遠的經常性收益。

At present, the Group's core business is the household furnishings business. Our main production factory, located in Ningbo, Zhejiang, China, produces over 100 types of household furnishings, which can be divided into five main categories, including rubbish bins, cabinet handles, kitchen products and bathroom products. The Group has strong and well-established capabilities in the production, design and development of stainless steel household furnishings, and hopes to become an internationally leading player in product design, quality management and effective cost control.

In terms of loan business, we provide diversified financial products including personal loans, housing mortgages, stock mortgages, stock-pledged loans and corporate financing to meet the financial needs of different customers. Our professional team has rich industry experience and can fully understand the needs of customers and provide customers with tailor-made loan programs.

In terms of property investment business, the Company has rental properties in both Hong Kong and the PRC, and has renovated the properties in the PRC into a hotel in hope of generating greater operating income for the Company.

In terms of mobile game business, the Company strives to expand the business as mobile game market is a fast-growing market in recent years. Our recently established subsidiary for the development of mobile game business has started operations in Hong Kong and Taiwan.

3. Engagement of Stakeholders

The Group understands that maintaining effective and good communication with all stakeholders and listening to their opinions will help boost the long-term value of the Group and protect the interests of stakeholders. As such, we endeavours to get a deep understanding of the concerns of different stakeholders, and build a relationship of mutual trust and mutual benefit with stakeholders to promote sustainable development. 目前集團的核心業務為家居產品業務,我 們的主要生產廠房位於中國浙江省寧波市, 生產超過100款家居用品。家居用品可分為 五大類,包括垃圾桶、櫃把手、廚房用品和 浴室用品等本集團已經建立強大完善的不 銹鋼家居生產能力和產品設計及開發能力, 並希望在產品設計、質量管理及有效成本 控制方面達至國際領先的水平。

借貸業務方面,我們提供多元化財務產品 包括:私人貸款、樓宇按揭、股票按揭、股 權抵押及企業融資等,以切合不同顧客之 財務需求。我們的專業團隊擁有豐富經驗, 能夠充分了解客戶需要,全方位為客戶提 供度身訂做的貸款計劃。

物業投資業務方面,本公司於本港及國內 均有物業出租,國內物業重新裝修為酒店, 希望為本公司帶來更大營業收入。

手機遊戲業務方面,本公司致力擴闊業務, 手機遊戲為近年快速增長的市場,為發展 手機遊戲業務而在最近成立的附屬公司已 在香港及台灣開始營運。

3. 持份者參與

集團明白與各持份者保持有效及良好的溝 通,並績極聆聽她們的意見有助提升集團 的長遠價值,以保障持分者的利益因此, 我們深入瞭解不同持份者關注的事項;與 權益人建立互信互惠的關係,從而推動可 持續發展。

Stakeholders can learn about our product information, production procedures and equipment as well as the Company's organisational structure and other relevant information via the Group's website. In addition, we prepare annual reports and interim reports every year to enable investors and shareholders to have a full understanding of the Group's financial situation. We also hold meetings with suppliers and investors according to different situations and collect their opinions through different channels. The table below sets out the communication channels we use and the main issues of concern to stakeholders. 持份者可透過集團網站了解產品資訊、其 生產程序和生產設備,以及本公司的架構 等資訊等。此外,我們每年均會編製財政 年度報告及中期報告,務求使投資者和 份者對集團的財政況有充份瞭解。我們亦 會因應不同情況與供應商及投資者召開相 關會議,並透過不同的渠道收集他們的意 見。下表羅列我們所使用的溝通渠道,以 及持分者的主要關注議題。

Stakeholders 持份者	Focus area of ESG 關注的ESG範疇	Opinion collection channel 意見收集渠道
Employees 員工	Employment, labour standards, training and development 僱傭、勞工準則及發展及培訓	Meetings 會議
Suppliers	Supply chain management, product responsibility and resource use	Email
供應商	供應鏈管理、產品責任及資源使用	電郵
Management Committee	Health and safety, labour standards, training and development	Meetings
管理委員會	健康與安全、勞工準則及發展及培訓	會議
Investors 投資者	Product responsibility, resource use, health and safety 產品責任、資源使用及健康與安全	Email 電郵
Customers 顧客	Product responsibility, resource use, health and safety 產品責任、資源使用及健康與安全	Email 電郵
Independent executive directors	Product responsibility, health and safety, and anti-corruption	Email
獨立執行董事	產品責任、健康與安全及反貪污	電郵
Government 政府	Health and safety, labour standards, and anti-corruption 健康與安全、勞工準則及反貪污	Email 電郵
Administration for Industry and commerce	Health and safety, labour standards, and anti-corruption	Meetings
工商	健康與安全、勞工準則及反貪污	會議
Academia	Health and safety, training and development, and resource use	Meetings
學術機構	健康與安全、發展及培訓及資源使用	會議
Media	Health and safety, training and development, and labour standards	Questionnaires
傳媒	健康與安全、發展及培訓及勞工準則	問卷
Charity organisations	Health and safety, training and development, and labour standards	Questionnaires
慈善組織	健康與安全、發展及培訓及勞工準則	問卷
Environmental organisations	Emissions, resource use, environmental and natural resources	Questionnaires
環境組織	排放物、資源使用及環境及天然資源	問卷

2018年報 49

This report also outlines the Group's commitments to employees, customers, supply chain, anti-corruption, the environment and communities. Each section sets forth the performance and management policies of the Group's main business during the reporting period to demonstrate and highlight the Group's efforts in creating long-term value for stakeholders.

4. Environmental, Social and Governance Performance

4.1. Environmental Prosperity

Management guidelines and policies

As global environmental problems are getting more and more severe, coping with the global environmental changes requires the cooperation of all countries and enterprises in the world. As a responsible enterprise, we are committed to practicing environmental protection and promoting sustainable development. As such, we have formulated a series of management policies and measures and set up a task force to reduce direct emissions, effectively utilise resources and enhance our ability to cope with climate change. By doing so, we aim to avoid and minimise the risks and impacts of the Company's operations and projects on the environment, in an effort to create a sustainable future for our next generation.

The Group strictly complies with all applicable environmental laws and regulations. During the reporting period, there was no case of prosecution against the Group for violation of environmental laws.

4.1.1. Pollution Control

Countermeasures to climate change

The Group understands that monitoring the consumption of resources is very important for formulating effective management measures and enhancing our overall environmental performance. Every year, we identify carbon emission sources, calculate and access carbon emissions, and review the assessment results and set carbon reduction targets for the coming year. On this basis, we develop relevant resource management targets. In addition, the Group actively follows the requirements of the HKEx for disclosure of greenhouse gas emissions to calculate the total amount of greenhouse gas emissions as comprehensively as possible.

本報告亦概述了集團對員工、客戶、供應 鏈、反貪污、環境及社區之承諾。每個分節 均載有集團主要業務在報期內的表現及管 理方針,以展示及突顯集團為利益相關人 士創造長遠價值所作出之努力。

4. 環境、社會及管治表現

4.1. 環境共榮

管理方針及政策

全球環境問題日益嚴峻,應對全球環境變 遷有賴世界各國及企對業通力合作。而作 為負責任的企業,我們承諾實踐環保和推 動可持續發展。有鑑於此,我們制訂了多 項的管理政策及措施並成立專責小組,以 減少直接排放、有效利用資源及加強應對 氣候變化的能力;以最大程度地避免、減 少公司運營及項目對環境造成的風險和影 響,致力為我們的下一代創造一個可持續 發展的未來。

集團嚴格遵守所有適用的環保法例和法規, 報告期內未有因為違反與環保相關法例而 被檢控的個案。

4.1.1. 污染控制

應對氣候變化

集團明白監察資源消耗的情況,對制訂有 效的管理措施及提升我們的整體環境表現 非常重要。故此,我們每年均會識別碳排 放源、進行碳排放的計算及評估,並按照 評估結果進行檢討及訂下未來一年的減碳 目標;從而制定相關的資源管理目標。同 時,集團積極響應聯交所披露溫室氣體排 放的要求,盡可能全面統計溫室氣體的產 生總額。

The Group is keenly aware that long-distance transportation during business trips will increase energy consumption and carbon emissions. As such, the Group reduces business trips or avoids meetings requiring long-distance travel as practical as possible to reduce carbon emissions from long-distance travel. In addition, we give preference to the products and services of local suppliers in order to reduce the greenhouse gas emissions during transportation of goods.

In order to reduce the impact of exhaust emissions on the surrounding environment while ensuring the normal operation of production, we have established the Measures for the Management of Exhaust Emissions to reduce the pollution of the surrounding environment caused by exhaust emissions during production. We arrange for the person in charge of safety management to supervise the exhaust gas treatment within the factory area and have the production department take responsibility for the control exhaust gas generation in each post as well as the inspection, maintenance and management of exhaust gas emission and absorption facilities. In addition, we carry out relevant exhaust gas tests on a regular basis to ensure that our exhaust emissions do not exceed the limits as stipulated under relevant laws and regulations, such as the Integrated Emission Standards for Air Pollutants (GB 16297–1996).

During the reporting period, the Group's total greenhouse gas emissions were 1,103.68 tonnes of carbon dioxide equivalent.



Greenhouse gas emissions: 1,103.68 tonnes of carbon dioxide equivalent

Greenhouse gas emission density: 2.43 tonnes of carbon dioxide equivalent per employee 集團瞭解商業差旅當中的長途運輸會增加 能源消耗,以至碳排放的上升,對此集團 盡量減少出差或避免需要經過長途旅行的 會議,以降低長途旅程而導致的碳排放。 另外,我們亦會優先考慮本地供應商的產 品及服務,以減少貨品在運輸過程中的溫 室氣體排放。

而為確保生產正常運行情況下,降低廢氣 排放對周圍環境的影響,我們設有《廢氣排 放管理制度》,以減少生產運行中廢氣排放 造成周邊環境的污染。我們會安排安全管 理負責人負責對廠區範圍內廢氣治理監督 及生產廠部負責各崗位廢氣產生的控制, 和廢氣排放及吸收設施的檢查、維護、管 理。此外,我們亦定期進行相關的廢氣檢 測,以確保廢氣排放量不超出相關的法律 法規規定,如《大氣污染物綜合排放標準》 (GB 16297–1996)。

在報告期內集團的溫室氣體總排放量為 1,103.68公噸二氧化碳當量。

溫室氣體排於量:1,103.68公噸二氧化碳當

溫室氣體排於密度:2.43公噸二氧化碳當 量/每名員工

Waste management

In order to reduce the load on the landfill area and the waste disposal there, the Group attaches great importance to waste management. In order to comply with the Law of the People's Republic of China on the Prevention and Control of Environmental Pollution by Solid Waste, the Pollution Control Standard for Hazardous Waste Storage and relevant laws and regulations, the Group has formulated the Waste Control and Management Procedures to clearly set out the types and disposal methods of waste. We will follow the management strategy of waste recycling, reduction and harmlessness to minimise environmental pollution in order to fulfil our commitment to waste management.

For the management of non-hazardous waste, the Company classifies waste in the principle of turning waste into treasure and reusing it. For some wastes such as discarded secondary raw materials and parts, where applicable, we will arrange maintenance, reuse and recycling to reduce waste, and the nonrecyclables will be regularly handed over to the sanitation bureau for disposal.

The Group takes the generation of hazardous waste very seriously and regularly evaluates the production process to identify the sources of hazardous waste generation and formulate action plans to reduce hazardous waste. For hazardous waste that needs to be disposed of, we will engage qualified agencies to transport and dispose of the hazardous waste in accordance with relevant national laws and regulations.

In order to enhance employees' awareness of waste disposal, the Group also provides training on waste identification, management and classification.

廢棄物管理

為減少堆田區及其相關的廢棄物處置的負 荷,集團對廢棄物管理極為重視。為了符 合《中華人民共和國固體廢物污染環境防 治法》、《危險廢物儲存污染控制標準》及相 關法律法規,本集團制定了「廢棄物控制管 理程序」,清晰列明廢棄物的種類和處理方 法。我們會依循廢棄物再資源化、減量化、 無害化的管理策略,盡可能減少對環境的 污染,以履行我們對廢棄物管理的承諾。

對於無害廢棄物的管理,公司秉着變廢為 寶,二次利用的原則,對垃圾進行分類, 部分廢棄物,如:廢棄的次原料和零件; 若情況許可,我們會安排維修重用及回收, 以減少浪費,而不能回收的交由環衛單位 定期外運處理。

集團非常重視有害廢棄物的產生並定期評 估生產流程,找出有害廢棄物產生的源頭, 制定減少有害廢棄物的行動計劃。而需棄 置的有害廢棄物,我們會根據國家相關法 律法規要求,危險廢棄物的運輸及處置的 單位必須具備相應資質。

而為加強員工對處理廢棄物之認識,集團 亦制定了廢棄物識別、管理與分類培訓。

Wastewater management

In order to comply with the Law of the People's Republic of China on Water Pollution Prevention and Control and to meet the sewage discharge standards, the Group's factory in Ningbo strictly implements rainwater and sewage diversion and has started such diversion in underground water pipes since 2013. In order to ensure up-to-standard water quality on a continuous basis after the diversion, the Company has formulated the "Cleaning Procedures" and requires the cleaning records to be kept properly. According to the environmental assessment report and the requirements of the sewage discharge company, sewage must be treated in sewage treatment facilities before being discharged to ensure that the discharged sewage meets the statutory standards. The grease traps of the staff canteen have obtained environmental certification and are cleaned regularly according to the Cleaning Procedures. Employees who need to approach and treat sewage are required to receive relevant training at least once a year.

4.1.2. Making Good Use of Resources

The Company is well aware of the value of resources. In order to use all resources including energy, water and other natural resources more effectively and prudently, we have formulated the Energy Conservation Action Plan, the Management Procedures of Energy Conservation Projects, the Energy Conservation Management Procedures and the Water Management Measures.

Energy saving

The Group always strives to introduce new technologies and equipment which can not only improve production efficiency but also promote environmental performance and reduce energy consumption. During the reporting period, the household furnishings factory in Ningbo upgraded the lighting system by replacing the old lighting fixtures in the production area of the factory with LED lighting, thus further reducing energy consumption. We also regularly inspect the conditions of equipment and perform repair and maintenance to reduce energy waste caused by mechanical aging. When we need to add new machinery or replace old machines with new ones, we will give preference to energy saving and emission reduction products under the same specifications and standards.

廢水管理

為了貫徹遵守《中華人民共和國水污染防治 法》和達到污水排放標準,集團於寧波市的 廠房嚴格執行雨水和污水分流,並於二零 一三年開始將地下水管改道。為確保水雪 於改道後持續達標,本公司已制定「清洗水 則會根據環境評估報告及污水排放公司 要求,須經過污水處理設施後方可排放 以確保所排放的污水合符法定標準。食 的陽油池已領取環保合格證並定期按理 的員工,每年均須接受最少一次培訓相關 知識。

4.1.2. 善用資源

公司深知資源的寶貴,為更有效及審慎地 使用所有資源,包括能源、水及其他天然 資源,我們訂立了《公司節能方針行動計 劃》、《節能管理項目管理程序》、《節能管 理程序》和《用水管理制度》等。

節能降耗

集團一直致力吸納新技術及設備,除可提 高生產效率外,同時亦可促進環保表現, 減少耗能。在報告期內,寧波的傢俱用品 廠房進行了照明系統提升工程,廠房的生 產區將全部採用LED照明,以取替舊有的照 明燈具,有助進一步降低能源消耗量。同 時,我們亦不定期檢查各項設備的狀況, 做好維修保養,減少由於機械老化而導致 的能源浪費。若需添置或更換新機械時, 在同一的規格及標準下,我們優先考慮節 能減排的產品。

Each workshop has its own energy saving targets, including reducing the consumption of raw materials, electricity, water and fuel. Our energy leading group is responsible for measuring and recording the energy consumption to monitor and ensure the effectiveness of the energy conservation measures.

The total power consumption of the Group in the past year was approximately:



Total power consumption: 1,289,435.00 kWh

Total power consumption density: 2,833.92 kWh per employee

Water efficiency

To protect the precious water resources, we actively promote the idea of water conservation among employees and strengthen the maintenance, inspection and management of water-consuming equipment to achieve the purpose of water conservation. According to the Water Management Measures developed by the Company, we reuse the cooling water from the pipe-making workshop, and about 50% of the wastewater is recycled to wheel vibration polishing devices through pumps. We also carry out inspections of underground fire water to eliminate leakage of water pipes and reduce waste of water. We conduct regular statistics and analysis of water consumption in workshops, and those workshops using a relatively large amount of water are required to receive assessment and be equipped with independent electricity meters to measure their water consumption more accurately.

The total water consumption of the Group in the past year was approximately:

Total water consumption: 33,242.20 m³

Total water consumption density: 73.06 m³ per employee

而各車間均訂大有各自的能源目標,包括 減少使用原材料、電、水和燃油,我們的能 源領導小組會負責量度和記錄的能源消耗 量,以確保及監察措施的成效。

集團過去一年的總耗電量約為:

總耗電量:1,289,435.00千瓦時

總耗電量密度:2,833.92千瓦時/每名員工

節水增效

為保護珍貴的水資源,我們積極向員工推 行節約用水的概念和加強對用水設備的維 護檢查管理,以達至節約用水的目的。制 定了「用水管理制度」,我們會重覆使用制 管車間的冷卻水,而大約有百分之五十的 廢水則通過抽水泵於波輪震動拋光裝置循 環使用;進行地下消防供水檢查活動,全 面杜絕水管滴漏的情況,以減少浪費用水; 車間的用水量會有定期統計及分析,而用 水較多的車間須接受考核並加設獨立電錶, 以便更準確量度其用水量。

集團過去一年的食水總耗量約為:

總耗水量:33,242.20立方米

總耗水量密度:73.06立方米/每名員工

Using environmentally-friendly materials

The household furnishings business has obtained FSC certification which proves that the wooden furnishings produced by the Company, including cupboards and kitchen cabinets, are made of FSC certified wood and meet the relevant requirements of FSC certification. We also require our suppliers to have the FSC certification for certain materials such as particle boards and bamboo boards. FSC hopes humans and forests to reach a balance among the environment, society and economy, and wishes that businesses will not cause excessive damage to the forest ecosystem and the species diversity of trees during timber harvesting. It also emphasises the sustainable development of forests so that local residents can live on forests for a long time. FSC has made tremendous contributions to environmental protection.

4.1.3. Promoting Green Operations

The Group integrates environmental responsibility into its daily business operations. To this end, the Group promotes green operations and a green procurement policy to reduce its environmental impact and consumption of natural resources. We have obtained ISO 14001 environmental management system certification, and the Group regularly conducts internal and external assessments on the effectiveness of the system to ensure that the system keeps up with the times.

Raising environmental awareness

As to energy conservation publicity and related training, we have formulated the Measures for Energy Saving Publicity and Training, and have the Human Resources Department and the Technical Support Department jointly organise training on environmental projection for employees in hope of enhancing their awareness of energy conservation.

In addition, in order to make all employees regard energy conservation as their duty, we encourage employees to actively participate in the design of various energy-saving and consumption-reducing schemes, and will commend and reward employees who have made special contributions to energy conservation. In the event of a serious waste of resources, we will consider imposing punishment as a warning to others.

採用環保物料

家居用品業務於生產過程中還獲取了FSC認 證,以證明本公司出品的木製傢俱包括櫥 櫃和廚房櫃面均取材自FSC認可的木林,及 符合FSC認證的相關要求。我們會要求供應 商就某些材料如刨花板和竹台板提供相關 FSC認證證明。FSC希望人與木林之間在環 境、社會和經濟這三方面中取得平衡,希 望商家能在取用木材時不會過於破壞森林 的生態和樹木的多樣性。此外,FSC亦注重 森林的持續發展,讓當地居民能長期賴以 維生。FSC於環境保護方面著實貢獻良多。

4.1.3. 推動綠色營運

集團積極將環境責任融入到企業日常經營 行為中,對此集團提倡綠色營運及綠色採 購政策,以減低對環境及自然資源的消耗。 我們亦已獲得ISO 14001環境管理體系認證, 而為確保可與時並進,集團會定期就系統 的有效性進行內部及外部評估。

提高環保意識

關於節能宣傳和相關培訓方面,我們已制 定「能源宣傳與培訓制度」,由人力資源部 及技術保障部共同主辦,為員工提供環境 保護的培訓,希望能加強員工對節能的意 識。

另外,為使各員工視節能工作為已任,我 們鼓勵員工積極參與各類節能降耗方案設 計,並會對在節能方面有特別貢獻的員工 加以表揚和獎勵,以示嘉許。如遇上較嚴 重的浪費資源情況,亦會考慮予以處分, 以作警惕。

Promoting green procurement

When looking for high-quality products and services, other than the reasonability of prices, we also have to consider human health and environmental factors to minimise the impact on the environment. The packaging materials and chemicals we choose to use must meet the national standards; our suppliers are required to go through Environmental Impact Assessment Registration or make environmental impact reports; we conduct internal environmental assessments and regularly review and adjust existing environmental measures ensure their feasibility; we also have technical specifications for all packaging materials which require paper packaging materials to come from sustainable sources and do not allow the use of new 100% virgin plastics.

Advocating green office

We advocate paperless office and promote electronic communication via the Internet, email, internal workflow system, etc. We also encourage customers to choose electronic bills and place electronic orders. The online collaborative office management platform and the related mobile app introduced by the Group cover the day-to-day office management and operations and approval processes and greatly promote paperless office. The Group also encourages employees to reduce the use of paper by reminding them to consider whether relevant documents need to be printed before printing, to use double-sided printing as much as possible, and to reuse all single-sided printed paper.

"Vegetarian Carbon Reduction" is an environmentally-friendly behavior advocated by all countries and all environmental organisations around the world. As such, we add vegetarian elements to the free launches for our employees to help them understand that "low carbon diets" is an important part of environment-friendly life and is greatly beneficial to reducing global carbon dioxide emissions and protect the ecological environment.

推動綠色採購

我們在尋找高品質產品及服務時,除了考 慮合理價錢外,亦須加入對人類健康及環 境因素的考慮,以盡量減少對環境的影響。 我們選用的包裝物及化學品均需符合國家 的標準;要求供應供應商做環評登記備案、 或做環境影響報告表;進行內部的環境保 護評估,定期檢視並調整現有的措施,確 候該措施的可行性;我們亦設有技術文規 範所有用作包裝材料,紙質包裝材料均須 來自於可持續性來源及不允許使用全新的 100%原生塑料等。

倡導綠色辨公

我們鼓勵無紙化辦公,促使以互聯網、電 郵、內部工作流程系統等電子方式作溝通。 我們亦鼓勵客戶選擇電子結單及以電子方 式下單。集團推出的網上協同辦公管理子 台及手機程式,涵蓋了各項行政管理的日 常辦公及審批流程,大大促進了無紙化 們列印前考慮文件是否需要列印,及盡可 能使用雙面列印,以及循環再用所有單面 已列印的紙張。

「素食減碳」已是世界各國以及所有環保組 織都大力提倡的環保行為,故我們在員工 提供免費午膳中加入素食的元素,讓員工 明白「低碳飲食」,是環保生活的重要部分, 對減少全球二氧化碳排放量,保護生態環 境大有幫助。

54%

4.2. Putting People First

The Group believes that employees are an indispensable part of the sustainable development of an enterprise. We are committed to make unremitting efforts to attract and retain outstanding talents and build a strong and solid human capital. The Group strictly abides by the Labour Law of the People's Republic of China, the Labour Contract Law of the People's Republic of China and the Social Insurance Law of the People's Republic of China. During the reporting period, the Group did not have any cases of violation of relevant employment laws and regulations, nor did it receive any complaints related to recruitment.

4.2. 以人為本

集團認為僱員是企業可持續發展不可或缺 的要素,如何吸收和挽留優秀人才,建立 強大、穩固的人力資本是公司不懈努力的 方向。集團嚴格遵守《中華人民共和國勞動 法》、《中華人民共和國勞動合同法》及《中 華人民共和國社會保險法》,報告期間並無 違反相關的僱傭法例及法規的個案,亦無 與招聘相關的投訴個案。

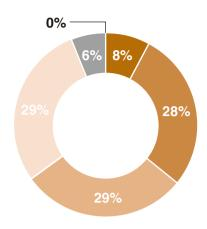
Overview of the Group's employees over the past year:

集團過去一年的僱員概況:

Distribution of Employees of Household Furnishings Business by Gender 家居用品業務員工性別分佈

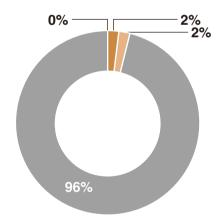
46%

Male男	245
 ■ Female女	210



Distribution of Employees of Household Furnishings Business by Age 家居用品業務員工年齡分佈

Aged 18-24歲	38
Aged 25-34歲	129
Aged 35-44歲	131
Aged 45-54歲	130
 Aged 55-64歲	26
■ Aged 65 or above 65歲或以上	1



Distribution of Employees of Household Furnishings Business by Function 家居用品業務員工職能分佈

Senior management 高級管理層	1	
Middle management 中級管理層	9	
Executives 主管	10	
■ General staff 一般員工	435	

4.2.1. Equal Employment

Management guidelines and policies

In a drive to become the "best employer", we create a working environment that features mutual respect and harmonious coexistence of employees and prioritises safety, and provide training courses and career development opportunities to help employees keep improving in work. We have a dedicated human resources committee to regularly review and improve the relevant policies, so to ensure that they are in compliance with local laws and industry guidelines.

Equal opportunity and diversity

To maintain a rational personnel structure, we have established qualifications and job requirements specific to different posts as criteria for recruitment. In addition, we have standard recruitment management procedures stating that job applicants will not be discriminated against due to their nationality, place of origin, gender, language and religious beliefs. The promotion of an employee is dependent upon his/her job performance, experience, and personal capabilities which are assessed based on the monthly KPI appraisal of executives and management personnel.

As a responsible employer, the Group will handle retirement formalities for employees who have reached the statutory retirement age in accordance with the relevant regulations, and go through any dismissal procedures according to the Labour Law. In the event of a work-related accident, the Group will make reasonable compensation and handle it properly in accordance with relevant laws.

Employee compensation

The Group continually reforms and improves the employee compensation policy and system and fully considers that employee compensation should grow in tandem with the Company's performance, in an effort to ensure that employees are rewarded fairly based on their contribution. We will assess the salary adjustment criteria and scope for each year based on market conditions and the Company's operating situation.

4.2.1. 平等僱傭

管理方針及政策

我們為員工建立互相尊重、和諧共融以及 安全為重的工作環境,並安排培訓課程和 提供事業發展機會,致力成為「最佳僱主」, 讓員工在工作上精益求精。我們透過專責 的人力資源委員會定期檢討和改善有關政 策,確保它們符合本地法律的要求和行業 準則。

平等機會及多元化共融

為維持合理的人員構成,我們為不同崗位 設立了任職資格及標準,作為招聘員工之 準則。此外,我們設有標準的招聘管理程 序,程序中説明不會因其民族、籍貫、性 別、語言及宗教信仰的不同而受歧視。在 考慮晉升員工時,會參照每月會對行政人 員及管理幹部進行工作中關鍵指標項考核, 來評定其工作表現、經驗及個人能力作為 員工晉升的條件。

作為負責任的僱主,集團會按照相關法例 要求在達到法定退休年齡為員工辦理退休 手續。以及根據相關勞動法辦理任何解僱 手續。而當發生工傷意外事故,集團會根 據相關法例作出合理賠償和妥善的處理。

員工待遇

集團不斷改革和完善員工薪酬政策及體系, 充分考慮員工薪酬應與公司業績同步增長, 確保員工能夠公平的獲得價值並按貢獻程 度分享價值。我們會參市場情況及根據公 司營運狀況評估該年度的薪酬調整標準及 範圍。

In accordance with the Labour Law of the People's Republic of China and the Labour Contract Law of the People's Republic of China, we determine employee benefits, rest time and holiday arrangements, such as making contributions to the "five major social insurance programs and housing provident fund" for employees and participating in the "Well-being Mutual Aid Fund Scheme" for the benefit of female employees.

4.2.2. Occupational Health and Safety

Management guidelines and policies

Employees are our most valuable resources. We endeavour to create the safest and most agreeable working environment and achieve the goal of zero work accident. To this end, we take various measures to prevent the occurrence of occupational diseases and industrial casualties among our staff. We have developed a series of comprehensive policies to manage occupational health and safety issues, including the Occupational Health and Safety Policy, the Indoor Air Quality Policy and the Fire Fighting Policy, in order to comply with relevant regulatory requirements and meet the development needs of the Group. We strictly abide by the provisions in the Compilation of Laws and Regulations on Occupational Safety and Health Supervision issued by the Ningbo Municipal Administration of Work Safety. During the reporting period, there was no case of prosecution against the Group for violation of occupational safety-related laws.

Occupational health and safety policy

We arrange dedicated personnel to take charge of the Company's occupational health and safety affairs and regularly review the occupational health and safety performance. As a responsible employer, we also provide employees with adequate training on occupational health and safety and appropriate protective equipment, with a view to enabling them to identify high-risk links in the workplace, work out solutions to lower work-related risks, prevent accidents in the course of work and reduce occupational hazards. Each year, the Group provides physical examinations for employees to prevent occupational diseases and give them appropriate health guidance. 《中華人民共和國勞動法》和《中華人民共和 國勞動合同法》的規定,制定員工福利、休 息時間及假期安排,如為員工購買「五險一 金」及參與保障女員工「安康互助保障金」等。

4.2.2. 職業健康與安全

管理方針及政策

員工是我們最寶貴的資源,我們竭力營造 最安全合適的工作環境,致力達致零工作 意外的目標,以不同方面的措施防範引致 員工職業病與工業傷亡的發生。我們制定 了一系列完善的職業健康及安全政策管理 相關的事宜,包括《職業健康安全政策》、 《空內空氣質量政策》及《消防政策》等,以 符合相關監管規定,亦切合集團業務的發 展需要。我們謹守寧波市安全生產監督管 理局發出的《職業安全健康監管法例法規文 與職業安全相關法例而被檢控的個案。

職業健康及安全政策

我們安排專責員工負責公司的職業健康及 安全事務,以定期檢視內部的職業健康安 全事務方面的表現,同時作為負責任的僱 主,我們為員工提供足夠的職業健康及定 全培訓及適當個人防護裝備,使他們能處 別工作處所中的高危點及其應對方案,以 減低工作上的風險,防止勞動過程中的事 故及減少職業危害。而每年,集團亦會為 員工提供預防職業病身體檢查及提供適當 健康指導。

Workplace safety management

We carry out assessment of workplace hazards and detection of occupational hazards on a regular basis, and engage thirdparty agencies to review our occupational health and safety performance. Through such assessment and review, we aim to ensure the effective implementation of all occupational safety and health measures. In addition, we adopt the 5S methodology which requires employees to "Sort", "Set In order", "Shine", "Standardise" and "Sustain" in order to create a clean and tidy workplace and avoid work-related injuries caused by chaotic work environment. We also conduct monthly compliance inspections to ensure effective implementation of these measures.

Employee communication

The Group welcomes and values the opinions of employees who can express their opinions through different channels, such as: the general manager mailbox and the trade union. We also encourage employees to provide constructive suggestions on the management measures and methods of the Company. The Company will grant certain rewards as appropriate to the personnel whose suggestions are adopted.

4.2.3. Training and Development

Management guidelines and policies

The Group believes that the stable development of an enterprise cannot be achieved without the efforts of employees. Therefore, we are committed to developing talents and continuously improving the ability and quality of our workforce. To this end, the Company has formulated the New Employee Training Policy, the Employee Guidance Policy and the Vocational Skills Training Policy.

工作場所之安全管理方案

我們亦會定期進行工作場所危險源評估及 進行職業病危害檢測,並聘請第三方機構 審核職業健康及安全表現,透過評估及檢 定,以提升及確保所有的職安健措施得以 有效實施。另外,我們採納五常法,要求員 工常整理、常整頓、常清掃、常清潔及培養 素養,以打造清潔整齊的工作間,避免因 工作環境混亂而發生工傷,並會每月進行 合規性檢查,以確保措施有效實施。

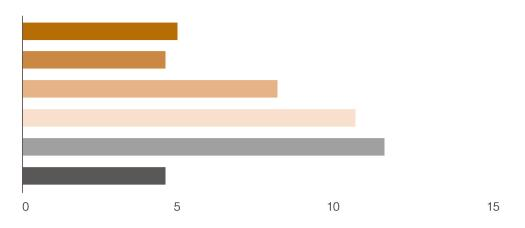
員工溝通

集團十分歡迎及重視員工的意見,員工可 循不同的途徑發表意見,例如:總經理信 箱或工會等。我們亦鼓勵員工對公司的各 種管理制度、管理方法提出有益的建議, 一經採納,公司會視情況給與一定的獎勵。

4.2.3. 培訓發展

管理方針及政策

集團認為企業能穩定發展離不開廣大員工 的努力,故此我們致力發展人才,不斷提 升員工隊伍的能力和素質。公司制定了《新 員工培訓政策》、《員工指導政策》及《職業 技能培訓政策》等。



Average training hours of employees of household furnishings business 家居用品業務人員平均培訓時數

Male 男	5.19	
Female 女	4.77	
Senior management 高級管理層	8.00	
Middle management 中級管理層	11.11	
Executives 主管	12.00	
General staff 一般員工	4.70	

Induction training

For newly hired employees, the Group adopts a training strategy of "having old employees guide new ones" in hope of passing on the experience and technical know-how of old employees to new ones. We also arrange experienced staff to provide orientation and induction training for junior staff, covering the Group's background, profile, facilities, employee handbook and corporate social responsibility, so that new staff can quickly know about the Group's situation and have a stronger sense of belonging to the Group.

入職培訓

對於新入職的員工,集團採用「以老帶新」 的培訓策略,期望將經驗及技術承傳。我 們亦會安排具經驗的員工為初級員工進行 指導及工提供入職培訓,包括集團背景、 簡介、設施、員工手冊簡介及企業社會責 任等,使新員工能迅速掌握集團狀況及加 強對集團的歸屬感。

Vocational skills training

Each year, the Group provides relevant professional training for different posts and develops internal training programs based on the development needs of various departments to provide all employees with convenient, continuous and efficient training and development courses. We also sponsor employees to take accredited external training courses in an effort to encourage employees to continuously improve their skills and capabilities for the purpose of providing quality products and services to customers.

4.2.4. Protection of Rights and Interests

Management guidelines and policies

The Company conducts staff recruitment and management in strict accordance with the Labour Law of the People's Republic of China, the Labour Contract Law of the People's Republic of China and the Regulations on the Prohibition of Child Labour. It is absolutely forbidden to employ any child labour. In the process of recruitment, we will check and verify each job applicant's age, background, educational history and qualifications. The Group prohibits any form of forced labour, undertakes not to force employees to work overtime, and respects employees' freedom, including freedom of employment, freedom of resignation, freedom of working overtime, and freedom of movement.

During the reporting period, the Group found neither employment of child labour nor violation of forced labour-related regulations.

4.3. Operational Commitment

In the process of business development, the Group always keeps in mind that we have to manage our relationships with our suppliers and customers in a responsible and sustainable manner. We are dedicated to providing our customers with the highest quality products and services, and working with suppliers to create win-win results. To this end, we implement different plans and measures and provide safe and reliable products to achieve the vision of creating a better society.

職業技能培訓

集團每年會針對不同崗位進行相關的專業 培訓,並根據各部門的發展需求設定內部 培計劃,為所有員工供各類方便、持續及 高效的培訓及發展課程。我們還資助員工 修讀認可的外部培訓課程,以鼓勵員工不 斷提升技能和能力,實現為客戶提供優質 產品及服務的目標。

4.2.4. 權益保障

管理方針及政策

公司嚴格按照《中華人民共和國勞動法》、 《中華人民共和國勞動合同法》和《禁止使用 童工規定》進行員工招聘和管理;絕對禁止 任何僱用童工的行為,應聘時,我們會對 申請人進行年齡核對、背景調查和學歷及 資歷查核等。集團嚴禁任何形式的強迫勞 動,承諾不強迫員工進行超時工作,並尊 重員工的自由,包括僱傭自由、辭工自由、 加班自由及行動自由等。

於報告期間,集團未有發現聘用童工及違 反強制性勞動相關的法規。

4.3. 營運承擔

集團在發展業務的同時亦時刻緊記,要以 負責任及可持續的態度管理我們與供應商 和客戶的關係,我們致力為客戶提供最優 質的產品和服務,並與供應商攜手締造變 贏的局面。為此積極推行不同計劃及措施, 並提供安全可靠的產品,以達致創建更美 好社會的願景。

4.3.1. Supply Chain Management

Management guidelines and policies

The Group is well aware that good supply chain operations have a positive impact on the environment and society. Accordingly, we work closely with suppliers to minimise relevant risks and jointly create a better and greener future. The Group adopts a comprehensive supply chain management mechanism, including a code of conduct and a supplier assessment system, to monitor and access the quality of suppliers' products and services and their performance in business ethics. The Group is also committed to complying with all laws and regulations related to its business operations, and did not violate relevant laws and regulations during the reporting period.

Monitoring and inspection

We monitor the quality of our suppliers on a monthly basis to ensure that the products and services provided by them meet the relevant contractual requirements, so as to safeguard the quality of the products provided by the Group. We also organise standard training for suppliers on a regular basis to provide suppliers with the opportunity to exchange ideas and keep abreast of the latest industry developments for the expansion and sharing of business opportunities.

Sustainable supply chain

As IKEA is one of the major clients of our household furnishings segment, the Company strictly complies with the IKEA's IWAY Standard. The IWAY Standard specifies IKEA's minimum requirements for suppliers and their own suppliers on environmental and social performance and working conditions when purchasing products, materials and services. The Standard also covers compliance with local laws and regulations, confidentiality and anti-corruption.

In order to ensure that suppliers effectively honour their corporate social responsibility at the community and environmental levels, we appoint a third-party to conduct SSI system audits on suppliers each year.

4.3.1. 供應鏈管理

管理方針及政策

集團深明良好的供應鏈運作對環境與社會 有正面的影響,因此我們與供應商緊密協 作,盡力減低有關風險,共同創建一個更 美好、更環保的未來。集團採用一套全面 的供應鏈管理機制,包括行為守則和供應 商評估系統,以監察及評估供應商的產品 和服務質素以至商業操守等範疇的表現。 集團亦致力遵從所有與營運有關的法律和 法規,於報告期內未有違返相關的法律法 規。

監察和檢視

我們會每月均會對於供應商的質量進行監 控,確保他們所提供的產品及服務均合符 合約要求,以保障集團所提供的產品質素。 亦會定期對供應商進行標準培訓,為供應 商提供交流的機會,以掌握最新的行業資 訊拓展商脈、共創商機。

可持續發展供應鏈

由於家居用品業務的最大客戶之一為宜家 家居(IKEA),因此,本公司會嚴格遵守「宜家 家居的IWAY執行標準」。IWAY執行標準説明 宜家家居對供應商及其下的供應商在採購 產品、材料和服務過程中就環境、社會與 工作條件方面的最低要求,亦涵蓋遵守當 地法例和法規、資料保密及反貪污方面的 守則。

而為確保供應商切實報行在社區及環境層 面上體現企業社會責任,我們會每年委任 第三方機構對供應商進行SSI系統審核。

4.3.2. High Quality Products

Management guidelines and policies

Providing quality products to our customers is our ultimate goal. The Group commits itself to establishing, maintaining and improving the ISO9001 quality system, in a mission to provide quality products and services to meet customer needs. In the course of operations, the Group strictly abides by national laws and regulations and industry quality standards and constantly improves quality management to safeguard the basic rights and interests of customers.

In terms of household furnishings business, we strive to provide high-quality products. Each product will be tested for quality and safety before being packaged as a finished product. We have a quality control department to be responsible for testing products, formulating testing management procedures, and conducting final testing according to such procedures. During the reporting period, the Company did not violate any laws and regulations related to product responsibility, nor did it receive any customer complaints. The percentage of products recalled for health or safety reasons was 0%.

In terms of privacy and intellectual property rights, according to IWAY Standard, all information reports, discussions, and written messages between the Company and IKEA shall be kept confidential. In addition, the Company will never purchase pirated products or use photos or designs without third-party authorisation.

4.3.3. Corporate Governance

Management guidelines and policies

The Company strictly abides by the Criminal Law of the People's Republic of China and, according to its own characteristics and circumstances, follows IKEA's IWAY Standard which has anticorruption requirements to strengthen corporate governance and internal control, standardise business practices, safeguard the legitimate rights and interests of shareholders, and promote the healthy and stable development of the Company.

4.3.2. 優質產品

管理方針及政策

為客戶提供優質的產品為我們的最終目標。 集團致力於建立和維持ISO9001品質體系, 並持續改進,以提供優質的產品及服務, 從而滿足顧客的要求;並在經營過程中, 嚴格遵守國家法律法規和行業的質量標準, 提高質量管理水準,保障客戶基本權益。

於家居用品業務方面,我們竭力提供高質 素產品:每件產品於包裝為成品前均經品 質及安全性檢測,我們設有質控部專門負 責檢測產品,並制定檢驗管理辦法程序文 件,按程序作最終檢驗。於報告期間,本公 司並無違反與產品責任相關的法例和法規 及顧客投訴的個案,而因安全或健康理由 而回收的商品百份比為0%。

在私穩及知識產權方面,根據IWAY執行標 準,本公司與宜家家居的任何資料報告、 研討內容及書面信息均須保密。公司亦紀 絕不會購買盜版產品、不會採用未經第三 方授權的相片、不會採用未經第三方授權 的設計。

4.3.3.企業治理

管理方針及政策

公司嚴格遵守《中華人民共和國刑法》,並 根據自身的特點和情況,「宜家家居的IWAY 執行標準」亦規範了反貪污方面的制度,以 加強公司治理和內部控制,規範經營行為, 維護股東合法權益,促進公司健康、穩定 發展。

2018 年報 65

We require all employees to comply professionally with the Group's policies on conflicts of interest, intellectual property rights, privacy, confidentiality of information, prevention of bribery and corruption, and equal opportunities. The Group requires employees to abide by the code of business ethics and to refrain from corruption and bribery during the term of their employment contract.

The Group also provides whistle-blowing channels for stakeholders to report suspicious activities by email, telephone or fax. The reported cases will be independently investigated and properly followed up.

During the reporting period, the Company found no cases of violation of laws and regulations related to corruption.

4.4. Giving Back to Society

The Group is well aware that our responsibility is not only to contribute directly to the economy, but also to generate positive impact on the society as a whole through our business operations and public welfare programs. Our household furnishings factory in Ningbo is committed to reducing the potential environmental impact of production on surrounding communities. During the reporting period, we not only made charity donations, but also encouraged employees to take an active part in community activities such as acting as volunteers.

"Warm in Summer Activity of Going Home Hand in Hand" of Yuyao Children's Welfare Institute on August 3 我們訂明所有員工必須專業地遵守集團於 利益衝突、知識產權、私隱、資料保密、防 止賄賂與貪污及平等機會範疇所制訂之政 策。集團在僱用合約內,要求員工遵守商 業道德準則,不可有任何貪污及賄賂行為。

集團亦提供了舉報渠道,持份者可通過電 郵、電話及傳真等方式舉報任何可疑的活 動。舉報個案會被獨立調查及妥善跟進。

於報告期間,本公司並無發現違反與貪污 相關的法例和法規的個案。

4.4. 回饋社區

集團深明我們的責任不僅在於對社會經濟 作出直接貢獻,更包含了我們的業務營運 和公益項目,對整體社會帶來的影響和效 應。我們於寧波市的家居用品廠房致力減 低因生產而可能帶給所在社區的環境影響。 在報告期內我們不但進行了捐款,亦鼓勵 員工積極參與社區團體活動如義工等。

8月3日余姚福利院「温情夏日,讓愛回家大 手牽小手慈善活動」。

Summary of Performance Data (Household Furnishings Business)

數據表現摘要(家居用品業務)

4

		11-24	
	Polluting emissions	Unit	
	污染排放物	單位	
	Greenhouse gas emissions and density 溫室氣體排放量及密度		
		tennes of earlier disvide equivalent	1 100 60
	Total greenhouse gas emissions 溫室氣體排放總量	tonnes of carbon dioxide equivalent 公噸二氧化碳當量	1,103.68
	血 至 籸 脰 狆 劢 總 里 Direct emissions	ム 哦 二 毛 1 1 咳 畜 里 tonnes of carbon dioxide equivalent	61.05
	直接排放	公噸二氧化碳當量	61.05
	Energy-related indirect emissions	ム 哦 二 毛 1 1 咳 畜 里 tonnes of carbon dioxide equivalent	1,042.64
	能源間接排放	公噸二氧化碳當量	1,042.04
	Emission density	tonnes of carbon dioxide equivalent per	2.43
		employee	
	排放密度	公噸二氧化碳當量/每名員工	
	Energy use		
	能源使用		
	Power purchased	kWh	1,289,435.00
	購買的電力	千瓦時	
	Power density	kWh per employee	2,833.92
	用電密度	千瓦時/每名員工	
Environmental	Total consumption of gasoline (moving source)	litre	16,188.98
環境	汽油(流動源)總耗量	公升	
	Gasoline (moving source) use density	litre per employee	35.58
	汽油(流動源)使用密度	公升/每名員工	
	Total consumption of diesel (fixed source)	litre	9,211.20
	柴油(固定源)總耗量	公升	
	Diesel (flowing source) use density	litre per employee	20.24
	柴油(固定源)使用密度	公升/每名員工	
	Water consumption	m ³	33,242.20
	用水量	立方米	
	Water use density	m ³ per employee	19.44
	用水密度	立方米/每名員工	
	Amount of packaging materials used		
	包裝材料使用量 Plastic	toppos	001 50
	型料	tonnes 公噸	231.53
	22 사가 Paper	ム 喃 tonnes	550.00
	K 低 、 、 、 、 、 、 、 、 、 、 、 、 、	公噸	552.20
	Metal	ム 吨 tonnes	4,784.40
	金屬	公噸	4,104.40
	亚 /画 Lumber	ム 哨 tonnes	837.30
	大材	公噸	037.30

.

	Employees	Unit	
	僱員	單位	
	Total number of employees	persons	455
	員工總人數	人數	
	By age		
	年齡分佈		
	Aged 18-24	persons	38
	1824歲	人數	
	Aged 25–34	persons	129
	25–34歲	人數	
	Aged 35–44	persons	131
	35-44歲	人數	
	Aged 45–54	persons	130
	4554歲	人數	
	Aged 55–64	persons	26
	55-64歲	人數	
	Aged 65 or above	persons	1
	65歲或以上	人數	
	By gender		
Social	性別分佈		
社會	Male	persons	245
	男	人數	
	Female	persons	210
	女	人數	
	By employment type		
	僱傭類型		
	Full time	persons	455
	全職	人數	
	Part time	persons	_
	兼職	人數	
	By rank		
	職能分佈		
	Senior management	persons	1
	高級管理層	人數	
	Middle management	persons	9
	中級管理層	人數	
	Executives	persons	10
	主管	人數	
	General staff	persons	435
	一般員工	人數	

Employee turnover

	Employee turnover		
	人員流失		
	Turnover rate	percentage (%)	4.74%
	流失比率	百分比	
	By age		
	年齡分佈		
	Aged 18–24	percentage (%)	0.77%
	18–24歲	百分比	
	Aged 25–34	percentage (%)	1.34%
	25–34歲	百分比	
	Aged 35–44	percentage (%)	1.59%
	35–44歲	百分比	
	Aged 45–54	percentage (%)	0.92%
	4554歲	百分比	
	Aged 55–64	percentage (%)	0.13%
	55-64歲	百分比	
	Aged 65 or above	percentage (%)	0.00%
	65歲或以上	百分比	
	By gender		
	性別分佈		
Social	Male	percentage (%)	2.33%
社會	男	百分比	
	Female	percentage (%)	2.42%
	女	百分比	
	Health and Safety		
	健康與安全		
	Work-related deaths	persons	0
	因工作關係死亡人數	人數	
	Number of work days lost due to work-related injuries	days	177
	因工傷損失工作天數	日	
	Training and development		
	培訓與發展		
	Total training hours	hours	2,274.00
	總培訓時數	小時	
	Average training hours		
	平均受訓時數		
	Male	hours	5.19
	男	小時	
	Female	hours	4.77
	女	小時	

-

4

.

Social 社會

Que's a second sec	la a	0.00
Senior management 主 4 倍 理 屏	hours 小時	8.00
高級管理層 Middle management		
Middle management 中級管理層	hours 小時	11.11
中級官哇盾 Executives	hours	12.00
主管	小時	12.00
工 時 General staff	hours	4.70
一般員工	小時	4.70
	、], н	
Percentage of trained employees by category		
按不同類別劃分的受訓僱員比率		
Male	percentage (%)	100%
男	百分比	
Female	percentage (%)	100%
女	百分比	
Senior management	percentage (%)	100%
高級管理層	百分比	
	percentage (%)	100%
中級管理層	百分比	
	percentage (%)	100%
	百分比	1000
General staff	percentage (%) まへい	100%
	百分比	
Number of suppliers		
供應商數量	e ve elle ve	050
Mainland China 中國內地	suppliers	252
	間	
Product Responsibility		
產品責任 Demonstration of a state of the state	(0/)	0
Percentage of products subject to recalls for health and safety reasons	percentage (%) 조소보	0
產品因健康與安全理由而須回收的百分比	百分比	0
Number of complaints about products and services 產品及服務的投訴數目	Cases 佃安	0
	個案	
Anti-corruption 反腐敗		
Number of concluded corruption cases brought against the issuer or its	cases	0
employees during the reporting period	次數	
於匯報期內對發行人或其僱員提出並已審結的		
貪污訴訟案件的數目		
Product Responsibility		
產品責任		
Volunteer service hours	hours	80
義工服務時數	小時	20
Total amount spent in the focus area	RMB	5,000
在專注範疇所動用的總金額	人民幣	0,000

INDEPENDENT AUDITOR'S REPORT 獨立核數師報告

RSM

羅申美會計師事務所

RSM Hong Kong

29th Floor, Lee Garden Two, 28 Yun Ping Road, Causeway Bay, Hong Kong

香港銅鑼灣恩平道二十八號 利園二期二十九字樓

www.rsmhk.com

T +852 2598 5123 F +852 2598 7230

傳真 +852 2598 7230 www.rsmhk.com

電話 +852 2598 5123

致帝國集團環球控股有限公司 全體股東

(於開曼群島註冊成立的有限公司)

意見

吾等已審核第78至212頁所載帝國集團環球控股有限公司及其附屬公司(「貴集團」)之綜合財務報表, 包括於二零一八年十二月三十一日之綜合財務狀 況表、截至該日止年度之綜合損益表、綜合損益 及其他全面收益表、綜合權益變動表、綜合現金 流量表及綜合財務報表附註,包括主要會計政策 概要。

吾等認為,綜合財務報表根據香港會計師公會(「香 港會計師公會」)頒佈之香港財務報告準則(「香港 財務報告準則」)足以真實兼公平地顯示 貴集團 於二零一八年十二月三十一日之綜合財務狀況及 其截至該日止年度之綜合財務表現及綜合現金流 量,並遵照香港公司條例之披露規定妥為編製。

TO THE SHAREHOLDERS OF IMPERIUM GROUP GLOBAL HOLDINGS LIMITED

(Incorporated in the Cayman Islands with limited liability)

OPINION

We have audited the consolidated financial statements of Imperium Group Global Holdings Limited and its subsidiaries (the "Group") set out on pages 78 to 212, which comprise the consolidated statement of financial position as at 31 December 2018, and the consolidated statement of profit or loss and the consolidated statement of profit or loss and other comprehensive income, consolidated statement of changes in equity and consolidated statement of cash flows for the year then ended, and notes to the consolidated financial statements, including a summary of significant accounting policies.

In our opinion, the consolidated financial statements give a true and fair view of the consolidated financial position of the Group as at 31 December 2018, and of its consolidated financial performance and its consolidated cash flows for the year then ended in accordance with Hong Kong Financial Reporting Standards ("HKFRSs") issued by the Hong Kong Institute of Certified Public Accountants (the "HKICPA") and have been properly prepared in compliance with the disclosure requirements of the Hong Kong Companies Ordinance.

帝國集團環球控股有限公司

2018 年報 71

BASIS FOR OPINION

We conducted our audit in accordance with Hong Kong Standards on Auditing ("HKSAs") issued by the HKICPA. Our responsibilities under those standards are further described in the Auditor's Responsibilities for the Audit of the Consolidated Financial Statements section of our report. We are independent of the Group in accordance with the HKICPA's Code of Ethics for Professional Accountants (the "Code"), and we have fulfilled our other ethical responsibilities in accordance with the Code. We believe that the audit evidence we have obtained is sufficient and appropriate to provide a basis for our opinion.

KEY AUDIT MATTERS

Key audit matters are those matters that, in our professional judgment, were of most significance in our audit of the consolidated financial statements of the current period. These matters were addressed in the context of our audit of the consolidated financial statements as a whole, and in forming our opinion thereon, and we do not provide a separate opinion on these matters. The key audit matters we identified are:

意見基準

吾等根據香港會計師公會頒佈之香港審計準則(「香 港審計準則」)進行審核。吾等在該等準則下所承 擔的責任已在本報告「核數師就審核綜合財務報 表須承擔之責任」一節中進一步描述。吾等根據香 港會計師公會專業會計師道德守則(「守則」)獨立 於 貴集團,且吾等根據守則已達成其他道德責 任。吾等相信,吾等所取得之審核憑證就為意見 提供基礎而言屬充分恰當。

關鍵審核事項

1.

2.

關鍵審核事項為吾等的專業判斷中,審核本期綜 合財務報表中最重要的事項。吾等於審核整體綜 合財務報表處理此等事項及就此形成意見,而不 會就此等事項單獨發表意見。我們識別的關鍵審 核事項為:

- 1. Valuation of investment properties
- 2. Impairment assessment of goodwill and other intangible assets

商譽及其他無形資產減值評估

投資物業估值

Key Audit Matter	How our audit addressed the Key Audit Matter
關鍵審核事項	吾等在審核中處理關鍵審核事項的方法
Valuation of investment properties 投資物業估值	Our procedures in relation to management's valuation of investment properties included: 吾等有關管理層評估投資物業的程序包括:
Refer to note 5(e) and 19 to the consolidated financial statements 參閱綜合財務報表附註5(e)及19 Management has estimated the fair value of the Group's investment properties to be HK\$31,155,580 as at 31 December 2018 with a net revaluation gain for the year ended 31 December 2018 recorded	 Evaluation of the independent external valuers' competence, capabilities and objectivity; 評估獨立外部估值師的勝任能力、專業能力及客觀性;
in the consolidated statement of profit or loss of HK\$439,875. Independent external valuations were obtained in order to support management's estimates. The valuations are dependent on certain key assumptions that require significant management judgments including the adjustment factors used on comparable properties. These adjustment factors were either based on public published data	 Assessing the methodologies used and the appropriateness of the key assumptions based on our knowledge of the property industry; and 基於吾等對物業行業的知識,評估所採用技術及關鍵假設的適當性;及
or substantially unchanged since prior year. 管理層曾估計於二零一八年十二月三十一日 貴集團投資物業 之公允值將為31,155,580港元,及截至二零一八年十二月三十一 日止年度於綜合損益表錄得重估收益淨額439,875港元。已取得 獨立外部估值以支持管理層的估計。估值乃獨立於須重要管理 層判斷的若干關鍵假設,包括可資比較物業所採用調整因素。 該等調整因素基於公開刊發數據或自上個年度起的基本不變者。	 Checking, on a sample basis, the accuracy and relevance of the input data used. 按抽樣基準檢查所採用輸入數據的準確性及相關性。

4

Key Audit Matter	How our audit addressed the Key Audit Matter
關鍵審核事項	吾等在審核中處理關鍵審核事項的方法
Impairment assessment of goodwill and other intangible assets 商譽及其他無形資產減值評估	Our procedures in relation to management's impairment assessment included: 吾等有關管理層評估減值的程序包括:
 Paraget Report Paraget Report Paraget Parag	 The particulation of the impairment assessment included. Assessing the external valuer's qualifications, experience and expertise and considering their objectivity and independence; 評估外部估價公司在估值資產方面的資歷、經驗和專業知識,並考慮其客觀性和獨立性; working with our in house valuation specialists to review the integrity of the value in use model and the appropriateness of the discount rate adopted by management; 與內部估值專家合作審閱使用價值模式之完整性及管理層採用之貼現率的適當性; checking input data to supporting evidence including approved budgets; K翰輸入數據與有關憑證(包括獲批准預算)作比對; challenging the reasonableness of management's key assumptions underlying the cash flow forecasts in view of the historical performance of the CGU and our understanding of the business; and 根據現金產生單位的過往表現以及我們對業務的瞭解,質疑管理層的主要假設、相關現金流預測之合理性;及
皆 生 層 以 使 用 價 值 么 計 佰 佰 在 减 值 ⁹ 亚 吃 萌 百 頁 俗 时 外 部 佰 值 公 司 協 助 計 算 使 用 價 值 。 計 算 使 用 價 值 需 要 行 使 重 大 管 理 層 判 斷 及 估 量 。	testing disclosures in the consolidated financial statements 考慮綜合財務報表內減值測試披露是否充分。

OTHER INFORMATION

The directors are responsible for the Other Information. The Other Information comprises all of the information included in the annual report other than the consolidated financial statements and our auditor's report thereon.

Our opinion on the consolidated financial statements does not cover the Other Information and we do not express any form of assurance conclusion thereon.

In connection with our audit of the consolidated financial statements, our responsibility is to read the Other Information and, in doing so, consider whether the Other Information is materially inconsistent with the consolidated financial statements or our knowledge obtained in the audit, or otherwise appears to be materially misstated. If, based on the work we have performed, we conclude that there is a material misstatement of the Other Information, we are required to report that fact. We have nothing to report in this regard.

RESPONSIBILITIES OF DIRECTORS FOR THE CONSOLIDATED FINANCIAL STATEMENTS

The directors are responsible for the preparation of the consolidated financial statements that give a true and fair view in accordance with HKFRSs issued by the HKICPA and the disclosure requirements of the Hong Kong Companies Ordinance, and for such internal control as the directors determine is necessary to enable the preparation of consolidated financial statements that are free from material misstatement, whether due to fraud or error.

In preparing the consolidated financial statements, the directors are responsible for assessing the Group's ability to continue as a going concern, disclosing, as applicable, matters related to going concern and using the going concern basis of accounting unless the directors either intend to liquidate the Group or to cease operations, or have no realistic alternative but to do so.

The Audit Committee assists the directors in discharging their responsibilities for overseeing the Group's financial reporting process.

其他資料

董事負責其他資料。其他資料包括年報包括的所 有資料,除綜合財務報表及吾等就此的核數師報 告外。

吾等對綜合財務報表的意見並不涵蓋其他資料, 吾等亦不對其他資料發表任何形式的鑒證結論。

審核綜合財務報表時,吾等的責任為閱讀其他資料,於此過程中,考慮其他資料是否與綜合財務 報表或吾等於審計過程中所瞭解的情況有重大抵 觸,或者似乎有重大錯誤陳述。基於吾等已執行 的工作,倘吾等認為其他資料有重大錯誤陳述, 吾等須報告該事實。於此方面,吾等沒有任何報 告。

董事就綜合財務報表之責任

董事須遵照香港會計師公會頒佈之香港財務報告 準則及香港公司條例之披露規定,負責編製及真 實兼公平地呈列綜合財務報表及落實其認為編製 綜合財務報表所必要的內部監控,以使綜合財務 報表不存在由於欺詐或錯誤而導致的重大錯誤陳 述。

編製綜合財務報表時,董事負責評估 貴集團持 續經營的能力,並在適用情況下披露與持續經營 有關的事項,以及使用持續經營為會計基礎,除 非董事有意將 貴集團清盤或停止經營,或別無 其他實際的替代方案。

審核委員會協助董事履行監督 貴集團財務報告 過程的責任。

AUDITOR'S RESPONSIBILITIES FOR THE AUDIT OF THE CONSOLIDATED FINANCIAL STATEMENTS

Our objectives are to obtain reasonable assurance about whether the consolidated financial statements as a whole are free from material misstatement, whether due to fraud or error, and to issue an auditor's report that includes our opinion. We report our opinion solely to you, as a body, and for no other purpose. We do not assume responsibility towards or accept liability to any other person for the contents of this report.

Reasonable assurance is a high level of assurance, but is not a guarantee that an audit conducted in accordance with HKSAs will always detect a material misstatement when it exists. Misstatements can arise from fraud or error and are considered material if, individually or in the aggregate, they could reasonably be expected to influence the economic decisions of users taken on the basis of these consolidated financial statements.

As part of an audit in accordance with HKSAs, we exercise professional judgment and maintain professional skepticism throughout the audit. We also:

- Identify and assess the risks of material misstatement of the consolidated financial statements, whether due to fraud or error, design and perform audit procedures responsive to those risks, and obtain audit evidence that is sufficient and appropriate to provide a basis for our opinion. The risk of not detecting a material misstatement resulting from fraud is higher than for one resulting from error, as fraud may involve collusion, forgery, intentional omissions, misrepresentations, or the override of internal control.
- Obtain an understanding of internal control relevant to the audit in order to design audit procedures that are appropriate in the circumstances, but not for the purpose of expressing an opinion on the effectiveness of the Group's internal control.
- Evaluate the appropriateness of accounting policies used and the reasonableness of accounting estimates and related disclosures made by the directors.

核數師就審核綜合財務報表須承擔之 責任

吾等的目標為合理確定整體綜合財務報表是否不存在由於欺詐或錯誤而導致的任何重大錯誤陳述,並發出載有吾等意見的核數師報告。吾等僅向閣下(作為整體)報告吾等的意見,除此之外本報告別無其他目的。吾等概不就本報告之內容向任何其他人士負責或承擔責任。

合理確定屬高層次核證,但不能擔保根據香港審 計準則進行的審核工作總能發現所有存在的重大 錯誤陳述。錯誤陳述可源於欺詐或錯誤,倘個別 或整體於合理預期情況下可影響使用者根據該等 綜合財務報表作出的經濟決定時,則被視為重大 錯誤陳述。

根據香港審計準則進行審核時,吾等運用專業判 斷,於整個審核過程中抱持專業懷疑態度。吾等 亦:

- 識別及評估綜合財務報表由於欺詐或錯誤 而導致的重大錯誤陳述風險,因應此等風 險設計及執行審核程序,獲得充足及適當 審核憑證為吾等的意見提供基礎。由於欺 詐涉及合謀串通、偽造、故意遺漏、誤導性 陳述或凌駕內部控制,因此未能發現由此 造成的重大錯誤陳述風險較未能發現由於 錯誤而導致的重大錯誤陳述風險更高。
- 瞭解與審核有關的內部控制,以設計恰當 的審核程序,但並非旨在對 貴集團內部控 制的有效程度發表意見。
- 評估所用會計政策是否恰當,以及董事所 作會計估算及相關披露是否合理。

- Conclude on the appropriateness of the directors' use of the going concern basis of accounting and, based on the audit evidence obtained, whether a material uncertainty exists related to events or conditions that may cast significant doubt on the Group's ability to continue as a going concern. If we conclude that a material uncertainty exists, we are required to draw attention in our auditor's report to the related disclosures in the consolidated financial statements or, if such disclosures are inadequate, to modify our opinion. Our conclusions are based on the audit evidence obtained up to the date of our auditor's report. However, future events or conditions may cause the Group to cease to continue as a going concern.
- Evaluate the overall presentation, structure and content of the consolidated financial statements, including the disclosures, and whether the consolidated financial statements represent the underlying transactions and events in a manner that achieves fair presentation.
- Obtain sufficient appropriate audit evidence regarding the financial information of the entities or business activities within the Group to express an opinion on the consolidated financial statements. We are responsible for the direction, supervision and performance of the group audit. We remain solely responsible for our audit opinion.

We communicate with the Audit Committee, among other matters, the planned scope and timing of the audit and significant audit findings, including any significant deficiencies in internal control that we identify during our audit.

We also provide the Audit Committee with a statement that we have complied with relevant ethical requirements regarding independence, and to communicate with them all relationships and other matters that may reasonably be thought to bear on our independence, and where applicable, related safeguards.

- 總結董事採用以持續經營為基礎的會計法 是否恰當,並根據已獲取的審核憑證,總 結是否有對 貴集團持續經營的能力構成 重大疑問的事件或情況等重大不確定因素。 倘吾等總結認為存在重大不確定因素,吾 等需於核數師報告中提請注意綜合財務報 表內的相關資料披露,或如果相關披露不 足,則修訂吾等的意見。吾等的結論以截 至核數師報告日期所獲得的審核憑證為基 礎,惟未來事件或情況可能導致 貴集團不 再具有持續經營的能力。
- 評估綜合財務報表(包括資料披露)的整體 列報、架構及內容,以及綜合財務報表是 否已公允反映及列報相關交易及事項。
- 就 貴集團內各實體或業務活動的財務資料獲得充足的審核憑證,以就綜合財務報表發表意見。吾等須負責指導、監督及執行集團的審核工作。吾等須為吾等的審核 意見承擔全部責任。

吾等與審核委員會就(其中包括)審核工作的計劃 範圍及時間安排及重大審核發現,包括吾等於審 核期間識別出內部監控的任何重大缺陷溝通。

吾等亦向審核委員會提交聲明,説明吾等已遵守 有關獨立性的道德要求,並就所有被合理認為可 能影響吾等的獨立性的關係及其他事宜及相關防 範措施(如適用)與負責管治的人員溝通。

From the matters communicated with the Audit Committee, we determine those matters that were of most significance in the audit of the consolidated financial statements of the current period and are therefore the key audit matters. We describe these matters in our auditor's report unless law or regulation precludes public disclosure about the matter or when, in extremely rare circumstances, we determine that a matter should not be communicated in our report because the adverse consequences of doing so would reasonably be expected to outweigh the public interest benefits of such communication.

The engagement partner on the audit resulting in this independent auditor's report is Wong Tak Man, Stephen.

吾等從與審核委員會溝通的事項中,決定哪些事 項對本期綜合財務報表的審核工作最為重要,因 而構成關鍵審計事項。除非法例或法規不容許公 開披露此等事項,或於極罕有的情況下,吾等認 為披露此等事項可合理預期的不良後果將超越公 眾知悉此等事項的利益而不應於報告中披露,否 則吾等會於核數師報告中描述此等事項。

出具本獨立核數師報告的審計項目合夥人是王德 文。

RSM Hong Kong

Certified Public Accountants Hong Kong 29 March 2019 **羅申美會計師事務所** 執業會計師 香港 二零一九年三月二十九日

2018年報 77

CONSOLIDATED STATEMENT OF PROFIT OR LOSS

.

综合損益表 For the year ended 31 December 2018 截至二零一八年十二月三十一日止年度

		Note 附註	2018 二零一八年 HK\$ 港元	2017 二零一七年 HK\$ 港元
REVENUE	收益	8	252,363,498	219,516,957
Cost of sales	銷售成本		(224,610,225)	(198,100,254)
Gross profit Other income Impairment of receivables Distribution costs Administrative expenses Other operating expenses	毛利 其他收入 應收款項減值 分銷成本 行政開支 其他經營開支	9	27,753,273 1,782,987 (4,496,080) (7,600,920) (52,056,849) (4,829,901)	21,416,703 1,849,351 - (452,329) (27,662,973) (149,582)
LOSS FROM OPERATIONS	經營虧損		(39,447,490)	(4,998,830)
Gain on disposal of subsidiaries Finance costs	出售附屬公司之收益 融資成本	39(b) 13	9,036,315 (2,791,998)	(2,085,947)
LOSS BEFORE TAX	除税前虧損		(33,203,173)	(7,084,777)
Income tax expense	所得税開支	14(a)	(1,966,502)	(2,027,985)
LOSS FOR THE YEAR	年內虧損	15	(35,169,675)	(9,112,762)
Loss for the year attributable to: Owners of the Company Non-controlling interests	以下人士應佔年內虧損 : 本公司所有人 非控股權益		(34,901,161) (268,514)	(9,112,762)
			(35,169,675)	(9,112,762)
LOSS PER SHARE Basic	每股虧損 基本	17	(0.12)	(0.03)
Diluted	攤薄		(0.12)	(0.03)

CONSOLIDATED STATEMENT OF PROFIT OR LOSS AND OTHER COMPREHENSIVE INCOME

综合損益及其他全面收益表 For the year ended 31 December 2018 截至二零一八年十二月三十一日止年度

		2018 二零一八年 HK\$ 港元	2017 二零一七年 HK\$ 港元
Loss for the year	年內虧損	(35,169,675)	(9,112,762)
Other comprehensive (loss)/income: Item that will not be reclassified to profit or loss: Fair value changes of equity instruments at fair value through other comprehensive income (FVTOCI)	其他全面(虧損)/收益: <i>不會重新分類至損益的項目:</i> 按公允值計入其他全面收益之 權益工具之公允值變動	(2,399,604)	
Items that may be reclassified to profit or loss: Exchange differences on translating foreign operations Exchange difference reclassified to profit or loss on disposal of foreign operations	<i>可能重新分類至損益的項目:</i> 換算海外業務而產生之 匯兑差額 出售海外業務時重新分類至損益 之匯兑差額	(1,960,853) (401,964)	2,935,488
		(2,362,817)	2,935,488
Other comprehensive (loss)/income for the year, net of tax	年內其他全面(虧損)/收益 (除税後)	(4,762,421)	2,935,488
Total comprehensive loss for the year	年內全面虧損總額	(39,932,096)	(6,177,274)
Total comprehensive loss for the year attributable to: Owners of the Company Non-controlling interests	以下人士應佔年內 全面虧損總額: 本公司擁有人 非控股權益	(39,663,582) (268,514)	(6,177,274)
		(39,932,096)	(6,177,274)

CONSOLIDATED STATEMENT OF FINANCIAL POSITION

.

综合財務狀況表 At 31 December 2018 於二零一八年十二月三十一日

			2018 一示 页在	2017 一家 トケ
			二零一八年	二零一七年
		Note	HK\$	HK\$
		附註	港元	港元
Non-current assets	非流動資產			
Property, plant and equipment	物業、廠房及設備	18	17,073,939	14,932,074
Investment properties	投資物業	19	31,155,580	17,750,320
Goodwill	商譽	20	16,482,214	
Financial assets at FVTOCI	按公允值計入其他全面		,,	
	收益之金融資產	21	3,869,996	_
Deposits paid for acquisition of long-term	收購長期資產的已付按金	21	0,000,000	
assets	农牌区为真崖的口门设立	22	1,175,100	7,802,060
	無形資產	23	20,756,557	499,999
Intangible assets	無形貝座	23	20,750,557	499,999
			90,513,386	40,984,453
Current assets	流動資產			
Inventories	存貨	24	27,473,657	31,552,375
Loan receivables	應收貸款	25	23,462,019	50,000,000
Trade receivables	應收貿易賬款	26	26,535,164	27,569,273
Due from related companies	應收關聯公司款項		5,190,525	4,737,354
Deposits, other receivables and prepayments	按金、其他應收款項及			
	預付款項	27	16,882,840	5,497,479
Financial assets at fair value through profit or	按公允值計入損益之			
loss (FVTPL)	金融資產	28	9,108,800	16,185,150
Cash and bank balances	現金及銀行結餘	29	47,338,276	56,226,589
			155,991,281	191,768,220
Current liabilities	流動負債			
Trade payables	應付貿易賬款	30	17,315,023	14,311,638
Due to related companies	應付關聯公司款項	31	34,372,717	14,981,902
Other payables and accruals	其他應付款項及應計項目	32	46,721,393	27,597,690
Retirement benefit obligations	退休福利責任	36	48,092	
Contract liabilities	合約負債	33	3,130,089	_
Current tax liabilities	即期税項負債	00	1,757,212	1,963,343
Bank borrowings	銀行借貸	34	44,951,928	45,670,368
Dark borrowings	漱门旧 莫	04	44,551,520	40,070,000
			148,296,454	104,524,941
NET CURRENT ASSETS	淨流動資產		7,694,827	87,243,279
				, , , _
TOTAL ASSETS LESS CURRENT	總資產減流動負債			
LIABILITIES			98,208,213	128,227,732
			98,208,213	128,227,732

CONSOLIDATED STATEMENT OF FINANCIAL POSITION

4

综合財務狀況表 At 31 December 2018 於二零一八年十二月三十一日

		Note 附註	2018 二零一八年 HK\$ 港元	2017 二零一七年 HK\$ 港元
Non-current liabilities Other payable Retirement benefit obligations Deferred tax liabilities	非流動負債 其他應付款項 退休福利責任 遞延税項負債	32 36 35	2,956,862 303,379 2,631,761	 1,715,969
NET ASSETS	淨資產		5,892,002 92,316,211	1,715,969
CAPITAL AND RESERVES Equity attributable to owners of the Company Share capital Reserves	資本及儲備 本公司擁有人應佔股權 股本 儲備	37	2,872,060 88,182,028	2,872,060 123,639,703
Non-controlling interests	非控股權益		91,054,088	126,511,763
TOTAL EQUITY	總權益		92,316,211	126,511,763

Approved by the Board of Directors on 29 March 2019 and are signed on its behalf by:

董事會已於二零一九年三月二十九日批准,並由 以下董事代表簽署:

Cheng Ting Kong 鄭丁港 Director 董事

Yeung So Mui 楊素梅 Director 董事

CONSOLIDATED STATEMENT OF CHANGES IN EQUITY 综合權益變動表 For the year ended 31 December 2018 截至二零一八年十二月三十一日止年度

.

- . .

					Att	ributable to owners of the 本公司擁有人應佔	Attributable to owners of the Company 本公司擁有人應佔	2					
		Share capital	Share premium (Note 41(b)(i)	Merger reserve (Note 41(b)(iii))	Foreign currency translation reserve (Note 41(b)(iv))	F Share-based payments reserve		Capital reserve General reserve (Note 41(b)(v)) (Note 41(b)(v))	General reserve (Note 41(b)(vi))	Accumulated losses	Total	Non-controlling interests	Total equity
		設 म 港 ★ \$	殷份溢價 (臀柱41(b)(j)) HK\$ 港川	合併儲備 合併儲備 (附註41(b)(iii)) HK\$ 港バ	外幣匯兑儲備 (慰社41 (b)(iv)) HK\$ 诺元	以骰份為基礎 付款儲備 HK\$ 港汽	其他全面收益 之金融資產 (附註41(b)(wij) (HK\$ 诺元	資本儲備 資本儲備 (N)) HK\$ 尚元	-殷儲備 (附註41(b)(vi)) HK\$ 港元	繋 ■ ■ ■ 第 ■ 第 第 第 第 第 第 第 第 第 第 第 第 第 第	計 % 元 總 H 港	来 發 HK\$ 诺	指
At 1 January 2017	於二零一七年一月一日 -	2,872,060	178,951,014	7,358,082	10,449,051	I	I	946,832	23,646,762	(91,534,764)	132,689,037	I	132,689,037
Total comprehensive loss for the year	年內全面虧損總額 -	I	I	I	2,935,488	Ι	I	Ι	I	(9,112,762)	(6,177,274)	I	(6,177,274)
Changes in equity for the year	年內權益變動	I	Ι	I	2,935,488	I	I	I	I	(9,112,762)	(6,177,274)	I	(6,177,274)
At 31 December 2017	於二零一七年十二月三十一日	2,872,060	178,951,014	7,358,082	13,384,539	I	I	946,832	23,646,762	(100,647,526)	126,511,763	I	126,511,763
At 1 January 2018	於二零一八年一月一日	2,872,060	178,951,014	7,358,082	13,384,539	1	1	946,832	23,646,762	(100,647,526)	126,511,763	1	126,511,763
Total comprehensive loss for the year	年內全面虧損總額	1	1	I	(2,362,817)	1	(2,399,604)	1	1	(34,901,161)	(39,663,582)	(268,514)	(39,932,096)
Capital injection by non-controlling interests	非控股權益注資	1	1	L	1 I	1	1	1	1	I.	1	20	20
Audustructi of substantes (note 39(a)) Share-based payments	★瞬的層点日 (附註39(a)) 以股份為基礎的付款	1 1	1 1	1 1	1.1	- 4,205,907	1.1		1 1	1 1	- 4,205,907	1,530,587 -	1,530,587 4,205,907
Changes in equity for the year	年內權益變動	1	1		(2,362,817)	4,205,907	(2,399,604)	1	1	(34,901,161)	(35,457,675)	1,262,123	(34,195,552)
At 31 December 2018	於二零一八年十二月三十一日	2,872,060	178,951,014	7,358,082	11,021,722	4,205,907	(2,399,604)	946,832	23,646,762	(135,548,687)	91,054,088	1,262,123	92,316,211

CONSOLIDATED STATEMENT OF CASH FLOWS

2

综合現金流量表 For the year ended 31 December 2018 截至二零一八年十二月三十一日止年度

		Note 附註	2018 二零一八年 HK\$ 港元	2017 二零一七年 HK\$ 港元
CASH FLOWS FROM OPERATING ACTIVITIES	經營活動的現金流量			
Loss before tax	除税前虧損		(33,203,173)	(7,084,777)
Adjustments for:	經調整:			
Net fair value gains on investment properties	投資物業公允值收益淨額		(439,875)	(1,096,530)
Investment income	投資收入		(409,363)	(124,394)
Depreciation and amortisation	折舊及攤銷		7,152,904	3,250,993
Finance costs Interest income	融資成本 利息收入		2,791,998 (311,321)	2,085,947
Gain on disposal of subsidiaries	利息收入 出售附屬公司之收益		(9,036,315)	(8,764,349)
Defined employee benefit	田 告 的 圖 云 句 之 牧 血 界 定 僱 員 福 利		20,296	_
Equity-settled share-based payments	以股權結算並以股份為基礎		20,200	
	的付款		4,205,907	_
Gain on disposal of property,	出售物業、廠房及設備			
plant and equipment	之收益			(3,750)
Impairment of receivables	應收款項減值		4,496,080	_
Written off of deposits paid for acquisition	撇銷就收購長期資產			
of long term assets	所支付的按金		4,830,038	
Operating loss before working capital changes	營運資金變動前之經營虧損		(19,902,824)	(11,736,860)
Decrease/(increase) in inventories	存貨減少/(增加)		4,078,718	(9,081,468)
Decrease/(increase) in trade receivables	應收貿易賬款減少/(增加)		2,241,966	(7,666,428)
Decrease/(increase) in Ioan receivables	應收貸款減少/(增加)		25,000,000	(28,000,000)
(Increase)/decrease in deposits,	按金、其他應收款項及預付款			
other receivables and prepayments	項(增加)/減少		(7,916,908)	425,321
Decrease/(increase) in financial assets	按公允值計入損益之金融資產			
at fair value through profit or loss	減少/(增加)		7,076,350	(16,185,150)
Increase/(decrease) in trade payables	應付貿易賬款增加/(減少)		1,128,058	(824,242)
Increase in other payables and accruals	其他應付款項及應計項目增加		3,924,882	4,944,732
Increase in contract liabilities	合約負債增加		884	—
Decrease in due to related companies	應付關聯公司款項減少		(3,415,785)	—
(Increase)/decrease in due from related	應付一間關聯公司款項			0.004.000
companies	(增加)/減少		(453,171)	2,634,039
Cash generated from/(used in) operations	經營產生/(所用)的現金		11,762,170	(65,490,056)
Income tax refunded	退回所得税		526,498	_
Income taxes paid	已付所得税		(2,732,056)	(984,402)
Net cash generated from/(used in)	經營活動產生/(所用)			
operating activities	的現金淨額		9,556,612	(66,474,458)
-				

-

CONSOLIDATED STATEMENT OF CASH FLOWS

.

综合現金流量表 For the year ended 31 December 2018 截至二零一八年十二月三十一日止年度

		Note	2018 二零一八年 HK\$	2017 二零一七年 HK\$ 洪二
		附註	港元	港元
CASH FLOWS FROM INVESTING ACTIVITIES	投資活動的現金流量			
Purchase of property, plant and equipment Deposits paid for acquisition of long-term assets	購買物業、廠房及設備 就收購長期資產所支付的按金		(3,311,206) (1,861,674)	(2,055,248) (7,802,060)
Acquisition of intangible assets Acquisition of financial asset at FVTOCI	收購無形資產 收購按公允值計入其他全面		(2,863,584)	(1,002,000)
Acquisition of subsidiaries Disposal of subsidiaries	收益之金融資產 收購附屬公司 出售附屬公司	39(a) 39(b)	(6,269,600) (37,817,812) 19,994,035	
Proceeds from disposal of property, plant and equipment Investment income received Interest received	出售物業、廠房及設備 之所得款項 已收投資收入 已收利息		69,025 409,363 55,236	158,996 124,394 8,764,349
Net cash used in investing activities	投資活動所用的現金淨額		(31,596,217)	(809,569)
CASH FLOWS FROM FINANCING ACTIVITIES	融資活動的現金流量			
Bank and other borrowings raised Repayment of bank and other borrowings Net advance from related companies Capital injection by non-controlling interests	新借銀行及其他借貸 償還銀行及其他借貸 來自關聯公司的墊款淨額 非控股權益注資		71,467,887 (76,473,796) 22,880,331 50	91,384,655 (73,124,333) 6,928,332 —
Interest paid	已付利息		(2,137,643)	(2,424,027)
Net cash generated from financing activities	融資活動產生的現金淨額		15,736,829	22,764,627
NET DECREASE IN CASH AND CASH EQUIVALENTS EFFECT OF FOREIGN EXCHANGE RATE	現金及現金等值物的淨額 減少 匯率變動之影響		(6,302,776)	(44,519,400)
CHANGES CASH AND CASH EQUIVALENTS AT	於一月一日之現金及		(2,585,537)	4,689,392
1 JANUARY	現金等值物		56,226,589	96,056,597
CASH AND CASH EQUIVALENTS AT 31 DECEMBER	於十二月三十一日之 現金及現金等值物		47,338,276	56,226,589
ANALYSIS OF CASH AND CASH EQUIVALENTS	現金及現金等值物分析			
Cash and bank balances	現金及銀行結餘		47,338,276	56,226,589

綜合財務報表附註

For the year ended 31 December 2018 截至二零一八年十二月三十一日止年度

1. GENERAL INFORMATION

Imperium Group Global Holdings Limited (the "Company") was incorporated in the Cayman Islands as an exempted company with limited liability under the Companies Law of the Cayman Islands. The address of its registered office is Cricket Square, Hutchins Drive, P.O. Box 2681, Grand Cayman, KY1–1111, Cayman Islands. The address of its principal place of business is Room 2408, 24/F, China Merchants Tower, Shun Tak Centre, 168–200 Connaught Road Central, Sheung Wan, Hong Kong. The Company's shares are listed on the Main Board of The Stock Exchange of Hong Kong Limited (the "Stock Exchange").

The Company is an investment holding company. The principal activities of its subsidiaries are set out in note 42 to the consolidated financial statements.

In the opinion of the directors of the Company, Power Ocean Holdings Limited, a company incorporated in the British Virgin Islands, is the immediate parent and Mr. Chau Cheok Wa and Mr. Cheng Ting Kong are the ultimate controlling parties of the Company.

2. BASIS OF PREPARATION

These consolidated financial statements have been prepared in accordance with all applicable Hong Kong Financial Reporting Standards ("HKFRSs") issued by the Hong Kong Institute of Certified Public Accountants (the "HKICPA"). HKFRSs comprise Hong Kong Financial Reporting Standards ("HKFRS"); Hong Kong Accounting Standards ("HKAS"); and Interpretations. These consolidated financial statements also comply with the applicable disclosure provisions of the Rules Governing the Listing of Securities on the Stock Exchange ("the Listing Rules") and with the disclosure requirements of the Hong Kong Companies Ordinance (Cap. 622). Significant accounting policies adopted by the Group are disclosed below.

The HKICPA has issued certain new and revised HKFRSs that are first effective or available for early adoption for the current accounting period of the Group. Note 3 provides information on any changes in accounting policies resulting from initial application of these developments to the extent that they are relevant to the Group for the current and prior accounting periods reflected in these consolidated financial statements.

1. 一般資料

帝國集團環球控股有限公司(「本公司」) 根據開曼群島公司法於開曼群島註冊成立 為一間獲豁免有限公司,其註冊辦事處地 址為Cricket Square, Hutchins Drive, P.O.Box 2681, Grand Cayman, KY1-1111, Cayman Islands,而其主要營業地點位於香港上環 干諾道中168-200號信德中心招商局大廈24 樓2408室。本公司的股份於香港聯合交易 所有限公司(「聯交所」)主板上市。

本公司為投資控股公司。其附屬公司的主 要業務載於綜合財務報表附註42。

本公司董事認為,力海控股有限公司(一間 於英屬維爾京群島註冊成立的公司)為本公 司的直接母公司,以及周焯華先生及鄭丁 港先生為本公司的最終控股方。

2. 編製基準

該等綜合財務報表乃根據香港會計師公會 (「香港會計師公會」)頒佈的所有適用香港 財務報告準則(「香港財務報告準則」)編製。 香港財務報告準則包括香港財務報告準則 (「香港財務報告準則」)、香港會計準則(「香 港會計準則」)及詮釋。該等綜合財務報表 亦遵從聯交所證券上市規則(「上市規則」) 的適用披露條文及香港公司條例(第622章) 的披露規定。本集團所採納的主要會計政 策披露如下。

香港會計師公會已頒佈若干新訂及經修訂 香港財務報告準則,於本集團本會計期間 首次生效或可供提前採納。本集團因初次 應用該等與本集團當前及過往會計期間有 關的新訂及經修訂準則而導致會計政策的 任何變動已於該等綜合財務報表內反映, 而有關資料載於附註3。

For the year ended 31 December 2018 截至二零一八年十二月三十一日止年度

3. ADOPTION OF NEW AND REVISED HONG KONG FINANCIAL REPORTING STANDARDS

(a) Application of new and revised HKFRSs

The HKICPA has issued a number of new and revised HKFRSs that are first effective for annual periods beginning on or after 1 January 2018. Of these, the following developments are relevant to the Group's consolidated financial statements:

- (i) HKFRS 9 Financial Instruments; and
- (ii) HKFRS 15 Revenue from Contracts with Customers

The Group has not applied any new standard or interpretation that is not yet effective for the current accounting period.

HKFRS 9 Financial instruments

HKFRS 9 replaces the provisions of HKAS 39 that relate to the recognition, classification and measurement of financial assets and financial liabilities, derecognition of financial instruments, impairment of financial assets and hedge accounting.

The Group has applied HKFRS 9 in accordance with the transition provisions set out in HKFRS 9, i.e. applied the classification and measurement requirements retrospectively to instruments that have not been derecognised as at 1 January 2018 (date of initial application) and has not applied the requirements to instruments that have already been derecognised as at 1 January 2018. The difference between carrying amounts as at 31 December 2017 and the carrying amounts as at 1 January 2018 are recognised in the opening retained profits and other components of equity, without restating comparative information.

Accordingly, certain comparative information may not be comparable as comparative information was prepared under HKAS 39 Financial Instruments: Recognition and Measurement. 採納新訂及經修訂香港財務報告 準則

3.

(a) 應用新訂及經修訂香港財務報 告準則

> 香港會計師公會已頒佈若干新訂及 經修訂香港財務報告準則,於二零 一八年一月一日或之後開始的年度 期間首次生效。其中,以下條款與本 集團的綜合財務報表有關:

- (i) 香港財務報告準則第9號金融工具;及
- (ii) 香港財務報告準則第15號來自 客戶合約之收入

本集團於本會計期間並無應用任何 尚未生效的新訂準則或詮釋。

香港財務報告準則第9號金融 工具

香港財務報告準則第9號取代香港會 計準則第39號有關確認、分類及計 量金融資產及金融負債、終止確認 金融工具、金融資產減值及對沖會 計的條文。

本集團已按香港財務報告準則第9號 所載之過渡條文應用香港財務報告 準則第9號,即對並無於二零一八年 一月一日(首次應用日期)終止確認 之工具追溯應用分類及計量規定, 且並無對已於二零一八年一月一日 終止確認之工具應用有關規定。於 二零一七年十二月三十一日之賬面 值之間之差額,於期初保留溢利及 權益之其他部分確認,且並無重列 比較資料。

由於比較資料乃按照香港會計準則 第39號金融工具:確認及計量編製, 因此,若干比較資料可能無法比較。

综合財務報表附註

For the year ended 31 December 2018 截至二零一八年十二月三十一日止年度

3. ADOPTION OF NEW AND REVISED HONG KONG FINANCIAL REPORTING STANDARDS

(Continued)

(a) Application of new and revised HKFRSs (Continued)

HKFRS 9 Financial instruments (Continued)

The adoption of HKFRS 9 resulted in the following changes to the Group's accounting policies.

(a) Classification

From 1 January 2018, the Group classifies its financial assets in the following measurement categories:

- those to be measured subsequently at FVTOCI or FVTPL, and
- those to be measured at amortised cost.

The classification depends on the Group's business model for managing the financial assets and the contractual terms of the cash flows.

For assets measured at fair value, gains and losses will either be recorded in profit or loss or other comprehensive income. For investments in equity instruments that are not held for trading, this will depend on whether the Group has made an irrevocable election at the time of initial recognition to account for the equity investment at FVTOCI.

- 採納新訂及經修訂香港財務報告 準則(續)
 - (a) 應用新訂及經修訂香港財務報 告準則(續)

香港財務報告準則第9號金融 工具(續)

採納香港財務報告準則第9號導致本 集團會計政策之下列變動。

(a) 分類

自二零一八年一月一日起,本 集團將其金融資產分類為以下 計量類別:

- 其後按公允值計入其他 全面收益或按公允值計 入損益計量的金融資 產,及
- 按攤銷成本計量的金融 資產。

該分類取決於管理金融資產的 本集團業務模式及現金流量的 合約條款。

就按公允值計量的資產而言, 收益及虧損將計入損益或其他 全面收益。並非持作買賣的股 本工具投資將視乎本集團是否 有在初步確認時作出不可撤銷 的選擇,以按公允值計入其他 全面收益的股本投資列賬。

For the year ended 31 December 2018 截至二零一八年十二月三十一日止年度

3. ADOPTION OF NEW AND REVISED HONG KONG FINANCIAL REPORTING STANDARDS (Continued)

(a) Application of new and revised HKFRSs (Continued)

HKFRS 9 Financial instruments (Continued)

(b) Measurement

The Group reclassifies debt investments when and only when its business model for managing those assets changes.

At initial recognition, the Group measures a financial assets at its fair value plus, in the case of a financial assets not at FVTPL, transaction costs that are directly attributable to the acquisition of the financial asset. Transaction costs of financial assets carried at FVTPL are expensed in profit or loss.

Subsequent measurement of debt instruments depends on the Group's business model for managing the asset and the cash flow characteristics of the asset. There are three measurement categories into which the Group classifies its debt instruments:

Amortised cost: Assets that are held for collection of contractual cash flows where those cash flows represent solely payments of principal and interest are measured at amortised cost. Interest income from these financial assets is included in other income using the effective interest rate method. Any gain or loss arising on derecognition is recognised directly in profit or loss and presented in other gains/(losses), together with foreign exchange gains and losses. Impairment losses are presented as separate line item in the statement of profit or loss.

- 採納新訂及經修訂香港財務報告 準則(續)
 - (a) 應用新訂及經修訂香港財務報 告準則(續)

香港財務報告準則第9號金融 工具(續)

(b) 計量

當且僅當本集團管理該等資產 之業務模式改變,才會重新分 類債務工具。

於初步確認時,本集團按金融 資產之公允值加上(倘金融資 產並非按公允值計入損益)直 接歸屬於金融資產收購之交易 成本計量。按公允值計入損益 之金融資產之交易成本於損益 中支銷。

債務工具之隨後計量取決於本 集團管理資產之業務模式及該 資產之現金流量特徵。本集團 將其債務工具分類為三種計量 類別:

綜合財務報表附註

For the year ended 31 December 2018 截至二零一八年十二月三十一日止年度

3. ADOPTION OF NEW AND REVISED HONG KONG FINANCIAL REPORTING STANDARDS (Continued)

(a) Application of new and revised HKFRSs (Continued)

HKFRS 9 Financial instruments (Continued)

(b) Measurement (Continued)

- FVTOCI: Assets that are held for collection of contractual cash flows and for selling the financial assets, where the assets' cash flows represent solely payments of principal and interest, are measured at FVTOCI. Movements in the carrying amount are taken through other comprehensive income, except for the recognition of impairment gains or losses, interest revenue and foreign exchange gains and losses which are recognised in profit or loss. When the financial asset is derecognised, the cumulative gain or loss previously recognised in other comprehensive income is reclassified from equity to profit or loss and recognised in other gains/(losses). Interest income from these financial assets is included in other income using the effective interest rate method. Foreign exchange gains and losses are presented in other gains/(losses) and impairment losses are presented as separate line item in the statement of profit or loss.
- FVTPL: Assets that do not meet the criteria for amortised cost or FVTOCI are measured at FVTPL. A gain or loss on a debt investment that is subsequently measured at FVTPL is recognised in profit or loss and presented net within other gains/(losses) in the period in which it arises.

- 採納新訂及經修訂香港財務報告 準則(續)
 - (a) 應用新訂及經修訂香港財務報 告準則(續)

香港財務報告準則第9號金融 工具(續)

(b) 計量(續)

- 按公允值計入其他全面 收益:持作收回合約現 金流量及出售金融資產 之資產,倘該等資產現 金流量僅指支付本金及 利息,則以按公允值計 入其他全面收益計量。 賬面值之變動計入其他 全面收益,惟於損益中 確認之減值收益或虧 損、利息收入及匯兑損 益之確認除外。金融資 產終止確認時,先前於 其他全面收入確認之累 計損益由權益重新分類 至損益並確認為其他收 益/(虧損)。該等金融 資產之利息收入按實際 利率法計入其他收入。 匯兑損益呈列於其他收 益/(虧損)中,而減值 虧損則於損益表中作為 獨立項目呈列。

For the year ended 31 December 2018 截至二零一八年十二月三十一日止年度

3. ADOPTION OF NEW AND REVISED HONG KONG FINANCIAL REPORTING STANDARDS (Continued)

(a) Application of new and revised HKFRSs (Continued)

HKFRS 9 Financial instruments (Continued)

(b) Measurement (Continued)

The Group subsequently measures all equity investments at fair value. Where the Group's management has elected to present fair value gains and losses on equity investments in other comprehensive income, there is no subsequent reclassification of fair value gains and losses to profit or loss following the derecognition of the investment. Dividends from such investments continue to be recognised in profit or loss as other income when the Group's right to receive payments is established.

Changes in the fair value of financial assets at FVTPL are recognised in other income in the statement of profit or loss as applicable. Impairment losses (and reversal of impairment losses) on equity investments measured at FVTOCI are not reported separately from other changes in fair value.

- 採納新訂及經修訂香港財務報告 準則(續)
 - (a) 應用新訂及經修訂香港財務報 告準則(續)

香港財務報告準則第9號金融 工具(續)

(b) 計量(續)

本集團後續按公允值計量所有 股本投資。倘本集團管理層選 擇於其他全面收益呈列股本投 資的公允值收益及虧損,終止 確認投資後不會將公允值收益 及虧損重新分類至損益。當本 集團確立收取股息款項的權利 時,該等投資的股息繼續於損 益確認為其他收入。

按公允值計入損益之金融資產 之公允值變動於損益表的其他 收入確認(如適用)。按公允值 計入其他全面收益之股本投資 的減值虧損(及減值虧損撥回) 並無與其他公允值變動分開列 報。

綜合財務報表附註

For the year ended 31 December 2018 截至二零一八年十二月三十一日止年度

ADOPTION OF NEW AND REVISED HONG 3. KONG FINANCIAL REPORTING STANDARDS (Continued)

Application of new and revised HKFRSs (a) (Continued)

HKFRS 9 Financial instruments (Continued)

(C) Impairment

From 1 January 2018, the Group assesses on a forward looking basis the expected credit losses associated with its debt instruments carried at amortised cost and FVTOCI. The impairment methodology applied depends on whether there has been a significant increase in credit risk.

For trade receivables, the Group applies the simplified approach permitted by HKFRS 9, which requires expected lifetime losses to be recognised from initial recognition of the receivables.

Set out below is the impact of the adoption of HKFRS 9 on the Group.

The impact on the Group's opening accumulated losses as at 1 January 2018 is not significant.

- 採納新訂及經修訂香港財務報告 3. **準則**(續)
 - 應用新訂及經修訂香港財務報 (a) 告準則(續)

香港財務報告準則第9號金融 **工具**(續)

(C) 減值

> 自二零一八年一月一日起,本 集團對有關其按攤銷成本列賬 及按公允值計入其他全面收益 的債務工具的預期信貸虧損進 行前瞻性評估。所應用的減值 方法取決於信貸風險是否顯著 增加。

就應收貿易賬款而言,本集團 應用香港財務報告準則第9號 准許之簡化方法,其規定初步 確認應收款項時予以確認之預 計使用年期虧損。

下文所載為採納香港財務報告 準則第9號對本集團的影響。

對本集團於二零一八年一月一 日的期初累計虧損的影響不 大。

92 Imperium Group Global Holdings Limited Annual Report 2018

NOTES TO THE CONSOLIDATED FINANCIAL STATEMENTS

綜合財務報表附註

For the year ended 31 December 2018 截至二零一八年十二月三十一日止年度

KO	OPTION OF NEW AND REVISED HONG NG FINANCIAL REPORTING STANDARDS tinued)	3.		화新訂及經修訂香港財務報告 J(續)
(a)	Application of new and revised HKFRSs (Continued) HKFRS 9 Financial instruments (Continued)		(a)	應用新訂及經修訂香港財務報 告準則(續) <i>香港財務報告準則第9號金融 工具</i> (續)

The following table and the accompanying notes below explain the original measurement categories under HKAS 39 and the new measurement categories under HKFRS 9 for each class of the Group's financial assets as at 1 January 2018. 下表及隨附附註説明本集團於二零 一八年一月一日各類金融資產根據 香港會計準則第39號原有計量類別 及根據香港財務報告準則第9號的新 計量類別:

Financial assets	Note	Classification under HKAS 39 根據香港會計準則	Classification under HKFRS 9 根據香港財務報告準則	Carrying amount under HKAS 39 根據香港會計 準則第39號	Carrying amount under HKFRS 9 根據香港 財務報告 準則第9號
金融資產 	附註	第39號的分類	第9號的分類	的賬面值 HK\$ 港元	的賬面值 HK\$ 港元
Loan receivables 應收貸款	(a)	Loans and receivables 貸款及應收款項	Amortised cost 攤銷成本	50,000,000	50,000,000
Trade receivables 應收貿易賬款 Due from related	(a)	Loans and receivables 貸款及應收款項	Amortised cost 攤銷成本	27,569,273	27,569,273
companies 應收關連公司款項	(a)	Loans and receivables 貸款及應收款項	Amortised cost 攤銷成本	4,737,354	4,737,354
Other receivables 其他應收款項 Cash and bank	(a)	Loans and receivables 貸款及應收款項	Amortised cost 攤銷成本	5,116,067	5,116,067
balances 現金及銀行結餘 Wealth management	(a)	Loans and receivables 貸款及應收款項	Amortised cost 攤銷成本	56,226,589	56,226,589
products 資產管理產品	(b)	FVTPL 按公允值計入損益	FVTPL 按公允值計入損益	16,185,150	16,185,150

The measurement categories for all financial liabilities remain the same. The carrying amounts for all financial liabilities at 1 January 2018 have not been impacted by the initial application. 全部金融負債之計量類別維持不變。 於二零一八年一月一日,全部金融 負債之賬面值並未受初次應用所影 響。

綜合財務報表附註

For the year ended 31 December 2018 截至二零一八年十二月三十一日止年度

ADOPTION OF NEW AND REVISED HONG 採納新訂及經修訂香港財務報告 3. 3. KONG FINANCIAL REPORTING STANDARDS **準則**(續) (Continued) Application of new and revised HKFRSs 應用新訂及經修訂香港財務報 (a) (a) 告準則(續) (Continued) HKFRS 9 Financial instruments (Continued) 香港財務報告準則第9號金融 **工具**(續) 本集團於二零一八年一月一日並未 The Group did not designate or de-recognise any financial assets or financial liabilities at FVTPL at 1 January 2018. 指定或取消確認任何按公允值計入 損益的金融資產或金融負債。 Note: 附註: (a) Loan receivables, trade receivables, amounts due from related (a) 根據香港會計準則第39號分類為貸 companies, other receivables and cash and bank balances 款及應收款項的應收貸款、貿易應 that were classified as loans and receivables under HKAS 39 收賬款、應收關連公司款項、其他 are now classified at amortised cost. The impact on opening 應收款項及現金及銀行結餘現已分 accumulated losses at 1 January 2018 on transition to HKFRS 9 類為攤銷成本。於二零一八年一月 -日過渡至香港財務報告準則第9號 is not significant. 對期初累計虧損的影響並不重大。 Wealth management products - held for trading are required 財富管理產品(持作買賣)須按香港 (b) (b) to be held as FVTPL as under HKFRS 9. There was no impact 財務報告準則第9號的規定持作按公 on the amounts recognised in relation to these assets from the 允值計入損益。採納香港財務報告 準則第9號對該等資產的確認金額並 adoption of HKFRS 9. 無影響。 For assets in scope of the HKFRS 9 impairment model, 就屬於香港財務報告準則第9號減值 impairment losses are generally expected to increase and 模式範圍內的資產而言,一般預期 become more volatile. The Group has determined that the 減值虧損將有所增加並變得更為波 application of HKFRS 9 impairment model requirements 動。本集團釐定於二零一八年一月 at 1 January 2018 does not result in a significant 一日應用香港財務報告準則第9號減 additional impairment allowance. 值模式的規定並未產生重大額外減 值撥備。

For the year ended 31 December 2018 截至二零一八年十二月三十一日止年度

ADOPTION OF NEW AND REVISED HONG 3. KONG FINANCIAL REPORTING STANDARDS (Continued)

Application of new and revised HKFRSs (a) (Continued)

HKFRS 15 Revenue from contracts with customers

HKFRS 15 establishes a comprehensive framework for determining whether, how much and when revenue is recognised. It replaced HKAS 18 Revenue, HKAS 11 Construction Contracts and related interpretations.

The Group has applied HKFRS 15 retrospectively with the cumulative effect of initially applying this standard recognised at the date of initial application, 1 January 2018. Any difference at the date of initial application is recognised in the opening accumulated losses (or other components of equity, as appropriate) and comparative information has not been restated. Furthermore, in accordance with the transition provisions in HKFRS 15, the Group has elected to apply the Standard retrospectively only to contracts that are not completed at 1 January 2018. Accordingly, certain comparative information may not be comparable as comparative information was prepared under HKAS 18 Revenue and the related interpretations.

The adoption of HKFRS 15 resulted in the following changes to the Group's accounting policies.

The Group manufactures and sells a range of stainless steel furnishings products. Sales are recognised when control of the products has transferred, being when the products are delivered to the customers, the customers has full discretion over the channel and price to sell the products, and there is no unfulfilled obligation that could affect the customer's acceptance of the products. Delivery occurs when the products have been shipped to the specific location.

A receivable is recognised when the goods are delivered as this is the point in time that the consideration is unconditional because only the passage of time is required before the payment is due.

- 採納新訂及經修訂香港財務報告 3. **準則**(續)
 - 應用新訂及經修訂香港財務報 (a) 告準則(續)

香港財務報告準則第15號客戶 合約收入

香港財務報告準則第15號建立一個 釐定是否確認收入、確認之金額多 少及何時確認收入的全面框架。其 取代香港會計準則第18號收入、香 港會計準則第11號建造合約及有關 詮釋。

本集團已追溯應用香港財務報告準 則第15號,而首次應用該準則之累 積影響已於二零一八年一月一日首 次應用當日確認,於首次應用日期 之一切差異已於期初累積虧損或權 益之其他部分(如適用)確認,且並 無重列比較資料。再者,根據香港財 務報告準則第15號之過渡條文,本 集團選擇僅就於二零一八年一月一 日尚未完成之合約追溯應用該準則。 由於比較資料乃根據香港會計準則 第18號收益以及相關詮釋編製,因 此,若干比較資料可能無法用作比 較。

應用香港財務報告準則第15號導致 本集團的會計政策出現下列變動。

本集團生產及銷售多種不鏽鋼傢俱 產品。當產品的控制權已轉移(即產 品已交付予客戶,客戶可全權決定產 品的銷售渠道及價格,且概無可影 響客戶接納產品的未履行義務時), 確認銷售額。當產品運送到指定地 點時,交付即告完成。

應收款項於交付貨品時確認,因為 此時收回代價屬無條件,僅須等待 客戶付款。

綜合財務報表附註

For the year ended 31 December 2018 截至二零一八年十二月三十一日止年度

ADOPTION OF NEW AND REVISED HONG 3. KONG FINANCIAL REPORTING STANDARDS

(Continued)

Application of new and revised HKFRSs (a) (Continued)

HKFRS 15 Revenue from contracts with customers (Continued)

The adoption of HKFRS 15 does not have a significant impact on how the Group recognizes revenue from its manufactures and sales of stainless steel furnishings product.

The following table summarises the estimated impact of adoption of HKFRS 15 on the Group's consolidated financial statements for the year ended 31 December 2018, by comparing the amounts reported under HKFRS 15 in these consolidated financial statements with estimates of the hypothetical amounts that would have been recognised under HKAS 18 and HKAS 11 if those superseded standards had continued to apply to 2018 instead of HKFRS 15. These tables show only those line items impacted by the adoption of HKFRS 15:

- 採納新訂及經修訂香港財務報告 3. **準則**(續)
 - 應用新訂及經修訂香港財務報 (a) 告準則(續)

香港財務報告準則第15號客戶 合約收入(續)

應用香港財務報告準則第15號對本 集團如何確認生產及銷售不鏽鋼傢 俱品的收益並無重大影響。

下表概述採納香港財務報告準則第 15號對本集團截至二零一八年十二 月三十一日止年度的綜合財務報表 的估計影響,將該等綜合財務報表 中香港財務報告準則第15號所呈報 的金額與香港會計準則第18號及香 港會計準則第11號確認的假設金額 之估計(倘該等被取代標準繼續適用 於二零一八年而非香港財務報告準 則第15號)進行比較。此等表格僅載 列因採納香港財務報告準則第15號 而受影響的項目:

Note 附註	根據香港財務 報告準則 第 15 號	Hypothetical amounts under HKASs 18 and 11 香港會計準則 第18號及 第11號下的 假設金額 HK\$ 港元	Estimated impact of adoption of HKFRS15 採納香港財務 報告準則第15號 的估計影響 HK\$ 港元
As at 31 December 2018			

A

於二零一八年十二月三十一日				
Consolidated statement of financial position (extract)				
综合財務狀況表(摘錄)				
Deferred revenue	(a)	_	3,130,089	3,130,089
遞延收益	(a)		, ,	, ,
Contract liabilities	(a)	3,130,089	(3,130,089)	_
合約負債	(a)	-,,	(-,,,	
	(04)			

The significant difference arise as a result of the changes in accounting policies described above.

(a) Contract liabilities for sales in relation to virtual tokens or other virtual items via payment channels were previously presented as "deferred revenue" under HKAS 18.

> As the contract liabilities are related to the mobile game business commenced during the year, there are no impact on the consolidated financial statements as at 1 January 2018.

由於合約負債與年內開展的手機遊
戲業務有關,故於二零一八年一月
一日並無對綜合財務報表產生影響。

有關透過付款渠道銷售虛擬代幣或

其他虛擬物品之合約負債根據香港

會計準則第18號作為「遞延收益」呈

重大差額因上述會計政策變動而產

生。

列。

(a)

For the year ended 31 December 2018 截至二零一八年十二月三十一日止年度

3. ADOPTION OF NEW AND REVISED HONG KONG FINANCIAL REPORTING STANDARDS (Continued)

New and revised HKFRSs in issue but not (b) vet effective

The Group has not early applied new and revised HKFRSs that have been issued but are not yet effective for the financial year beginning 1 January 2018. These new and revised HKFRSs include the following which may be relevant to the Group.

3. 採納新訂及經修訂香港財務報告 準則(續)

已頒佈但尚未生效之新訂及經 (b) 修訂香港財務報告準則

本集團並無提早應用以下已頒佈但 於二零一八年一月一日開始之財政 年度尚未生效之新訂及經修訂香港 財務報告準則。該等新訂及經修訂 香港財務報告準則包括以下可能與 本集團有關的準則。

Effective for accounting periods beginning on or after 於以下日期或之後 開始之會計期間生效

HKFRS 16 Leases 香港財務報告準則第16號租賃 HK(IFRIC) 23 Uncertainty over Income Tax Treatments 香港(國際財務報告詮釋委員會)第23號所得税不確定性之處理

The Group is in the process of making an assessment of what the impact of these amendments and new standards is expected to be in the period of initial application. So far the Group has identified some aspects of HKFRS 16 which may have a significant impact on the consolidated financial statements. Further details of the expected impacts are discussed below. While the assessment has been substantially completed for HKFRS 16, the actual impacts upon the initial adoption of the standards may differ as the assessment completed to date is based on the information currently available to the Group, and further impacts may be identified before the standards are initially applied in the Group's interim financial report for the six months ended 30 June 2019. The Group may also change its accounting policy elections, including the transition options, until the standards are initially applied in that interim financial report.

1 January 2019 二零一九年一月一日 1 January 2019 二零一九年一月一日

本集團正評估此等修訂本及新訂準 則於初步應用期間的預期影響。迄 今為止,本集團已確定香港財務報 告準則第16號若干方面可能對綜合 財務報表產生重大影響。有關預期 影響的進一步詳情載於下文。儘管 對香港財務報告準則第16號的評估 大致上已經完成,惟首次採納本準 則時產生的實際影響可能有所不同, 原因為至今已完成的評估乃根據本 集團目前所得資料作出,而於本集 團截至二零一九年六月三十日止六 個月的中期財務報告首次應用該等 準則前可能會識別出其他影響。本 集團亦可能會更改其會計政策選擇 (包括過渡條文選擇),直至中期財 務報告首次應用該等準則為止。

綜合財務報表附註

For the year ended 31 December 2018 截至二零一八年十二月三十一日止年度

3. ADOPTION OF NEW AND REVISED HONG KONG FINANCIAL REPORTING STANDARDS

(Continued)

(b) New and revised HKFRSs in issue but not yet effective (Continued)

HKFRS 16 Leases

HKFRS 16 replaces HKAS 17 Leases and related interpretations. The new standard introduces a single accounting model for lessees. For lessees the distinction between operating and finance leases is removed and lessees will recognise right-of-use assets and lease liabilities for all leases (with optional exemptions for short-term leases and leases of low value assets). HKFRS 16 carries forward the accounting requirements for lessors in HKAS 17 substantially unchanged. Lessors will therefore continue to classify leases as operating or financing leases.

HKFRS 16 is effective for annual periods beginning on or after 1 January 2019. The Group intends to apply the simplified transition approach and will not restate the comparative amounts for the year prior to first adoption.

Based on a preliminary assessment, the standard will affect primarily the accounting for the Group's operating leases. The Group's office property leases are currently classified as operating leases and the lease payments (net of any incentives received from the lessor) are recognised as an expense on a straight-line basis over the lease term. Under HKFRS 16 the Group may need to recognise and measure a liability at the present value of the future minimum lease payments and recognise a corresponding right-of-use asset for these leases. The interest expense on the lease liability and depreciation on the right-of-use asset will be recognised in profit or loss. The Group's assets and liabilities will increase and the timing of expense recognition will also be impacted as a result.

- 採納新訂及經修訂香港財務報告 準則(續)
 - (b) 已頒佈但尚未生效之新訂及經 修訂香港財務報告準則(續)

香港財務報告準則第16號租賃

香港財務報告準則第16號取代香港 會計準則第17號租賃及相關詮釋。 該新訂準則引入有關承租人的單一 會計處理模式。承租人毋須區分單 營與融資租賃,但需就全部租賃至 使用權資產及租賃負債(短期租賃 及低價值資產之租賃可獲選擇性豁 免)。香港財務報告準則第16號大租 人的會計處理規定。因此,出租 繼續將租賃分類為經營或融資租賃。

香港財務報告準則第16號於二零 一九年一月一日或之後開始的年度 期間生效。本集團擬應用簡化過渡 法,且將不會就首次採納前的年度 重列比較金額。

綜合財務報表附註

For the year ended 31 December 2018 截至二零一八年十二月三十一日止年度

3. ADOPTION OF NEW AND REVISED HONG KONG FINANCIAL REPORTING STANDARDS (Continued)

Jontinuea)

(b) New and revised HKFRSs in issue but not yet effective (Continued)

HKFRS 16 Leases (Continued)

As disclosed in note 45, the Group's future minimum lease payments under non-cancellable operating leases for its office properties and factory premises amounted to HK\$13,801,304 as at 31 December 2018. These leases are expected to be recognised as lease liabilities, with corresponding right-of-use assets, once HKFRS 16 is adopted. The amounts will be adjusted for the effects of discounting and the transition reliefs available to the Group.

Other than the recognition of lease liabilities and right-of-use assets, the Group expects that the transition adjustments to be made upon the initial adoption of HKFRS 16 will not be material. However, the expected changes in accounting policies as described above could have a material impact on the Group's consolidated financial statements from 2019 onwards.

HK(IFRIC) 23 Uncertainty over Income Tax Treatments

The interpretation of HKAS 12 Income Taxes sets out how to apply that standard when there is uncertainty about income tax treatments. Entities are required to determine whether uncertain tax treatments should be assessed separately or as a group depending on which approach will better predict the resolution of the uncertainties. Entities will have to assess whether it is probable that a tax authority will accept an uncertain tax treatment. If yes, the accounting treatment will be consistent with the entity's income tax filings. If not, however, entities are required to account for the effects of the uncertainty using either the most likely outcome or expected value method depending on which method is expected to better predict its resolution.

The Group is unable to estimate the impact of the interpretation on the consolidated financial statements until a more detailed assessment has been completed.

- 採納新訂及經修訂香港財務報告 準則(續)
 - (b) 已頒佈但尚未生效之新訂及經 修訂香港財務報告準則(續)

香港財務報告準則第16號租賃(續)

誠如附註45所披露,於二零一八年 十二月三十一日,本集團辦公物業 及廠房處所之不可撤銷經營租賃項 下之未來最低租賃款項為13,801,304 港元。香港財務報告準則第16號一 經採納,該等租賃預期將確認為租 賃負債,而相應的使用權資產亦將 予確認。有關金額將就折讓影響及 本集團可用的過渡安排作出調整。

除確認租賃負債及使用權資產外, 本集團預期,首次採納香港財務報 告準則第16號後將予作出的過渡調 整將不屬重大。然而,會計政策的 上述預期變動可能會對本集團二零 一九年以後的綜合財務報表構成重 大影響。

香港(國際財務報告詮釋委員 會)一詮釋第**23**號所得税 不確定性之處理

香港會計準則第12號所得税之詮釋 載列當所得税處理存在不確定性時 應如何應用該準則。實體須釐定不 確定税項處理單獨還是整體評 (視乎何者能更準確預測不確定離 解決方案而定)。實體須評估税處理 解決方案而定)。實體須評估税處理 能接受不確定税項處體 行得税申報符合一致;然而,倘 接果或預期價值法(視乎預期何 太能 更準確預測解決方案而定)將不確定 性 之影響入賬。

本集團需於完成更為詳細之評估後 方能估計有關詮釋對綜合財務報表 之影響。

綜合財務報表附註

For the year ended 31 December 2018 截至二零一八年十二月三十一日止年度

4. SIGNIFICANT ACCOUNTING POLICIES

These consolidated financial statements have been prepared under the historical cost convention, unless mentioned otherwise in the accounting policies below (e.g. investment properties and certain financial instruments that are measured at fair value).

The preparation of financial statements in conformity with HKFRS requires the use of certain critical accounting estimates. It also requires management to exercise its judgement in the process of applying the Group's accounting policies. The areas involving a higher degree of judgement or complexity, or areas where assumptions and estimates are significant to the consolidated financial statements are disclosed in note 5.

The significant accounting policies applied in the preparation of these consolidated financial statements are set out below.

(a) Consolidation

The consolidated financial statements include the financial statements of the Company and its subsidiaries made up to 31 December. Subsidiaries are entities over which the Group has control. The Group controls an entity when it is exposed, or has rights, to variable returns from its involvement with the entity and has the ability to affect those returns through its power over the entity. The Group has power over an entity when the Group has existing rights that give it the current ability to direct the relevant activities, i.e. activities that significantly affect the entity's returns.

When assessing control, the Group considers its potential voting rights as well as potential voting rights held by other parties. A potential voting right is considered only if the holder has the practical ability to exercise that right.

Subsidiaries are consolidated from the date on which control is transferred to the Group. They are de-consolidated from the date the control ceases.

4. 主要會計政策

除下文會計政策(例如按公允值計量之投資 物業及若干金融工具)另有所指外,該等綜 合財務報表乃按歷史成本慣例編製。

編製符合香港財務報告準則之財務報表要 求使用若干重大會計估計,亦要求管理層 在應用本集團會計政策時作出判斷。涉及 高度判斷或複雜性之範疇或對綜合財務報 表產生重要作用之假設和估計的範疇於附 註5披露。

編製該等綜合財務報表所採用之主要會計 政策如下。

(a) 綜合賬目

綜合財務報表包括本公司及其附屬 公司截至十二月三十一日止的財務 報表。附屬公司為本集團對其擁有 控制權之實體。當本集團可以或有 權力透過其權力影響實體之回報及 有能力透過其權力影響實體之回報 即控制該實體。當本集團現有之權 力賦予其有能力指揮有關活動(即對 實體回報有重大影響的活動)即本集 團對該實體有權力。

當評估控制時,本集團考慮其潛在 投票權,以及由其他人士持有的潛 在投票權。潛在投票權只有在其持 有人有行使這一權利的實際能力時 才被考慮。

附屬公司在控制權轉移至本集團之 日起綜合入賬。附屬公司在控制權 終止之日起停止綜合入賬。

For the year ended 31 December 2018 截至二零一八年十二月三十一日止年度

4. SIGNIFICANT ACCOUNTING POLICIES (Continued)

(a) Consolidation (Continued)

The gain or loss on the disposal of a subsidiary that results in a loss of control represents the difference between (i) the fair value of the consideration of the sale plus the fair value of any investment retained in that subsidiary and (ii) the Company's share of the net assets of that subsidiary plus any remaining goodwill and any accumulated foreign currency translation reserve relating to that subsidiary.

Intragroup transactions, balances and unrealised profits are eliminated. Unrealised losses are also eliminated unless the transaction provides evidence of an impairment of the asset transferred. Accounting policies of subsidiaries have been changed where necessary to ensure consistency with the policies adopted by the Group.

Non-controlling interests represent the equity in subsidiaries not attributable, directly or indirectly, to the Company. Non-controlling interests are presented in the consolidated statement of financial position and consolidated statement of changes in equity within equity. Non-controlling interests are presented in the consolidated statement of profit or loss and consolidated statement of profit or loss and other comprehensive income as an allocation of profit or loss and total comprehensive income for the year between the non-controlling shareholders and owners of the Company.

Profit or loss and each component of other comprehensive income are attributed to the owners of the Company and to the non-controlling shareholders even if this results in the non-controlling interests having a deficit balance.

4. 主要會計政策(續)

(a) 綜合賬目(續)

出售附屬公司而導致失去控制權之 盈虧乃指(i)出售代價公允值連同於該 附屬公司任何保留投資公允值與(ii)本 公司應佔該附屬公司淨資產連同與 該附屬公司有關之任何剩餘商譽以 及任何累計外幣匯兑儲備兩者間差 額。

集團內公司間交易、交易所產生的 結餘及未變現溢利予以抵銷。未變 現虧損亦予以抵銷,除非交易有證 據顯示所轉讓資產出現減值。本公 司對附屬公司之會計政策在必要情 況下已予修訂,以確保與本集團所 採納之政策一致。

非控股權益是指並非由本公司直接 或間接擁有的附屬公司權益。非控 股權益在綜合財務狀況表及綜合權 益變動表的權益項目中列示。非控 股權益在綜合損益及其他全面收益 表呈列為本公司非控股股東及擁有 人之年內損益及全面收益總額分配。

溢利或虧損及其他全面收益的各項 目歸屬予本公司擁有人及非控股股 東,即使導致非控股權益結餘出現 虧黜。

綜合財務報表附註

For the year ended 31 December 2018 截至二零一八年十二月三十一日止年度

4. SIGNIFICANT ACCOUNTING POLICIES (Continued)

(a) Consolidation (Continued)

Changes in the Company's ownership interest in a subsidiary that do not result in a loss of control are accounted for as equity transactions (i.e. transactions with owners in their capacity as owners). The carrying amounts of the controlling and non-controlling interests are adjusted to reflect the changes in their relative interests in the subsidiary. Any difference between the amount by which the non-controlling interests are adjusted and the fair value of the consideration paid or received is recognised directly in equity and attributed to the owners of the Company.

In the Company's statement of financial position, an investment in a subsidiary is stated at cost less impairment loss, unless the investment is classified as held for sale (or included in a disposal group that is classified as held for sale).

(b) Business combination and goodwill

The acquisition method is used to account for the acquisition of a subsidiary in a business combination. The consideration transferred in a business combination is measured at the acquisition-date fair value of the assets given, equity instruments issued, liabilities incurred and any contingent consideration. Acquisition-related costs are recognised as expenses in the periods in which the costs are incurred and the services are received. Identifiable assets and liabilities of the subsidiary in the acquisition are measured at their acquisition-date fair values.

The excess of the sum of the consideration transferred over the Group's share of the net fair value of the subsidiary's identifiable assets and liabilities is recorded as goodwill. Any excess of the Group's share of the net fair value of the identifiable assets and liabilities over the sum of the consideration transferred is recognised in consolidated profit or loss as a gain on bargain purchase which is attributed to the Group.

- 4. 主要會計政策(續)
 - (a) 綜合賬目(續)

本公司於一間附屬公司之所有權權 益發生變動並未導致失去控制權, 則按權益交易入賬(即與擁有人以其 擁有人的身份進行的交易)。控股及 非控股權益之賬面值經調整以反映 其於附屬公司相關權益之變動。非 控股權益被調整之金額與已付或已 收代價公允值之間之任何差額須直 接於權益內確認並歸屬於本公司擁 有人。

於本公司財務狀況表中,於附屬公 司投資按成本減減值虧損列賬,除 非投資分類為持作出售(或計入分類 為持作出售之出售組合)。

(b) 業務合併及商譽

本集團採用收購法為業務合併中所 收購之附屬公司列賬。於業務合併 中所轉讓的代價是以所付出的資產 在收購當日之公允值、所發行之股 本工具及所產生之負債以及任何或 然代價計量。收購相關成本於有關 成本產生及獲得服務期間確認為開 支。所收購之附屬公司之可識別資 產及負債,均按其於收購當日之公 允值計量。

所轉讓的代價之總和超出本集團應 佔附屬公司可識別資產及負債之公 允淨值之差額列作商譽。本集團應 佔可識別資產及負債之公允淨值超 出所轉讓的代價之總和之差額則於 綜合損益內確認為本集團應佔之議 價收購收益。

For the year ended 31 December 2018 截至二零一八年十二月三十一日止年度

4. SIGNIFICANT ACCOUNTING POLICIES (Continued)

(b) Business combination and goodwill (Continued)

The non-controlling interests in the subsidiary are initially measured at the non-controlling shareholders' proportionate share of the net fair value of the subsidiary's identifiable assets and liabilities at the acquisition date.

After initial recognition, goodwill is measured at cost less accumulated impairment losses. For the purpose of impairment testing, goodwill acquired in a business combination is allocated to each of the cash-generating units ("CGUs") or groups of CGUs that is expected to benefit from the synergies of the combination. Each unit or group of units to which the goodwill is allocated represents the lowest level within the Group at which the goodwill is monitored for internal management purposes. Goodwill impairment reviews are undertaken annually, or more frequently if events or changes in circumstances indicate a potential impairment. The carrying value of the CGU containing the goodwill is compared to its recoverable amount, which is the higher of value in use and the fair value less costs of disposal. Any impairment is recognised immediately as an expense and is not subsequently reversed.

(c) Foreign currency translation

(i) Functional and presentation currency

Items included in the financial statements of each of the Group's entities are measured using the currency of the primary economic environment in which the entity operates (the "functional currency"). The consolidated financial statements are presented in Hong Kong dollars ("HKD"), which is the Company's functional and presentation currency. **4. 主要會計政策**(續)

(b) 業務合併及商譽(續)

於附屬公司之非控制性權益初步按 非控股股東應佔該附屬公司於收購 當日之可識別資產及負債之公允淨 值比例計算。

於初次確認後, 商譽乃按成本減累 計減值虧損計量。就減值測試而言, 業務合併所獲得之商譽會分配至預 期將受益於合併協同效應之各現金 產生單位(「現金產生單位」)或現金 產生單位組別。商譽所分配之各單 位或單位組別為本集團內就內部管 理目的而監察商譽之最低層次。商 譽每年進行減值檢討,或當有事件 出現或情況改變顯示可能出現減值 時,作出更頻密檢討。含有商譽之現 金產生單位之賬面值與其可收回金 額作比較,可收回金額為使用價值 與公允值減出售成本兩者之較高者。 任何減值實時確認為開支,且其後 不會撥回。

(c) 外幣兑換

(i) 功能及呈列貨幣

本集團各實體之財務報表所包 括之項目,乃按該實體經營所 在之主要經濟環境之貨幣(「功 能貨幣」)計量。綜合財務報表 以港元(「港元」,本公司之功 能和呈列貨幣)呈列。

4.

綜合財務報表附註

For the year ended 31 December 2018 截至二零一八年十二月三十一日止年度

4. SIGNIFICANT ACCOUNTING POLICIES (Continued)

(c) Foreign currency translation (Continued)

- 主要會計政策(續)
- (ii) Transactions and balances in each entity's financial statements

Transactions in foreign currencies are translated into the functional currency on initial recognition using the exchange rates prevailing on the transaction dates. Monetary assets and liabilities in foreign currencies are translated at the exchange rates at the end of each reporting period. Gains and losses resulting from this translation policy are recognised in profit or loss.

Non-monetary items that are measured at fair value in foreign currencies are translated using the exchange rates at the dates when the fair values are determined.

When a gain or loss on a non-monetary item is recognised in other comprehensive income, any exchange component of that gain or loss is recognised in other comprehensive income. When a gain or loss on a non-monetary item is recognised in profit or loss, any exchange component of that gain or loss is recognised in profit or loss.

- (c) 外幣兑換(續)
 - (ii)
 各實體財務報表之交易及

 結餘

外幣交易於首次確認時按交易 日之現行匯率兑換為功能貨 幣。以外幣列值之貨幣性資產 和負債均按各報告期結束時之 匯率兑換。按此兑換政策產生 的盈虧在損益中確認。

按公允值計量的外幣非貨幣性 項目按照釐定公允值當日的匯 率兑换。

倘非貨幣性項目的盈虧於其他 全面收益確認,則該盈虧之匯 兑部分亦會於其他全面收益中 確認。倘非貨幣性項目的盈虧 於損益確認,則該盈虧之匯兑 部分會於損益中確認。

For the year ended 31 December 2018 截至二零一八年十二月三十一日止年度

4. SIGNIFICANT ACCOUNTING POLICIES (Continued)

(c) Foreign currency translation (Continued)

(iii) Translation on consolidation

The results and financial position of all the Group entities that have a functional currency different from the Company's presentation currency are translated into the Company's presentation currency as follows:

- Assets and liabilities for each statement of financial position presented are translated at the closing rate at the date of that statement of financial position;
- Income and expenses are translated at average exchange rates for the period (unless this average is not a reasonable approximation of the cumulative effect of the rates prevailing on the transaction dates, in which case income and expenses are translated at the exchange rates on the transaction dates); and
- All resulting exchange differences are recognised in other comprehensive income and accumulated in the foreign currency translation reserve.

On consolidation, exchange differences arising from the translation of monetary items that form part of the net investment in foreign entities are recognised in other comprehensive income and accumulated in the foreign currency translation reserve. When a foreign operation is sold, such exchange differences are reclassified to consolidated profit or loss as part of the gain or loss on disposal.

Goodwill and fair value adjustments arising on the acquisition of a foreign entity are treated as assets and liabilities of the foreign entity and translated at the closing rate.

- 4. 主要會計政策(續)
 - (c) 外幣兑換(續)
 - (iii) 綜合賬目的兑換

本集團所有實體如持有與本公 司呈列貨幣不同之功能貨幣, 其業績及財務狀況均按以下方 式兑換為本公司的呈列貨幣:

- · 各財務狀況表呈列之資 產與負債均按該財務狀 況表日期之收市匯率兑 換;
- 期內收入和支出均按照
 平均匯率兑換(若此平
 均匯率未能合理反映各
 交易日匯率所帶來之累
 計影響,在此情況下,
 收入和支出則按照交易
 日之匯率兑換);及
- 所有匯兑差額均於其他
 全面收益內確認,並於
 外幣匯兑儲備中累計。

在綜合賬目時,兑換構成海外 公司投資淨額部分之貨幣性項 目產生之匯兑差額於其他全 面收益內確認,並於外幣匯兑 儲備中累計。當出售海外業務 時,此部分匯兑差額將於綜合 損益中重新分類為出售盈虧之 一部分。

收購海外公司所產生的商譽及 公允值調整被視作該海外公司 之資產及負債,並按收盤匯率 予以換算。

綜合財務報表附註

For the year ended 31 December 2018 截至二零一八年十二月三十一日止年度

4. SIGNIFICANT ACCOUNTING POLICIES (Continued)

(d) Property, plant and equipment

Property, plant and equipment held for use in the production or supply of goods or services, or for administrative purposes, are stated in the consolidated statement of financial position at cost, less subsequent accumulated depreciation and subsequent accumulated impairment losses, if any.

Subsequent costs are included in the asset's carrying amount or recognised as a separate asset, as appropriate, only when it is probable that future economic benefits associated with the item will flow to the Group and the cost of the item can be measured reliably. All other repairs and maintenance are recognised in profit or loss during the period in which they are incurred.

Depreciation of property, plant and equipment is calculated at rates sufficient to write off their cost less their residual values over the estimated useful lives on a straight-line basis. The principal annual rates are as follows:

Leasehold improvement	2–5 years
Plant and machinery	10 years
Furniture, fixtures and equipment	2–5 years
Motor vehicles	5 years

The residual values, useful lives and depreciation method are reviewed and adjusted, if appropriate, at the end of each reporting period.

Construction in progress represents plant and equipment pending installation, and is stated at cost less impairment losses. Depreciation begins when the relevant assets are available for use.

The gain or loss on disposal of property, plant and equipment is the difference between the net sales proceeds and the carrying amount of the relevant asset, and is recognised in profit or loss.

- **4. 主要會計政策**(續)
 - (d) 物業、廠房及設備

綜合財務狀況表所列,持作生產或 供應貨品或服務,或作行政用途之 物業、廠房及設備以成本值減其後 累計折舊及其後累計減值虧損(如有) 列賬。

其後的成本計入資產賬面值內,或 僅當與該項目相關之未來經濟利益 很可能流入本集團且該項目成本能 可靠計量時,可被確認為一項獨立 資產(如適用)。其他的所有維修及 保養費用均於其產生期間於損益確 認。

物業、廠房及設備乃以直線法於估 計可使用年期內按足以撇銷其成本 減其剩餘價值之比率計算折舊。主 要年率如下:

租賃裝修	2-5年
廠房及機械	10年
傢俬、裝置及設備	2-5年
車輛	5年

剩餘價值、可使用年期及折舊方法 將於每個報告期結束時予以檢討及 調整(如適用)。

在建工程指待安裝的廠房及設備, 以成本值減減值虧損列賬。相關資 產於可供使用時開始折舊。

出售物業、廠房及設備之盈虧指出 售相關資產所得款項淨額與其賬面 值之差額,於損益中確認。

For the year ended 31 December 2018 截至二零一八年十二月三十一日止年度

4. SIGNIFICANT ACCOUNTING POLICIES (Continued)

(e) Investment properties

Investment properties are land and/or buildings held to earn rentals and/or for capital appreciation. An investment property is measured initially at its cost including all direct costs attributable to the property.

After initial recognition, the investment property is stated at its fair value. Gains or losses arising from changes in fair value of the investment property are recognised in profit or loss for the period in which they arise.

The gain or loss on disposal of an investment property is the difference between the net sales proceeds and the carrying amount of the property and is recognised in profit or loss.

(f) Operating leases

(i) The Group as lessee

Leases that do not substantially transfer to the Group all the risks and rewards of ownership of assets are accounted for as operating leases. Lease payments (net of any incentives received from the lessor) are recognised as an expense on a straight-line basis over the lease term.

(ii) The Group as lessor

Leases that do not substantially transfer to the lessees all the risks and rewards of ownership of assets are accounted for as operating leases. Rental income from operating leases is recognised on a straight-line basis over the term of the relevant lease.

4. 主要會計政策(續)

(e) 投資物業

投資物業指為賺取租金收入及/或 資本增值而持有之土地及/或樓宇。 投資物業初步按其成本(包括該物業 所有直接成本)計量。

於初步確認後,投資物業乃按公允 值列賬。投資物業公允值變動產生 之收益或虧損於產生期間在損益內 確認。

出售投資物業之盈虧是指出售所得 款項淨額與該物業賬面值之間的差 額,於損益內確認。

(f) 經營租賃

(i) 本集團作為承租人

資產擁有權的所有風險及回報 並無絕大部分轉讓予本集團的 租賃列作經營租賃。租賃款項 (經扣除自出租人獲得之任何 優惠)於租賃期內以直線法確 認為開支。

(ii) 本集團作為出租人

資產擁有權的所有風險及回報 並無絕大部分轉讓予承租人的 租賃列作經營租賃。經營租賃 的租金收入於相關租賃期內以 直線法確認。

綜合財務報表附註

For the year ended 31 December 2018 截至二零一八年十二月三十一日止年度

4. SIGNIFICANT ACCOUNTING POLICIES (Continued)

(g) Intangible assets

Intangible assets with indefinite useful lives that are acquired separately are carried at cost less any subsequent accumulated impairment losses.

Game intellectual properties and licences and game software acquired separately are stated at cost less accumulated amortisation and impairment losses. Amortisation is calculated on a straight-line basis over their estimated useful lives of 2 to 3 years.

(h) Inventories

Inventories are stated at the lower of cost and net realisable value. Cost is determined using the weighted average basis. The cost of finished goods and work in progress comprises raw materials, direct labour and an appropriate proportion of all production overhead expenditure, and where appropriate, subcontracting charges. Net realisable value is the estimated selling price in the ordinary course of business, less the estimated costs of completion and the estimated costs necessary to make the sale.

(i) Recognition and derecognition of financial instruments

Financial assets and financial liabilities are recognised in the consolidated statement of financial position when the Group entity becomes a party to the contractual provisions of the instruments.

Financial assets and financial liabilities are initially measured at fair value. Transaction costs that are directly attributable to the acquisition or issue of financial assets and financial liabilities (other than financial assets and financial liabilities at FVTPL) are added to or deducted from the fair value of the financial assets or financial liabilities, as appropriate, on initial recognition. Transaction costs directly attributable to the acquisition of financial assets or financial liabilities at fair value through profit or loss are recognised immediately in profit or loss.

4. 主要會計政策(續)

(g) 無形資產

單獨收購且具備無限可使用年期的 無形資產按成本減任何其後累計減 值虧損入賬。

單獨收購的遊戲知識產權及牌照以 及遊戲軟件按成本減累計攤銷及減 值虧損列賬。攤銷按其2至3年的估 計可使用年限以直線法計算。

(h) 存貨

存貨以成本值及可變現淨值兩者間 之較低者列賬。成本乃基於加權平均 數釐定。製成品及在製品成本包括 原材料、直接勞工及適當比例的所 有生產間接開支及分判承包費用(如 適用)。可變現淨值為日常業務過程 中的估計銷售價格減估計完成成本 值及估計促成銷售所需的成本值。

(i) 確認及解除確認金融工具

倘本集團成為工具合約條文的一方, 則金融資產及金融負債於綜合財務 狀況表中確認。

金融資產及金融負債初始按公允值 計量。收購或發行金融資產及金融 負債(按公允值計入損益的金融資產 及金融負債除外)的直接相關交易成 本於初始確認時計入或扣除自金融 資產或金融負債的公允值(視適用情 況而定)。收購按公允值計入損益的 金融資產或金融負債的直接應佔交 易成本於損益直接確認。

For the year ended 31 December 2018 截至二零一八年十二月三十一日止年度

4. SIGNIFICANT ACCOUNTING POLICIES (Continued)

(i) Recognition and derecognition of financial instruments (Continued)

The Group derecognises a financial asset only when the contractual rights to the cash flows from the asset expire, or when it transfers the financial asset and substantially all the risks and rewards of ownership of the asset to another entity. If the Group neither transfers nor retains substantially all the risks and rewards of ownership and continues to control the transferred asset, the Group recognises its retained interest in the asset and an associated liability for amounts it may have to pay. If the Group retains substantially all the risks and rewards of ownership of a transferred financial asset, the Group continues to recognise the financial asset and also recognises a collateralised borrowing for the proceeds received.

The Group derecognises financial liabilities when, and only when, the Group's obligations are discharged, cancelled or have expired. The difference between the carrying amount of the financial liability derecognised and the consideration paid and payable, including any non-cash assets transferred or liabilities assumed, is recognised in profit or loss.

- **4. 主要會計政策**(續)
 - (i) 確認及解除確認金融工具(續)

本集團於且僅於本集團的責任獲解 除、取消或屆滿時取消確認金融負 債。已取消確認的金融負債賬面值 與已付及應付代價(包括任何已轉讓 的非現金資產或已承擔的負債)間的 差額於損益中確認。

綜合財務報表附註

For the year ended 31 December 2018 截至二零一八年十二月三十一日止年度

4. SIGNIFICANT ACCOUNTING POLICIES (Continued)

(j) Financial assets

All regular way purchases or sales of financial assets are recognised and derecognised on a trade date basis. Regular way purchases or sales are purchases or sales of financial assets that require delivery of assets within the time frame established by regulation or convention in the marketplace. All recognised financial assets are measured subsequently in their entirety at either amortised cost or fair value, depending on the classification of the financial assets.

Debt investments

Debt investments held by the Group are classified into one of the following measurement categories:

- amortised cost, if the investment is held for the collection of contractual cash flows which represent solely payments of principal and interest. Interest income from the investment is calculated using the effective interest method.
- FVTOCI recycling, if the contractual cash flows of the investment comprise solely payments of principal and interest and the investment is held within a business model whose objective is achieved by both the collection of contractual cash flows and sale. Changes in fair value are recognised in other comprehensive income, except for the recognition in profit or loss of expected credit losses, interest income (calculated using the effective interest method) and foreign exchange gains and losses. When the investment is derecognised, the amount accumulated in other comprehensive income is recycled from equity to profit or loss.
- FVTPL if the investment does not meet the criteria for being measured at amortised cost or FVTOCI (recycling). Changes in the fair value of the investment (including interest) are recognised in profit or loss.

4. 主要會計政策(續)

(j) 金融資產

所有以正規途徑購入或銷售之金融 資產乃按交易日期基準確認及取消 確認。正規途徑購入或銷售乃按市 場法規或慣例所確定之時間框架內 交付資產之金融資產購入或銷售。 所有已確認的金融資產均按攤銷成 本或公允值進行後續計量,具體取 決於該金融資產的分類。

債務投資

本集團持有的債務投資歸入以下其 中一個計量類別:

- 按攤銷成本,倘持有投資的目 的為收取合約現金流量,即純 粹為支付本金及利息。投資所 得利息收入乃使用實際利率法 計算。
 - 按公允值計入其他全面收益 (可劃轉),倘投資的合約現金 流量僅包括本金及利息付款, 且投資乃於其目的為同時收取 合約現金流量及出售的業務模 式中持有。公允價值變動於其 他全面收益確認,惟預期信貸 虧損、利息收入(使用實際利 率法計算)及匯兑收益及虧損 於損益確認。當投資被取消確 認,於其他全面收益累計的金 額從權益劃轉至損益。
- 按公允值計入損益,倘投資不
 符合按攤銷成本計量或按公允
 值計入其他全面收益(可劃轉)
 的標準。投資的公允值變動
 (包括利息)於損益確認。

For the year ended 31 December 2018 截至二零一八年十二月三十一日止年度

4. SIGNIFICANT ACCOUNTING POLICIES (Continued)

(j) Financial assets (Continued)

Equity investments

An investment in equity securities is classified as FVTPL unless the equity investment is not held for trading purposes and on initial recognition of the investment the Group makes an election to designate the investment at FVTOCI (non-recycling) such that subsequent changes in fair value are recognised in other comprehensive income. Such elections are made on an instrument-by-instrument basis, but may only be made if the investment meets the definition of equity from the issuer's perspective. Where such an election is made, the amount accumulated in other comprehensive income remains in the fair value reserve (non-recycling) until the investment is disposed of. At the time of disposal, the amount accumulated in the fair value reserve (non-recycling) is transferred to retained earnings. It is not recycled through profit or loss. Dividends from an investment in equity securities, irrespective of whether classified as at FVTPL or FVTOCI, are recognised in profit or loss as other income.

Policy prior to 1 January 2018

Investments in securities held for trading were classified as financial assets measured at FVTPL. Any attributable transaction costs were recognised in profit or loss as incurred. At the end of each reporting period the fair value was remeasured, with any resultant gain or loss being recognised in profit or loss.

Dated debt securities that the group had the positive ability and intention to hold to maturity were classified as held-to-maturity securities. Held-to-maturity securities were stated at amortised cost.

- **4. 主要會計政策**(續)
 - (j) 金融資產(續)

股本投資

於股本證券的投資分類為按公允值 計入損益,除非股本投資並非持作 買賣用途,且於初次確認投資時,本 集團選擇指定投資為按公允值計入 其他全面收益(不可劃轉),以致公 允值的後續變動於其他全面收益確 認。有關選擇乃按工具個別作出,惟 僅當發行人認為投資符合權益定義 時方可作出。於作出有關選擇後,於 其他全面收益累計的金額繼續保留 於公允值儲備(不可劃轉),直至投 資被出售為止。出售時,於公允值儲 備(不可劃轉)累計的金額轉撥至保 留盈利,而非透過損益賬劃轉。於股 本證券的投資股息,無論歸類為按 公允值計入損益或按公允值計入其 他全面收益,均於損益中確認為其 他收入。

於二零一八年一月一日前的政策

於持作買賣證券的投資分類為按公 允值計入損益計量的金融資產。任 何應佔交易成本於發生時在損益內 確認。公允值於各報告期結束時重 新計量,而任何因此產生的收益或 虧損均於損益內確認。

本集團有能力及意願持有至到期日 的定期債務證券歸類為持有至到期 的證券。持有至到期的證券按攤銷 成本列賬。

綜合財務報表附註

For the year ended 31 December 2018 截至二零一八年十二月三十一日止年度

4. SIGNIFICANT ACCOUNTING POLICIES (Continued)

(j) Financial assets (Continued)

Equity investments (Continued)

Policy prior to 1 January 2018 (Continued)

Investments which did not fall into any of the above categories were classified as available-for-sale financial assets. At the end of each reporting period the fair value was remeasured, with any resultant gain or loss being recognised in other comprehensive income and accumulated separately in equity in the fair value reserve (recycling). Dividend income from equity investments and interest income from debt securities calculated using the effective interest method were recognised in profit or loss respectively. Foreign exchange gains and losses arising from debt securities were also recognised in profit or loss. When the investments were derecognised or impaired, the cumulative gain or loss recognised in equity was reclassified to profit or loss.

(k) Loan receivables

Loan receivables are loans granted to customers in the ordinary course of business. If collection of loan receivables is expected in one year or less, they are classified as current assets. If not, they are presented as non-current assets.

Loan receivables are recognised initially at fair value and subsequently measured at amortised cost using the effective interest method, less allowance for impairment.

- 4. 主要會計政策(續)
 - (j) 金融資產(續)

股本投資(續)

於二零一八年一月一日前的政策(續)

(k) 應收貸款

應收貸款為在日常業務過程中向客 戶發放的貸款。倘預期於一年或以內 收回應收貸款,則分類為流動資產。 倘非如此,則呈列為非流動資產。

應收貸款乃初步按公允值確認,其 後採用實際利率法按攤銷成本,減 去減值撥備計量。

For the year ended 31 December 2018 截至二零一八年十二月三十一日止年度

4. SIGNIFICANT ACCOUNTING POLICIES (Continued)

(I) Trade and other receivables

A receivable is recognised when the group has an unconditional right to receive consideration. A right to receive consideration is unconditional if only the passage of time is required before payment of that consideration is due. If revenue has been recognised before the group has an unconditional right to receive consideration, the amount is presented as a contract asset.

Receivables are stated at amortised cost using the effective interest method less allowance for credit losses.

(m) Cash and cash equivalents

Cash and cash equivalents comprise cash at bank and on hand, demand deposits with banks and other financial institutions, and short-term highly liquid investments which are readily convertible into known amounts of cash and subject to an insignificant risk of change in value. Bank overdrafts which are repayable on demand and form an integral part of the Group's cash management are also included as a component of cash and cash equivalents for the purpose of the consolidated cash flow statement. Cash and cash equivalents are assessed for expected credit losses ("ECL"). 主要會計政策(續)

4.

(I) 應收貿易賬款及其他應收款項

應收款項於本集團具有無條件權利 收取代價時確認。倘代價到期付款 前僅需待時間推移,則收取代價之 權利為無條件。倘收益於本集團具 有無條件權利收取代價前已予確認, 則該款項以合約資產呈列。

應收款項採用實際利息法按攤銷成 本扣除信貸虧損撥備列賬。

(m) 現金及現金等值物

現金及現金等值物包括銀行存款及 手頭現金、銀行及其他金融機構的 活期存款以及短期高流動性投資(可 隨時轉換為已知數額的現金且價值 變動的風險不高)。就綜合現金流量 表而言,現金及現金等值物亦包括 須於要求時償還及屬於本集團現金 管理組成部分的銀行透支。現金及 現金等值物須評估預期信貸虧損。

綜合財務報表附註

For the year ended 31 December 2018 截至二零一八年十二月三十一日止年度

4. SIGNIFICANT ACCOUNTING POLICIES (Continued)

(n) Financial liabilities and equity instruments

- **4. 主要會計政策**(續)
- Financial liabilities and equity instruments are classified according to the substance of the contractual arrangements entered into and the definitions of a financial liability and an equity instrument under HKFRSs. An equity instrument is any contract that evidences a residual interest in the assets of the Group after deducting all of its liabilities. The accounting policies adopted for specific financial liabilities and equity instruments are set out below:

Borrowings

Borrowings are recognised initially at fair value, net of transaction costs incurred, and subsequently measured at amortised cost using the effective interest method.

Borrowings are classified as current liabilities unless the Group has an unconditional right to defer settlement of the liability for at least 12 months after the reporting period.

Trade and other payables

Trade and other payables are recognised initially at their fair value and subsequently measured at amortised cost using the effective interest method unless the effect of discounting would be immaterial, in which case they are stated at cost.

Equity instruments

An equity instrument is any contract that evidence a residual interest in the assets of an entity after deducting all of its liabilities. Equity instruments issued by the Company are recorded at the proceeds received, net of direct issue costs.

- (n) 金融負債及權益工具
 - 金融負債及權益工具按所訂立的合約安排內容及香港財務報告準則有 關金融負債及權益工具的定義分類。 權益工具為本集團在扣除所有負債 後的資產中證明擁有剩餘權益的任 何合約。就特定金融負債及權益工 具所採納的會計政策載列如下:

借貸

借貸乃初步按公允值扣除所產生的 交易成本確認入賬,其後以實際利 率法按攤銷成本計量。

除非本集團有無條件權利延遲清償 負債至報告期後至少12個月,否則 借貸分類為流動負債。

應付貿易賬款及其他應付款項

應付貿易賬款及其他應付款項乃初 步按其公允值確認,其後以實際利 率法按攤銷成本計量,惟倘折現影 響並不重大,則以成本值列賬。

權益工具

權益工具是證明實體資產於扣除其 所有負債後之剩餘權益之任何合約。 由本公司發行的權益工具按已收取 所得款項扣除直接發行成本入賬。

For the year ended 31 December 2018 截至二零一八年十二月三十一日止年度

4. SIGNIFICANT ACCOUNTING POLICIES (Continued)

(o) Revenue recognition

Revenue is recognised when control over a product or service is transferred to the customer, at the amount of promised consideration to which the Group is expected to be entitled, excluding those amounts collected on behalf of third parties. Revenue excludes value added tax or other sales taxes and is after deduction of any trade discounts.

Revenue from the manufacturing and sales of stainless steel furnishings products

Revenue from the manufacturing and sales of stainless steel furnishings products is recognised when control of the goods has transferred, being when the goods have been shipped to the customers' specific location (delivery). Following delivery, the customers has full discretion over the manner of distribution and price to sell the goods, has the primary responsibility when on selling the goods and bears the risks of obsolescence and loss in relation to the goods. A receivable is recognised by the Group when the goods are delivered to the customers as this represents the point in time at which the right to consideration becomes unconditional, as only the passage of time is required before payment is due.

Revenue from Mobile games business

(a) Game publishing service revenue

The Group is a publisher of mobile games developed by third-party game developers. The Group licenses online games from game developers and earns game publishing service revenue by making a localized version of the licensed games and publishing them to the game players through distribution platforms, include online application stores (such as Google Play installed in mobile telecommunications devices), web-based and mobile game portals in certain countries and regions (collectively referred to as "Platforms"), including the Group's websites.

The games licensed to the Group are operated under a free-to-play model whereby game players can play the games free of charge and are charged for the purchase of virtual tokens or other virtual items via payment channels, such as the various mobile carriers and third party internet payment systems (collectively referred to as "payment channels").

主要會計政策(續)

4.

- (o) 收益確認
 - 收益在產品或服務控制權按本集團 預期有權獲取的約定代價金額(不包 括代表第三方收取的該等金額)轉讓 予客戶時確認。收益不包括增值税 或其他銷售税,並經扣減任何貿易 折讓。

來自不鏽鋼傢俱產品的生產及 銷售收益

當不鏽鋼傢俱產品的控制權已轉移, 即產品已運送到指定地點(交付)時, 確認產品的生產及銷售收益。交付 後,客戶可全權決定產品的分銷方 式及銷售價格,並承擔轉售商品之 主要責任及商品報廢及損失之風險。 本集團於貨物已交付予客戶時確認 應收款項,原因是代價於到期付款 前僅需待時間推移,而收取代價之 權利為無條件。

來自手機遊戲業務的收益

(a) 遊戲發行服務收益

本集團為手機遊戲發行商,發 行由第三方遊戲開發商開發 的線上及手機遊戲。本集團特 許經營遊戲開發商的線上遊 戲,並製作該等授權遊戲的本 土化版本及透過分銷平台(包 括網上應用程式商店(如安裝 在移動電信設備中的Google Play)、若干國家及地區的網 頁及移動遊戲門戶網站(統稱 為[平台],包括本集團網站)) 發行予遊戲玩家,由此賺取遊 戲發行服務收益。

本集團獲授權的遊戲乃以免費 任玩模式經營,據此,遊戲玩 家可以免費任玩遊戲及在購買 虛擬代幣或其他虛擬物品時透 過付款渠道(如各種移動營運 商及第三方互聯網支付系統 (統稱為「付款渠道」))支付費 用。

綜合財務報表附註

For the year ended 31 December 2018 截至二零一八年十二月三十一日止年度

4. SIGNIFICANT ACCOUNTING POLICIES (Continued) 4. 主要會計政策(續) Revenue recognition (Continued) 收益確認(續) **(**0**) (**0**) Revenue from Mobile games business 來自手機遊戲業務的收益**(續) (Continued) (a) Game publishing service revenue (Continued) 遊戲發行服務收益(續) (a)

(i) Principal Agent Consideration

> Proceeds earned from selling virtual tokens and other virtual items are shared between the Group and game developers, with the amount paid to game developers generally calculated based on face value of virtual tokens or other virtual items determined by game developers, after deducting certain deductible fees, multiplied by a predetermined percentage for each game. The deductible fees are predetermined and negotiated game by game, including the fees paid to the payment channels and the Platforms, as well as the credit allowable for deduction for each game.

> During the year ended 31 December 2018 there were game license arrangements under which the Group takes primary responsibilities of game operation, including determining Platforms and payment channels, providing customer services, hosting game servers, if needed, and controlling game and services specifications and pricing during the license period. Under this type of game license arrangement, the Group considered itself as a principal in this arrangement. Accordingly, the Group records the mobile game revenue from these thirdparty licensed game on a gross basis. Commission fees paid to Platforms and payment channels and amortisation of license fees paid to third-party game developer are recorded as cost of revenues.

- - 主要代理代價 (i)

透過銷售虛擬代幣及其 他虛擬物品賺取的所得 款項由本集團與遊戲開 發商分攤,而支付予遊 戲開發商的金額一般根 據遊戲開發商釐定的虛 擬代幣或其他虛擬物品 的面值計算,經扣除一 定的可抵扣費用,再乘 以為各個遊戲預先釐定 的百分比。可抵扣費用 為預先釐定並按遊戲逐 一進行協商,包括支付 予付款渠道及平台的費 用以及就各個遊戲可扣 除的抵免額。

截至二零一八年十二月 三十一日止年度,曾有 若干遊戲版權安排,據 此本集團承擔於許可期 間遊戲營運(包括釐定 平台及付款渠道)、提 供客戶服務、託管遊戲 伺服器(如需要),以及 控制遊戲及服務規格和 定價的主要責任。根據 此類遊戲版權安排,本 集團視本身為該安排的 主事人。故此,本集團 以總額基準記錄來自該 等第三方版權遊戲的手 機遊戲收益。向平台及 付款渠道支付的佣金費 用及向第三方遊戲開發 商支付的版權費攤銷, 則記錄為收益成本。

綜合財務報表附註

For the year ended 31 December 2018 截至二零一八年十二月三十一日止年度

4. SIGNIFICANT ACCOUNTING POLICIES (Continued)

- (o) Revenue recognition (Continued)
 - **Revenue from Mobile games business** (Continued)
 - (a) Game publishing service revenue (Continued)
 - (ii) Timing of revenue recognition

For the purposes of determining when services have been provided to the respective players, the Group has distinguished between consumable virtual items and durable virtual items:

- Consumable virtual items represent items that are extinguished after consumption in the form of fixed charges levied on each round of games played. The paying players will not continue to benefit from the virtual items thereafter. Revenue is recognised when the items are consumed.
- Durable virtual items represent items that are accessible and beneficial to paying players over an extended period of time. Revenue is recognised ratably over the average life of durable virtual items for the applicable game, which the Group makes best estimates to be average playing period of paying players ("Player Relationship Period").

- **4. 主要會計政策**(續)
 - (o) 收益確認(續) 來自手機遊戲業務的收益(續)
 - (a) 遊戲發行服務收益(續)
 - (ii) 收益確認時間

為確定向各玩家提供服 務的時間,本集團已就 消耗類虛擬物品及耐用 類虛擬物品進行區分:

綜合財務報表附註

For the year ended 31 December 2018 截至二零一八年十二月三十一日止年度

4. SIGNIFICANT ACCOUNTING POLICIES (Continued)

(o) Revenue recognition (Continued)

- **4. 主要會計政策**(續)
 - (o) 收益確認(續)
- **Revenue from Mobile games business** (Continued)
- (a) Game publishing service revenue (Continued)
 - (ii) Timing of revenue recognition (Continued)

The Group estimates the Player Relationship Period on a game-by-game basis and reassesses such periods semiannually. If there is insufficient data to determine the Player Relationship Period, such as in the case of a newly launched game, it estimates the Player Relationship Period based on other similar types of games developed by the Group or by third-party developers until the new game establishes its own patterns and history. The Group considers the games profile, target audience, and its appeal to players of different demographics groups in estimating the Player Relationship Period.

If the Group does not have the ability to differentiate revenue attributable to durable virtual items from consumable virtual items for a specific game, the Group recognises revenue from both durable and consumable virtual items for that game ratably over the Player Relationship Period.

- 7 收益唯心(領)

 來自手機遊戲業務的收益(續)

 - (a) 遊戲發行服務收益(續)
 - (ii) 收益確認時間(續)

倘本集團無法就特定遊 戲從消耗類虛擬物品中 區分耐用類虛擬物品的 應佔收益,則本集團會 於玩家關係期內按比例 確認該遊戲來自耐用及 消耗類虛擬物品的收 益。

綜合財務報表附註

For the year ended 31 December 2018 截至二零一八年十二月三十一日止年度

4. SIGNIFICANT ACCOUNTING POLICIES (Continued)

(o) Revenue recognition (Continued)

- **Revenue from Mobile games business** (Continued)
- (b) Royalty income

The Group receives royalty income from thirdparty licensee in exchange for the exclusive operation of the Group's licensed games in certain region. The royalty fee includes a monthly minimum fee and an additional fee during the contracted license period, which is determined based on an agreed percentage of sales of the licensee when it exceeds the monthly minimum fee in that month. The monthly minimum fee is recognised ratably over the contracted license period. The additional fee is recognised when the actual agreed percentage of sales of the licensee exceeds the agreed monthly minimum fee in that month.

Interest income is recognised as it accrues using the effective interest method. For financial assets measured at amortised cost or FVTOCI (recycling) that are not credit-impaired, the effective interest rate is applied to the gross carrying amount of the asset. For credit impaired financial assets, the effective interest rate is applied to the amortised cost (i.e. gross carrying amount net of loss allowance) of the asset.

Rental income is recognised on a straight-line basis over the lease term.

- **4. 主要會計政策**(續)
 - (o) 收益確認(續) 來自手機遊戲業務的收益(續)
 - (b) 專利權費收入

本集團自獲授權第三方收取專 利權費收入,以交換取得於若 干地區獨家運營本集團的授 權遊戲。專利權費包括每月最 低費用及合約授權期間的額外 費用,倘其於當月超過每月 低費用,則額外費用根據獲許 可人之銷售額的協定百分比於當月超過協定 每月最低費用時確認。

利息收入於應計提時採用實際利率 法確認。就按經攤銷成本計量或按 公允值計入其他全面收益(可劃轉) 且並無存在信貸減值的金融資產而 言,按資產的賬面原值採用實際利 率。就存在信貸減值的金融資產而 言,資產的經攤銷成本(即賬面值總 額扣除虧損撥備)採用實際利率。

租金收入採用直線法按租期確認。

綜合財務報表附註

For the year ended 31 December 2018 截至二零一八年十二月三十一日止年度

4. SIGNIFICANT ACCOUNTING POLICIES (Continued)

(o) Revenue recognition (Continued)

Policy prior to 1 January 2018

Revenue is recognised when the amount of revenue can be reliably measured; when it is probable that future economic benefits will flow to the Group when specific criteria have been met for each of the Group's activities.

Revenue from the sales of manufactured goods is recognised on the transfer of significant risks and rewards of ownership, which generally coincides with the time when the goods are delivered and the title has passed to the customers.

Interest income is recognised on a time-proportion basis using the effective interest method.

Dividend income is recognised when the shareholders' rights to receive payment are established.

Rental income is recognised on a straight-line basis over the lease term.

- **4. 主要會計政策**(續)
 - (o) 收益確認(續)

於二零一八年一月一日前的政策

收益於本集團的各項業務符合指定 標準,未來經濟利益很可能流入本 集團,而收益數額能可靠計量時予 以確認。

製成品之銷售收益在擁有權之大部 分風險及回報轉移時,通常亦即為 貨品付運及所有權轉讓予客戶時予 以確認。

利息收入按時間比例基準使用實際 利率法確認。

股息收入乃於確立股東收款權利時 確認。

租金收入於租期內按直線法確認。

For the year ended 31 December 2018 截至二零一八年十二月三十一日止年度

4. SIGNIFICANT ACCOUNTING POLICIES (Continued)

(p) Employee benefits

(i) Employee leave entitlements

Employee entitlements to annual leave and long service leave are recognised when they accrue to employees. A provision is made for the estimated liability for annual leave and long service leave as a result of services rendered by employees up to the end of the reporting period.

Employee entitlements to sick leave and maternity leave are not recognised until the time of leave.

The Group operates various post-employment schemes, including both defined benefit and defined contribution pension plans.

(ii) Pension obligations

The Group contributes to defined contribution retirement schemes which are available to all employees. Contributions to the schemes by the Group and employees are calculated as a percentage of employees' basic salaries. The retirement benefit scheme cost charged to profit or loss represents contributions payable by the Group to the funds.

For the defined benefit retirement plans, the liability (asset) recognised in the consolidated statement of financial position is the present value of the defined benefit obligation less the fair value of plan assets. When there is a surplus in a defined benefit plan, the net defined benefit asset is measured at the lower of the surplus in the defined benefit plan and the asset ceiling. The defined benefit obligation is calculated annually by independent actuaries using the projected unit credit method. The present value of the defined benefit obligation is determined by discounting the estimated future cash outflows using interest rates of high-quality corporate bonds that are denominated in the currency in which the benefits will be paid, and that have terms to maturity approximating the terms of the related pension obligation. If there is no deep market in such bonds, the market rates on government bonds are used.

主要會計政策(續)

4.

- (p) 僱員福利
 - (i) 僱員可享假期

僱員可享年假及長期服務休假 在僱員應該享有時確認。本集 團為截至報告期結束時僱員已 提供之服務而產生之年假及長 期服務休假之估計負債作出撥 備。

僱員可享病假及產假在僱員正 式休假時予以確認。

本集團設有多項離職計劃,包括定 額福利計劃及定額供款退休金計劃。

(ii) 退休金責任

本集團向定額供款退休金計 劃供款,所有僱員均可參與。 本集團與僱員之計劃供款按僱 員基本薪金之百分比計算。在 損益內支銷之退休福利計劃成 本指本集團應向基金支付之供 款。

於綜合財務狀況表就定額福利 退休金計劃確認的負債(資產) 為定額福利承擔現值減計劃資 產的公允值。如定額福利計劃 有盈餘,則定額福利資產淨額 按定額福利計劃盈餘與資產上 限之間的較低者計量。定額福 利承擔每年由獨立精算師採用 預期單位信貸法計算。定額福 利承擔的現值通過採用優質公 司債券的息率貼現估計未來現 金流出量釐定,該等債券乃以 將予支付福利的貨幣計值,且 屆滿年期與相關退休金承擔的 年期相若。倘有關債券並無交 投活躍的市場,則採用政府債 券的市場息率。

綜合財務報表附註

For the year ended 31 December 2018 截至二零一八年十二月三十一日止年度

4. SIGNIFICANT ACCOUNTING POLICIES (Continued)

(p) Employee benefits (Continued)

(ii) Pension obligations (Continued)

Remeasurements of the net defined benefit liability (asset) — which include actuarial gains and losses, the return on plan assets (excluding amounts included in net interest on the net defined benefit liability (asset)), and any change in the effect of the asset ceiling (excluding amounts included in net interest on the net defined benefit liability (asset)) — are recognised in other comprehensive income in the period in which they arise and will not be reclassified to profit or loss. Service costs and net interest on the net defined benefit liability (asset) are recognised immediately in profit or loss.

Net interest on the net defined benefit liability (asset) is determined by multiplying the net defined benefit liability (asset) by the discount rate used to measure defined benefit obligation at the start of the annual reporting period, taking account of any changes in the net defined benefit liability (asset) during the period as a result of contribution and benefit payments.

(iii) Termination benefits

Termination benefits are recognised at the earlier of the dates when the Group can no longer withdraw the offer of those benefits, and when the Group recognises restructuring costs and involves the payment of termination benefits.

- **4. 主要會計政策**(續)
 - (p) 僱員福利(續)
 - (ii) 退休金責任(續)

重新計量定額福利負債(資產) 淨額(包括精算收益及虧損; 計劃資產收益(不包括定額訊利負債(資產)淨額的活動 包含的金額);以及資產上額 制負債(資產)淨額的淨利息所 包含的金額))於產上期間 有包含的金額))於產生期間 有包含的金額))於產生期間 有包含的金額))於產工額 其他全面收益確認,並將不自 債(資產)淨額的服務成本及淨 利息即時於損益確認。

定額福利負債(資產)淨額的淨 利息乃將定額福利負債(資產) 淨額乘以用於計量年度報告期 初定額福利承擔的貼現率而釐 定,並計及定額福利負債(資 產)淨額於期內由於供款及福 利支付而產生的任何變動。

(iii) 合約終止補償

合約終止補償於以下較早者發 生時確認:當本集團無法再撤 回該等福利之要約時及當本集 團確認重組成本並涉及支付合 約終止補償時。

For the year ended 31 December 2018 截至二零一八年十二月三十一日止年度

4. SIGNIFICANT ACCOUNTING POLICIES (Continued)

(q) Share-based payments

The Group issues equity-settled share-based payments to certain employees. Equity-settled share-based payments are measured at the fair value (excluding the effect of non-market based vesting conditions) of the equity instruments at the date of grant. The fair value determined at the grant date of the equity-settled share-based payments is expensed on a straight-line basis over the vesting period, based on the Group's estimate of shares that will eventually vest and adjusted for the effect of non-market based vesting conditions.

The Group issues equity-settled share-based payments to certain directors, employees and consultants.

Equity-settled share-based payments to directors and employees are measured at the fair value (excluding the effect of non-market based vesting conditions) of the equity instruments at the date of grant. The fair value determined at the grant date of the equity-settled share-based payments is expensed on a straight-line basis over the vesting period, based on the Group's estimate of shares that will eventually vest and adjusted for the effect of non-market based vesting conditions.

Equity-settled share-based payments to consultants are measured at the fair value of the services rendered or, if the fair value of the services rendered cannot be reliably measured, at the fair value of the equity instruments granted. The fair value is measured at the date the Group receives the services and is recognised as an expense.

(r) Borrowing costs

Borrowing costs are recognised in profit or loss in the period in which they are incurred.

- **4. 主要會計政策**(續)
 - (q) 以股份為基礎的付款

本集團向若干僱員發行以股權結算 並以股份為基礎的付款。以股權結 算並以股份為基礎的付款乃按股本 工具授出日期的公允值(非市場歸屬 條件的影響除外)計算。以股權結算 並以股份為基礎的付款於授出日期 的公允值乃於歸屬期間以直線法, 根據本集團估計最終將予歸屬的股 份,並就非市場歸屬條件的影響作 出調整支銷。

本集團向若干董事、僱員及顧問發 行以股權結算並以股份為基礎的付 款。

以股權結算並以股份為基礎向董事 及僱員支付的款項按授出日期股權 工具的公允值(不包括非市場基礎歸 屬條件的影響)計量。以股權結算並 以股份為基礎的付款於授出日期釐 定的公允值,乃根據本集團估計將 最終歸屬的股份(就非市場歸屬條件 的影響進行調整)在歸屬期內按直線 法支付。

向顧問支付之以股權結算並以股份 為基礎的付款按所提供服務的公允 值計量,或倘所提供服務的公允值 不能可靠計量,則按所授出股本工 具的公允值計量。公允值於本集團 獲得服務當日計量,並確認為開支。

(r) 借貸成本

借貸成本在產生期間於損益內確認。

綜合財務報表附註

For the year ended 31 December 2018 截至二零一八年十二月三十一日止年度

4. SIGNIFICANT ACCOUNTING POLICIES (Continued)

(s) Government grants

A government grant is recognised when there is reasonable assurance that the Group will comply with the conditions attaching to it and that the grant will be received.

Government grants relating to income are deferred and recognised in profit or loss over the period to match them with the costs they are intended to compensate.

(t) Taxation

Income tax represents the sum of the current tax and deferred tax.

The tax currently payable is based on taxable profit for the year. Taxable profit differs from profit recognised in profit or loss because of items of income or expense that are taxable or deductible in other years and items that are never taxable or deductible. The Group's liability for current tax is calculated using tax rates that have been enacted or substantively enacted by the end of the reporting period.

Deferred tax is recognised on differences between the carrying amounts of assets and liabilities in the consolidated financial statements and the corresponding tax bases used in the computation of taxable profit. Deferred tax liabilities are generally recognised for all taxable temporary differences and deferred tax assets are recognised to the extent that it is probable that taxable profits will be available against which deductible temporary differences, unused tax losses or unused tax credits can be utilised. Such assets and liabilities are not recognised if the temporary difference arises from goodwill or from the initial recognition (other than in a business combination) of other assets and liabilities in a transaction that affects neither the taxable profit nor the accounting profit.

4. 主要會計政策(續)

(s) 政府津貼

政府津貼於有合理保證本集團將遵 守有關附帶條件及有關津貼將可獲 取時予以確認。

為補償有關成本而收取與收入相關 之政府津貼,會按遞延法於有關成 本記賬之期間內於損益配對確認。

(t) 税項

所得税指即期税項及遞延税項之總 額。

即期應付税項乃按本年度應課税溢 利計算。應課税溢利由於其他年度 之應課税或可扣税之收入或開支項 目,及免税或不可扣税之項目,故與 於損益確認的溢利不同。本集團即 期税項之負債乃使用於報告期結束 前已實行或實質已實行之税率計算。

For the year ended 31 December 2018 截至二零一八年十二月三十一日止年度

4. SIGNIFICANT ACCOUNTING POLICIES (Continued)

(t) **Taxation** (Continued)

Deferred tax liabilities are recognised for taxable temporary differences arising on investments in subsidiaries except where the Group is able to control the reversal of the temporary difference and it is probable that the temporary difference will not reverse in the foreseeable future.

The carrying amount of deferred tax assets is reviewed at the end of each reporting period and reduced to the extent that it is no longer probable that sufficient taxable profits will be available to allow all or part of the asset to be recovered.

Deferred tax is calculated at the tax rates that are expected to apply in the period when the liability is settled or the asset is realised, based on tax rates that have been enacted or substantively enacted by the end of the reporting period. Deferred tax is recognised in profit or loss, except when it relates to items recognised in other comprehensive income or directly in equity, in which case the deferred tax is also recognised in other comprehensive income or directly in equity.

The measurement of deferred tax assets and liabilities reflects the tax consequences that would follow from the manner in which the Group expects, at the end of the reporting period, to recover or settle the carrying amount of its assets and liabilities.

For the purposes of measuring deferred tax for investment properties that are measured using the fair value model, the carrying amounts of such properties are presumed to be recovered through sale, unless the presumption is rebutted. The presumption is rebutted when the investment property is depreciable and is held within a business model of the Group whose business objective is to consume substantially all of the economic benefits embodied in the investment property over time, rather than through sale. If the presumption is rebutted, deferred tax for such investment properties are measured based on the expected manner as to how the properties will be recovered.

主要會計政策(續)

4.

(t) 税項(續)

遞延税項負債乃按於附屬公司之投 資而引致之應課税暫時差額而確認, 惟若本集團可控制暫時差額之回撥 及暫時差額可能於可見將來無法回 撥之情況除外。

遞延税項資產之賬面值會於每個報 告期結束時覆核,倘不再可能有足 夠應課税溢利可用於收回全部或部 分資產,遞延税項資產則會予以扣 減。

遞延税項按預計於負債償還或資產 變現期間所採用之税率計算,所採 用之税率為於報告期結束前已實行 或實質實行之税率。遞延税項於損 益內確認,惟遞延税項與於其他全 面收入內確認或直接計入權益的項 目有關的情況下,亦會於其他全面 收入或直接於權益內確認。

遞延税項資產及負債之計量反映按 本集團預期於報告期結束時收回或 清償其資產及負債賬面值之方式產 生之税務後果。

就計量按公允值模式計量之投資物 業之遞延税項而言,假定該等物業 之賬面值可透過出售收回,除非假 定被駁回則另作別論。惟若該投 可予折舊,而本集團之業務 同時間消耗該投資物業所包含 之商業模式持有,此假定則被駁回。 如假定被駁回,該等投資物業之 延税項按該等物業之預期收回方式 計量。

4.

綜合財務報表附註

For the year ended 31 December 2018 截至二零一八年十二月三十一日止年度

4. SIGNIFICANT ACCOUNTING POLICIES (Continued)

(t) Taxation (Continued)

Deferred tax assets and liabilities are offset when there is a legally enforceable right to set off current tax assets against current tax liabilities and when they relate to income taxes levied by the same taxation authority and the Group intends to settle its current tax assets and liabilities on a net basis.

(u) Impairment of non-financial assets

Intangible assets that have an indefinite useful life or that are not yet available for use are reviewed for impairment annually and whenever events or changes in circumstances indicate the carrying amount may not be recoverable.

The carrying amounts of non-financial assets are reviewed at each reporting date for indications of impairment and where an asset is impaired, it is written down as an expense through the consolidated statement of profit or loss to its estimated recoverable amount. The recoverable amount is determined for an individual asset, unless the asset does not generate cash inflows that are largely independent of those from other assets or groups of assets. If this is the case, recoverable amount is determined for the cash-generating unit to which the asset belongs. Recoverable amount is the higher of value in use and the fair value less costs of disposal of the individual asset or the cash-generating unit.

Value in use is the present value of the estimated future cash flows of the asset/cash-generating unit. Present values are computed using pre-tax discount rates that reflect the time value of money and the risks specific to the asset/cash-generating unit whose impairment is being measured.

Impairment losses for cash-generating units are allocated first against the goodwill of the unit and then pro rata amongst the other assets of the cash-generating unit. Subsequent increases in the recoverable amount caused by changes in estimates are credited to profit or loss to the extent that they reverse the impairment.

主要會計政策(續)

(t) 税項(續)

當有可合法執行權利許可將即期税 項資產與即期税項負債互相抵銷, 及當其涉及同一税項機關徵收之所 得税,而本集團計劃以淨額基準處 理其即期税項資產及負債時,則遞 延税項資產可與遞延税項負債互相 抵銷。

(u) 非金融資產之減值

無限定可使用年期或尚且無法使用 的無形資產每年都要檢討減值情況, 或於發生事件或情況變動顯示賬面 值可能無法收回時進行檢討。

非金融資產之賬面值於各報告期檢 討有否減值跡象,倘資產已減值,則 透過綜合損益表以開支撇減至其 到資產童定,惟倘資產並無產人 部分獨立於其他資產或資產組合之 現金產或現一收回金額就資產 現金產或現金產生單位之 開價值與其公允值減出售成本兩者 中之較高者。

使用價值為資產/現金產生單位估 計未來現金流量之現值。現值按反 映貨幣時間值及資產/現金產生單 位(已計量減值)之特有風險之税前 貼現率計算。

現金產生單位之減值虧損首先用於 抵銷單位商譽,然後於現金產生單 位的其他資產之間按比例分配。隨 後估計變動導致的可收回金額增長 計入損益,直至撥回減值。

2018年報 125

For the year ended 31 December 2018 截至二零一八年十二月三十一日止年度

4. SIGNIFICANT ACCOUNTING POLICIES (Continued)

(v) Impairment of financial assets

The Group recognises a loss allowance for expected credit losses on investments in debt instruments that are measured at amortised cost or at FVTOCI, lease receivables, trade receivables and contract assets. The amount of expected credit losses is updated at each reporting date to reflect changes in credit risk since initial recognition of the respective financial instrument.

The Group always recognises lifetime ECL for trade receivables, contract assets and lease receivables. The expected credit losses on these financial assets are estimated using a provision matrix based on the Group's historical credit loss experience, adjusted for factors that are specific to the debtors, general economic conditions and an assessment of both the current as well as the forecast direction of conditions at the reporting date, including time value of money where appropriate.

For all other financial instruments, the Group recognises lifetime ECL when there has been a significant increase in credit risk since initial recognition. However, if the credit risk on the financial instrument has not increased significantly since initial recognition, the Group measures the loss allowance for that financial instrument at an amount equal to 12-month ECL.

Lifetime ECL represents the expected credit losses that will result from all possible default events over the expected life of a financial instrument. In contrast, 12-month ECL represents the portion of lifetime ECL that is expected to result from default events on a financial instrument that are possible within 12 months after the reporting date. **主要會計政策**(續)

4.

(v) 金融資產之減值

本集團就按攤銷成本計量或按公允 值計入其他全面收益表之債券工具 投資、應收租賃款項、應收貿易賬款 及合約資產確認預期信貸虧損之虧 損撥備。預期信貸虧損金額於各報 告日期更新,以反映信貸風險自初 始確認有關金融票據以來之變動。

本集團一向確認應收貿易賬款、合約資產及應收租賃款項於整個存續 期之預期信貸虧損。該等金融資產 之預期信貸虧損乃根據本集團過往 之信貸虧損經驗採用撥備方陣估計, 並就債務人獨有之因素、整體經濟 狀況以及於報告日期對現行及預測 經濟狀況發展方向之評估(包括金錢 時間值(如適用))作出調整。

就所有其他金融票據,倘信貸風險 自初始確認後顯著增加,則本集團 確認整個存續期之預期信貸虧損。 倘金融票據之信貸風險自初始確認 後並無顯著增加,則本集團按相等 於十二個月預期信貸虧損之金額計 量該金融票據之虧損撥備。

整個存續期之預期信貸虧損指於金 融票據預計存續期內所有可能違約 事件導致之預期信貸虧損。相對而 言,十二個月之預期信貸虧損指整 個存續期預期信貸虧損中預期於報 告日期後十二個月內金融票據可能 發生之違約事件預期導致之部份。

綜合財務報表附註

For the year ended 31 December 2018 截至二零一八年十二月三十一日止年度

SIGNIFICANT ACCOUNTING POLICIES (Continued) 4.

- Impairment of financial assets (Continued) (v)

 - Significant increase in credit risk

In assessing whether the credit risk on a financial instrument has increased significantly since initial recognition, the Group compares the risk of a default occurring on the financial instrument at the reporting date with the risk of a default occurring on the financial instrument at the date of initial recognition. In making this assessment, the Group considers both quantitative and qualitative information that is reasonable and supportable, including historical experience and forward-looking information that is available without undue cost or effort. Forward-looking information considered includes the future prospects of the industries in which the Group's debtors operate, obtained from economic expert reports, financial analysts, governmental bodies, relevant think-tanks and other similar organisations, as well as consideration of various external sources of actual and forecast economic information that relate to the Group's core operations.

In particular, the following information is taken into account when assessing whether credit risk has increased significantly since initial recognition:

- an actual or expected significant deterioration in the financial instrument's external (if available) or internal credit rating;
- significant deterioration in external market indicators of credit risk for a particular financial instrument;
- existing or forecast adverse changes in business, financial or economic conditions that are expected to cause a significant decrease in the debtor's ability to meet its debt obligations;
- an actual or expected significant deterioration in the operating results of the debtor;
- significant increases in credit risk on other financial instruments of the same debtor;

- 4. 主要會計政策(續)
 - 金融資產之減值(續) (v)

信貸風險顯著增加

評估一款金融工具的信貸風險自首 次確認以來有否顯著增加時,本集 團會就金融工具於報告日期發生違 約的風險與金融工具於首次確認當 日發生違約的風險進行比較。在進 行有關評估時,本集團會考慮合理 且可靠的定量和定性資料,包括過 往經驗及毋須付出不必要的成本或 努力即可獲得的前瞻性資料。所考 慮的前瞻性資料包括獲取自經濟專 家報告、金融分析師、政府機構、有 關智庫及其他類似組織的本集團債 務人經營所在行業的未來前景,以 及與本集團核心業務相關的實際及 預測經濟資料的各種外部來源的考 量。

具體而言,在評估信貸風險自初次 確認時起是否顯著增加時會考慮以 下資料:

- 金融工具外部(如有)或內部信 貸評級的實際或預期顯著惡 化;
- 特定金融工具的信貸風險的外 部市場指標顯著惡化;
- 商業、金融或經濟情況出現預 計會導致債務人償債能力顯著 下降的現有或預期不利變化;
- 債務人經營業績實際或預期顯 著惡化;
- 同一債務人的其他金融工具的 信貸風險顯著增加;

For the year ended 31 December 2018 截至二零一八年十二月三十一日止年度

4. SIGNIFICANT ACCOUNTING POLICIES (Continued)

Impairment of financial assets (Continued) (v)

Significant increase in credit risk (Continued)

an actual or expected significant adverse change in the regulatory, economic, or technological environment of the debtor that results in a significant decrease in the debtor's ability to meet its debt obligations.

Irrespective of the outcome of the above assessment, the Group presumes that the credit risk on a financial asset has increased significantly since initial recognition when contractual payments are more than 30 days past due, unless the Group has reasonable and supportable information that demonstrates otherwise.

Despite the foregoing, the Group assumes that the credit risk on a financial instrument has not increased significantly since initial recognition if the financial instrument is determined to have low credit risk at the reporting date. A financial instrument is determined to have low credit risk if:

- (i) The financial instrument has a low risk of default.
- The debtor has a strong capacity to meet its (ii) contractual cash flow obligations in the near term, and
- (iii) Adverse changes in economic and business conditions in the longer term may, but will not necessarily, reduce the ability of the borrower to fulfil its contractual cash flow obligations.

The Group considers a financial asset to have low credit risk when the asset has external credit rating of "investment grade" in accordance with the globally understood definition or if an external rating is not available, the asset has an internal rating of "performing". Performing means that the counterparty has a strong financial position and there is no past due amounts.

主要會計政策(續) 4.

- 金融資產之減值(續) (v) **信貸風險顯著增加**(續)
 - 債務人的監管、經濟或技術環 境有實際或預期的顯著不利變 動,導致債務人償還債項的能 力顯著下降。

無論上述評估的結果如何,本集團 假設倘合約付款逾期超過30天,則 金融資產的信貸風險自初次確認以 來顯著增加,除非本集團有能説明 信貸風險並無顯著增加的合理可靠 資料,則作別論。

儘管如此,如果金融工具於報告日 被認為具低信貸風險,則本集團可 假設該金融工具之信貸風險自初始 確認後未有顯著增加。金融工具具 有較低之信貸風險,假若:

- 金融工具的違約風險較低; (i)
- 借款人在短期內絕對有能力履 (ii) 行其合約現金流量之義務,及
- 經濟及商業條件長遠之不利變 (iii) 化,不一定會降低借款人履行 合約現金流義務之能力。

倘根據全球信納之定義,金融工具 內部或外部之信用評級被評為「投資 級別」,或倘缺乏外部評級,而該資 產獲得「優質」的內部評級,則本集 團認為該資產之信貸風險較低。優 質評級意味著交易對手的財務狀況 穩健且並無逾期金額。

綜合財務報表附註

For the year ended 31 December 2018 截至二零一八年十二月三十一日止年度

4. SIGNIFICANT ACCOUNTING POLICIES (Continued)

(v) Impairment of financial assets (Continued)

Significant increase in credit risk (Continued)

The Group regularly monitors the effectiveness of the criteria used to identify whether there has been a significant increase in credit risk and revises them as appropriate to ensure that the criteria are capable of identifying significant increase in credit risk before the amount becomes past due.

Definition of default

The Group considers the following as constituting an event of default for internal credit risk management purposes as historical experience indicates that receivables that meet either of the following criteria are generally not recoverable.

- when there is a breach of financial covenants by the counterparty; or
- information developed internally or obtained from external sources indicates that the debtor is unlikely to pay its creditors, including the Group, in full (without taking into account any collaterals held by the Group).

Irrespective of the above analysis, the Group considers that default has occurred when a financial asset is more than 90 days past due unless the Group has reasonable and supportable information to demonstrate that a more lagging default criterion is more appropriate.

- **4. 主要會計政策**(續)
 - (v) 金融資產之減值(續)

信貸風險顯著增加(續)

本集團定期監察用以確定信貸風險 曾否顯著增加的標準的成效,並於 適當時候作出修訂,從而確保有關 標準能夠於款項逾期前確定信貸風 險顯著增加。

違約的定義

本集團認為以下情況就內部信貸風 險管理目的而言構成違約事件,因 為過往經驗表明符合以下任何一項 條件的應收款項一般無法收回。

一 交易對手違反財務契諾;或

 內部產生或獲取自外部來源的 資料表明,債務人不太可能向 債權人(包括本集團)全額還款 (不考慮本集團持有的任何抵 押品)。

不計上述分析,本集團認為,倘金融 工具逾期超過90天,則發生違約事 件,除非本集團具有説明更寬鬆的 違約標準更為合適的合理可靠資料, 則作別論。

For the year ended 31 December 2018 截至二零一八年十二月三十一日止年度

4. SIGNIFICANT ACCOUNTING POLICIES (Continued)

(v) Impairment of financial assets (Continued)

Credit-impaired financial assets

A financial asset is credit-impaired when one or more events that have a detrimental impact on the estimated future cash flows of that financial asset have occurred. Evidence that a financial asset is credit-impaired includes observable data about the following events:

- significant financial difficulty of the issuer or the counterparty;
- a breach of contract, such as a default or past due event;
- the lender(s) of the counterparty, for economic or contractual reasons relating to the counterparty's financial difficulty, having granted to the counterparty a concession(s) that the lender(s) would not otherwise consider; or
- it is becoming probable that the counterparty will enter bankruptcy or other financial reorganization; or
- The disappearance of an active market for that financial asset because of financial difficulties.

Write-off policy

The Group writes off a financial asset when there is information indicating that the debtor is in severe financial difficulty and there is no realistic prospect of recovery, including when the debtor has been placed under liquidation or has entered into bankruptcy proceedings, or in the case of trade receivables, when the amounts are over two years past due, whichever occurs sooner. Financial assets written off may still be subject to enforcement activities under the Group's recovery procedures, taking into account legal advice where appropriate. Any recoveries made are recognised in profit or loss.

- 4. 主要會計政策(續)
 - (v) 金融資產之減值(續)

信貸減值金融資產

當發生對金融資產的估計未來現金 流產生不利影響的一件或多件事件 之時,該金融資產即出現信貸減值。 金融資產信貸減值的證據包括以下 事件的可觀察數據:

- 一 發行人或對手方陷入嚴重財務
 困難;
- 一 違反合約,例如違約或逾期事
 件;
- 一對手方的貸款人出於與對手方
 財困相關的經濟或合約原因,
 而向對手方授予貸款人原本不
 會考慮的優惠;
- 一對手方可能破產或進行其他財 務重組;或
- 因財務困難導致金融資產的活 躍市場消失。

撇銷政策

當有資料顯示債務人陷入嚴重財困, 且並無實際收回的可能之時(包括債 務人已清算或進入破產程序)或金額 逾期超過兩年(就應收貿易賬款而言) (以較早發生者為準),本集團會撇 銷金融資產。已撇銷的金融資產仍 可根據本集團的收回程序實施強制 執行,在適當情況下考慮法律意見。 任何收回款項會於損益中確認。

綜合財務報表附註

For the year ended 31 December 2018 截至二零一八年十二月三十一日止年度

SIGNIFICANT ACCOUNTING POLICIES (Continued) 4.

Impairment of financial assets (Continued) (v)

- 4. 主要會計政策(續)
 - 金融資產之減值(續) (v)

Measurement and recognition of ECL

The measurement of expected credit losses is a function of the probability of default, loss given default (i.e. the magnitude of the loss if there is a default) and the exposure at default. The assessment of the probability of default and loss given default is based on historical data adjusted by forward-looking information as described above. As for the exposure at default, for financial assets, this is represented by the assets' gross carrying amount at the reporting date; for financial guarantee contracts, the exposure includes the amount drawn down as at the reporting date, together with any additional amounts expected to be drawn down in the future by default date determined based on historical trend, the Group's understanding of the specific future financing needs of the debtors, and other relevant forward-looking information.

For financial assets, the expected credit loss is estimated as the difference between all contractual cash flows that are due to the Group in accordance with the contract and all the cash flows that the Group expects to receive, discounted at the original effective interest rate. For a lease receivable, the cash flows used for determining the expected credit losses is consistent with the cash flows used in measuring the lease receivable in accordance with HKAS 17 Leases.

If the Group has measured the loss allowance for a financial instrument at an amount equal to lifetime ECL in the previous reporting period, but determines at the current reporting date that the conditions for lifetime ECL are no longer met, the Group measures the loss allowance at an amount equal to 12-month ECL at the current reporting date, except for assets for which simplified approach was used.

預期信貸虧損的計量及確認

預期信貸虧損的計量的依據為違約 概率、違約損失率(即違約時的損失 程度)及違約風險的函數。評估違約 概率及違約損失率乃依據過往數據, 並按上述前瞻性資料調整。而金融 資產的違約風險則以資產於報告日 期的賬面總值表示;就財務擔保合 約而言,風險包括於報告日期提取 的金額連同任何基於歷史趨勢、本 集團對債務人特定未來融資需求的 理解以及其他相關前瞻性資料釐定 的預計將於未來違約日期前提取的 額外金額。

就金融資產而言,預期信貸虧損根 據合約應付本集團的所有合約現金 流量與本集團預期將收取的所有現 金流量之間的差額估計,並按初始 實際利率貼現。就應收租賃款項而 言,釐定預期信貸虧損所使用的現 金流量與根據香港會計準則第17號 租賃計量應收租賃款項所使用的現 金流量相一致。

倘本集團於上個報告期間以相等於 可使用年期預期信貸虧損的金額計 量一項金融工具的虧損撥備,但於 本報告日期釐定該可使用年期預期 信貸虧損的條件不再符合,則本集 團於本報告日期按相等於12個月預 期信貸虧損的金額計量虧損撥備, 惟採用簡化方法的資產除外。

For the year ended 31 December 2018 截至二零一八年十二月三十一日止年度

4. SIGNIFICANT ACCOUNTING POLICIES (Continued)

(v) Impairment of financial assets (Continued)

Measurement and recognition of ECL (Continued)

The Group recognises an impairment gain or loss in profit or loss for all financial instruments with a corresponding adjustment to their carrying amount through a loss allowance account, except for investments in debt instruments that are measured at FVTOCI, for which the loss allowance is recognised in other comprehensive income and accumulated in the investment revaluation reserve, and does not reduce the carrying amount of the financial asset in the statement of financial position.

Policy prior to 1 January 2018

At the end of each reporting period, the Group assesses whether its financial assets (other than those at fair value through profit or loss) are impaired, based on objective evidence that, as a result of one or more events that occurred after the initial recognition, the estimated future cash flows of the (group of) financial asset(s) have been affected.

For trade receivables that are assessed not to be impaired individually, the Group assesses them collectively for impairment, based on the Group's past experience of collecting payments, an increase in the delayed payments in the portfolio, observable changes in economic conditions that correlate with default on receivables, etc.

Only for trade receivables, the carrying amount is reduced through the use of an allowance account and subsequent recoveries of amounts previously written off are credited against the allowance account. Changes in the carrying amount of the allowance account are recognised in profit or loss.

For all other financial assets, the carrying amount is directly reduced by the impairment loss.

4. 主要會計政策(續)

(v) 金融資產之減值(續)
 預期信貸虧損的計量及確認(續)

本集團於損益確認所有金融工具的 減值收益或虧損,對透過虧損撥備 賬對其賬面值作出相應調整,惟按 公允值計量並計入其他全面收益的 債務工具投資除外,其虧損撥備於 其他全面收益確認,並於投資重估 儲備累計,且並無削減金融資產於 財務狀況表的賬面值。

於二零一八年一月一日前的政策

於各報告期末,本集團均會根據客 觀證據(即一組金融資產之估計未來 現金流量由於初步確認後發生之一 項或多項事件而受到影響)評估其金 融資產(按公允值計入損益者除外) 有否減值。

就單獨評估並無減值之應收貿易賬 款而言,本集團將根據本集團之過 往收款經驗、投資組合內延遲還款 之增加、與應收賬款違約情況有連 帶關係之經濟狀況出現明顯改變等 共同評估是否減值。

僅應收貿易賬款之賬面值會使用撥 備賬扣減,而其後收回之前已撇銷 之數額乃計入撥備賬。撥備賬之賬 面值變動於損益中確認。

就所有其他金融資產而言,賬面值 會直接按減值虧損作出扣減。

綜合財務報表附註

For the year ended 31 December 2018 截至二零一八年十二月三十一日止年度

4. SIGNIFICANT ACCOUNTING POLICIES (Continued)

- (v) Impairment of financial assets (Continued)
 Policy prior to 1 January 2018 (Continued)
- **4. 主要會計政策**(續)
 - (v) 金融資產之減值(續)
- continued) 於二零·

For financial assets measured at amortised cost, if the amount of the impairment loss decreases in a subsequent period and the decrease can be related objectively to an event occurring after the impairment was recognised, the previously recognised impairment loss is reversed (either directly or by adjusting the allowance account for trade receivables) through profit or loss. However, the reversal must not result in a carrying amount that exceeds what the amortised cost of the financial asset would have been had the impairment not been recognised at the date the impairment is reversed.

(w) Provisions and contingent liabilities

Provisions are recognised for liabilities of uncertain timing or amount when the Group has a present legal or constructive obligation arising as a result of a past event, it is probable that an outflow of economic benefits will be required to settle the obligation and a reliable estimate can be made. Where the time value of money is material, provisions are stated at the present value of the expenditures expected to settle the obligation.

Where it is not probable that an outflow of economic benefits will be required, or the amount cannot be estimated reliably, the obligation is disclosed as a contingent liability, unless the probability of outflow is remote. Possible obligations, whose existence will only be confirmed by the occurrence or non-occurrence of one or more future events are also disclosed as contingent liabilities unless the probability of outflow is remote.

(x) Events after the reporting period

Events after the reporting period that provide additional information about the Group's position at the end of the reporting period are adjusting events and are reflected in the consolidated financial statements. Events after the reporting period that are not adjusting events are disclosed in the notes to the consolidated financial statements when material. 於二零一八年一月一日前的政策

(續) 就按攤銷成本計量的金融資產而言,

倘減值虧損之金額於其後期間減少, 而該減少可以客觀地與確認減值後 發生之一項事件有關,則先前已確 認之減值虧損透過損益撥回(直接或 通過調整應收貿易賬款撥備賬)。然 而,撥回不得導致賬面值高於假使 並無確認減值該項金融資產於撥回 減值當日之攤銷成本。

(w) 撥備及或然負債

當本集團因過去的事件負有現有的 法律或推定責任,而在履行責任的 過程中,很有可能須要付出經濟利 益並能作出可靠的估計時,則對該 等在時間或金額上未確定的負債作 出撥備。當金錢時間價值影響重大 時,撥備則以預計履行責任時所需 支出之現值列賬。

如付出經濟利益的機會不大,或所 涉及的金額未能可靠地估計時,除 非付出經濟利益的可能性極微,否 則該等責任會以或然負債披露。如 責任的存在取決於一件或多件事件 將來發生與否時,除非付出經濟利 益的可能性極微,否則該等可能的 責任亦會以或然負債披露。

(x) 報告期後事項

為本集團於報告期結束後之狀況提 供額外資料之報告期後事項,為調 整事項並反映於綜合財務報表內。 不屬於調整事項之報告期後事項若 屬重大則在綜合財務報表附註內作 出披露。

For the year ended 31 December 2018 截至二零一八年十二月三十一日止年度

5. CRITICAL JUDGEMENTS AND KEY ESTIMATES

Critical judgements in applying accounting policies

In the process of applying the accounting policies, the directors have made the following judgements that have the most significant effect on the amounts recognised in the consolidated financial statements (apart from those involving estimations, which are dealt with below).

(a) Distinction between investment properties and owner-occupied properties

Some properties comprise a portion that is held to earn rentals and another portion that is held for use in the production of goods. If these portions can be sold separately (or leased out separately under a finance lease), the Group accounts for the portions separately. If the portions cannot be sold separately, the property is accounted for as investment property only if an insignificant portion is held for use in the production of goods. Judgement is applied in determining whether ancillary services are so significant that a property does not qualify as an investment property. The Group considers each property separately in making its judgement.

(b) Deferred tax for investment properties

For the purposes of measuring deferred tax for investment properties that are measured using the fair value model, the directors have reviewed the Group's investment property portfolios and concluded that the Group's investment properties are not held under a business model whose objective is to consume substantially all of the economic benefits embodied in the investment properties over time, rather than through sale. Therefore, in determining the Group's deferred tax for investment properties, the directors have adopted the presumption that investment properties measured using the fair value model are recovered through sale.

重要判斷及主要估計 應用會計政策之重要判斷

於應用會計政策之過程中,董事已作出以 下對綜合財務報表所確認數額具最重大影 響之判斷(惟該等涉及估計者除外,其於下 文處理)。

(a) 投資物業與業主自用物業的區別

(b) 投資物業之遞延税項

就計量按公允值模式計量之投資物 業之投資物業組合併認為本集團之投資物業組合併認為本集團之投資物業都目標為随本集 之投資物業該等投資物業都 之絕大部分經濟利益之商業 時,在釐定本集團投資物業 之絕 大部分經 董事已假定按公告 而收回。

綜合財務報表附註

For the year ended 31 December 2018 截至二零一八年十二月三十一日止年度

5. CRITICAL JUDGEMENTS AND KEY ESTIMATES 5. 重要判斷及主要估計(續)

(Continued)

Critical judgements in applying accounting policies (Continued)

(c) Consolidation of entity with less than 50% equity interest holding

Although the Group owns less than 50% of the equity interest in Cubizone Interactive (Thailand) Co., Ltd, Cubizone Philippine Corporation and Cubinet Interactive Philippines Corporation, these entities are treated as subsidiaries because the Group is able to control the relevant activities of these entities as a result of the shareholders' agreement between the Group and other shareholders of these entities.

(d) Significant increase in credit risk

As explained in note 3, ECL are measured as an allowance equal to 12-month ECL for stage 1 assets, or lifetime ECL for stage 2 or stage 3 assets. An asset moves to stage 2 when its credit risk has increased significantly since initial recognition. HKFRS 9 does not define what constitutes a significant increase in credit risk. In assessing whether the credit risk of an asset has significantly increased the Group takes into account qualitative and quantitative reasonable and supportable forward looking information.

(e) Estimates of the Player Relationship Period for mobile game business

As described in Note 4(o), the Group recognizes revenue from durable virtual items ratably over the Player Relationship Period. The determination of Player Relationship Period in each game is based on the Group's best estimate that takes into account all known and relevant information at the time of assessment. Such estimates are subject to re-evaluation on a semi-annual basis. Any adjustments arising from changes in the Player Relationship Period as a result of new information will be accounted for prospectively as a change in accounting estimate. 應用會計政策之重要判斷(續)

(c) 少於50%股權之實體之綜合入賬

儘 管 本 集 團 於Cubizone Interactive (Thailand) Co., Ltd、Cubizone Philippine Corporation及Cubinet Interactive Philippines Corporation擁有 之股權少於50%,但該等公司均被視 為附屬公司,原因是本集團藉由本 集團與該等公司其他股東之股東協 議可控制該等公司之有關業務。

(d) 信貸風險顯著增加

誠如附註3所述,預期信貸虧損就第 1階段資產按等於12個月預期信貸虧 損的撥備計量,就第2階段或第3階 段資產按整個存續期預期信貸虧損 的撥備計量。資產在其信貸風險自初 步確認後顯著增加時轉入第2階段。 香港財務報告準則第9號並無界定構 成信貸風險顯著增加的因素。於評 估資產的信貸風險是否顯著上升時, 本集團會考慮合理及可靠的定量及 定性前瞻性資料。

(e) 就手機遊戲業務估計玩家關係期

如附註4(o)所述,本集團於玩家關係 期內按比例確認收益。各項遊戲之 玩家關係期乃本集團考慮到評估當 時全部已知及相干之資料後所作出 之最佳估計而釐定。上述估計會每 半年重新評估一次。如因有新資料 導致玩家關係期有變而產生任何調 整,將不予追溯地按會計估計之變 動入賬。

For the year ended 31 December 2018 截至二零一八年十二月三十一日止年度

5. CRITICAL JUDGEMENTS AND KEY ESTIMATES

(Continued)

Critical judgements in applying accounting policies (Continued)

(f) Revenue recognition for mobile game business

Pursuant to game publishing and operation arrangements signed between the Group and the third-party game developers or Platforms, the Group's responsibilities in publishing and operating the licensed games vary for each game. The determination of whether to record these revenues using gross or net basis is based on an assessment of various factors, including but not limited to whether the Group (i) is the primary obligor to the game developers and game players in the arrangements; (ii) has latitude in establishing the selling price of virtual items; (iii) changes the products or performs part of the services; (iv) has involvement in the determination of product and service specifications; and (v) has the right to determine secondary Platforms.

Key sources of estimation uncertainty

The key assumptions concerning the future, and other key sources of estimation uncertainty at the end of the reporting period, that have a significant risk of causing a material adjustment to the carrying amounts of assets and liabilities within the next financial year, are discussed below.

(a) Property, plant and equipment and depreciation

The Group determines the estimated useful lives, residual values and related depreciation charges for the Group's property, plant and equipment. This estimate is based on the historical experience of the actual useful lives and residual values of property, plant and equipment of similar nature and functions. The Group will revise the depreciation charge where useful lives and residual values are different to those previously estimated, or it will write-off or write-down technically obsolete or non-strategic assets that have been abandoned.

The carrying amount of property, plant and equipment as at 31 December 2018 was HK\$17,073,939 (2017: HK\$14,932,074). 5. 重要判斷及主要估計(續)

應用會計政策之重要判斷(續)

(f) 確認手機遊戲業務之收益

根據本集團與第三方遊戲開發商或 平台之間所訂立之遊戲發佈及經營 安排,本集團在發佈及經營授權遊 戲之責任因遊戲而異。決定使用總 額或淨額基準將有關收益入賬,乃 以多項因素之評估為基準,包括但 不限於本集團(I)在安排中是否遊戲開 發商及遊戲玩家之第一責任方:(ii)是 否有訂定虛擬物品售價之自由:(iii)是 否更改產品或履行部份服務;(V)是 否曾參與決定產品及服務規格;及(V) 是否有權釐定二線平台。

估計不明朗因素之主要來源

於報告期結束時對未來及其他估計不明朗 因素之主要來源的主要假設,對下個財政 年度內的資產及負債的賬面值造成重大調 整之重大風險在下文討論。

(a) 物業、廠房及設備以及折舊

本集團就其物業、廠房及設備釐定 估計可使用年期、剩餘價值及相關 折舊開支。此項估計乃根據具有類 似性質及功能之物業、廠房及設備 的實際可使用年期及剩餘價值之過 往經驗作出。倘可使用年期及剩餘 價值與先前估計有別,則本集團會 修訂折舊開支,或撇銷或撇減已棄 用的技術性陳舊或非策略性資產。

於二零一八年十二月三十一日, 物業、廠房及設備之賬面值為 17,073,939港元(二零一七年: 14,932,074港元)。

綜合財務報表附註

For the year ended 31 December 2018 截至二零一八年十二月三十一日止年度

5. CRITICAL JUDGEMENTS AND KEY ESTIMATES (Continued)

Key sources of estimation uncertainty (Continued)

(b) Impairment of goodwill

Determining whether goodwill is impaired requires an estimation of the value in use of the cash-generating unit to which goodwill has been allocated. The value in use calculation requires the Group to estimate the future cash flows expected to arise from the cash-generating unit and a suitable discount rate in order to calculate the present value. The carrying amount of goodwill at the end of the reporting period was HK\$16,482,214. No impairment loss was recognised during the year.

(c) Impairment of intangible assets with indefinite useful lives

Determining whether intangible assets with indefinite useful lives are impaired requires an estimation of the value in use of the cash-generating unit to which intangible assets with indefinite useful lives has been allocated. The value in use calculation requires the Group to estimate the future cash flows expected to arise from the cash-generating unit and a suitable discount rate in order to calculate the present value. The carrying amount of intangible assets with indefinite useful lives at the end of the reporting period was HK\$499,999 (2017: HK\$499,999). Details of the impairment loss calculation are provided in note 23 to the consolidated financial statements.

(d) Recoverability of game intellectual properties and licenses

The Group tests whether game intellectual properties and licenses suffered any impairment every six months and whenever events or changes in circumstances indicate that the carrying amount may not be recoverable. Judgement is required to identify any impairment indicators existing for any of the Group's game intellectual properties and licenses, i.e. the remaining period of licensed games, the performance of those launched games and etc. If there is a significant adverse change in the games' performance, it may be necessary to take additional impairment charge to the profit or loss. 5. 重要判斷及主要估計(續)

估計不明朗因素之主要來源(續)

(b) 商譽的減值

在決定商譽是否要減值時,需要估 計商譽分攤至之現金產生單位的使 用價值。使用價值的計算需要本集 團估計通過現金產生單位預計所產 生的未來現金流量和適當的折現率 以計算現值。於報告期末商譽之賬 面值約為16,482,214港元。於本年度 概無確認減值虧損。

(c) 無限可使用年期之無形資產減值

釐定無限可使用年期之無形資產是 否減值須對獲分配無限可使用年期 無形資產之現金產生單位之使用價 值作出估計。使用價值之計算要求 本集團估計預期產生自現金產生單 位之未來現金流量及合適之折現率 以計算現值。於報告期末,無限可使 用年期之無形資產賬面值為499,999 港元(二零一七年:499,999港元)。 計算減值虧損之詳情載於綜合財務 報表附註23。

(d) 遊戲知識產權及版權之可收回程 度

本集團每六個月及在有事件或事態 變化顯示賬面值或許不可予收回時 測試遊戲知識產權及版權是否出現 任何減值。識別本集團任何遊戲知 識產權及版權是否有任何減值跡象 (即授權遊戲之餘下期間、已推出遊 戲之表現等)時須作出判斷。若遊戲 業績表現出現重大不利變動,或需 在損益中支銷額外減值。

For the year ended 31 December 2018 截至二零一八年十二月三十一日止年度

5. CRITICAL JUDGEMENTS AND KEY ESTIMATES

(Continued)

Key sources of estimation uncertainty (Continued)

(d) Recoverability of game intellectual properties and licenses (Continued)

The carrying amount of game intellectual properties and licenses at the end of the reporting period was HK\$15,168,788 (2017: HK\$Nil).

(e) Fair value of investment properties

The Group appointed an independent professional valuer to assess the fair value of the investment properties. In determining the fair value, the valuer has utilised a method of valuation which involves certain estimates. The directors have exercised their judgement and are satisfied that the method of valuation and inputs used are reflective of the current market conditions.

The carrying amount of investment properties as at 31 December 2018 was HK\$31,155,580 (2017: HK\$17,750,320).

(f) Impairment of trade receivables

Prior to the adoption of HKFRS 9 on 1 January 2018, the management of the Group assesses at the end of each reporting period whether there is any objective evidence that trade receivables are impaired. The provision policy for bad and doubtful debts of the Group is based on the evaluation of collectability and aging analysis of accounts and on management's judgement. A considerable amount of judgement is required in assessing the ultimate realisation of trade receivables, including the current creditworthiness and the past collection history of each customer. If the financial conditions of customers of the Group were to deteriorate, resulting in an impairment of their ability to make payments, additional allowance may be required.

As at 31 December 2017, the carrying amount of trade receivables is HK\$27,569,273 (net of allowance for doubtful debts of HK\$Nil).

- 5. 重要判斷及主要估計(續)
 - 估計不明朗因素之主要來源(續)
 - (d) 遊戲知識產權及版權之可收回程 度(續)

遊戲知識產權及版權於報告期末之 賬面值為15,168,788港元(二零一七 年:無)。

(e) 投資物業公允值

本集團已委派一名獨立專業估值師 對投資物業之公允值進行評估。於 釐定公允值時,估值師採用涉及若 干估計之估值方法。董事已行使其 判斷,並相信該估值方法及所用輸 入數據能反映當前之市況。

於二零一八年十二月三十一日,投 資物業之賬面值為31,155,580港元(二 零一七年:17,750,320港元)。

(f) 應收貿易賬款減值

於二零一七年十二月三十一日,應 收貿易賬款的賬面值為27,569,273港 元(扣除呆賬撥備零港元)。

綜合財務報表附註

For the year ended 31 December 2018 截至二零一八年十二月三十一日止年度

5. CRITICAL JUDGEMENTS AND KEY ESTIMATES (Continued)

Key sources of estimation uncertainty (Continued)

(f) Impairment of trade receivables (Continued)

Since the adoption of HKFRS 9 on 1 January 2018, the management of the Group estimates the amount of impairment loss for ECL on trade receivables based on the credit risk of trade receivables. The amount of the impairment loss based on ECL model is measured as the difference between all contractual cash flows that are due to the Group in accordance with the contract and all the cash flows that the Group expects to receive, discounted at the effective interest rate determined at initial recognition. Where the future cash flows are less than expected, or being revised downward due to changes in facts and circumstances, a material impairment loss may arise.

As at 31 December 2018, the carrying amount of trade receivables is HK\$26,535,164 (net of allowance for doubtful debts of HK\$1,390,427).

(g) Allowance for slow-moving inventories

Allowance for slow-moving inventories is made based on the ageing and estimated net realisable value of inventories. The assessment of the allowance amount involves judgement and estimates. Where the actual outcome in future is different from the original estimate, such difference will impact the carrying value of inventories and allowance charge/write-back in the period in which such estimate has been changed.

As at 31 December 2018, allowance for slow-moving inventories amounted to approximately HK\$3,922,000 (2017: approximately HK\$4,130,000).

5. 重要判斷及主要估計(續)

估計不明朗因素之主要來源(續)

(f) 應收貿易賬款減值(續)

自二零一八年一月一日採納香港財 務報告準則第9號以來,本集團管理 層根據應收貿易款項的信貸風險估 計應收貿易款項的預期信貸虧佔 計應收貿易款項的預期信貸虧損約 減值虧損金額。根據預期信貸虧損 模型計算的減值虧損金額按根據合 約應付本集團預的所有合約現金流量 與本集團預(按初始確認時釐定之有 效利率貼現)計量。若未來現金流量 低於預期,或因事實及情況變化而 下調,則可能出現重大減值虧損。

於二零一八年十二月三十一日,應 收貿易款項的賬面值為26,535,164港 元(扣除呆賬撥備1,390,427港元)。

(g) 滞銷存貨撥備

滞銷存貨撥備乃按存貨的賬齡及估 計可變現淨值計提。評估撥備金額 涉及判斷及估計。倘未來實際金額 與最初估計存在差異,則有關差額 將影響於該估計出現變動之期間的 存貨之賬面值及撥備開支/撥回。

於二零一八年十二月三十一日,滞 銷存貨撥備約為3,922,000港元(二零 一七年:約4,130,000港元)。

For the year ended 31 December 2018 截至二零一八年十二月三十一日止年度

5. CRITICAL JUDGEMENTS AND KEY ESTIMATES

(Continued)

Key sources of estimation uncertainty (Continued)

(h) Actuarial assumptions on defined benefit retirement plans

Accounting for defined benefit plans may be complex because actuarial assumptions are required to measure the obligation and the expense, with the possibility that actual results differ from the assumed results. These differences are known as actuarial gains and losses. Defined benefit obligations are measured using the Projected Unit Credit Method (PUCM), according to which the Group has to make a reliable estimate of the amount of benefits earned in return for services rendered in current and prior periods, using actuarial techniques. In addition, in cases where defined benefit plans are funded, the Group has to estimate the fair value of plan assets. As a result, the use of the PUCM involves a number of actuarial assumptions. These assumptions include demographic assumptions such as mortality, turnover and retirement age and financial assumptions such as discount rates, salary and benefit levels. Such assumptions are subject to judgements and may develop materially differently than expected and therefore may result in significant impacts on defined benefit obligations.

The carrying amount of retirement benefit obligations as at 31 December 2018 was HK\$351,471.

5. 重要判斷及主要估計(續)

估計不明朗因素之主要來源(續)

(h) 界定福利退休金計劃的精算假設

界定福利計劃之入賬可能複雜,原 因是需要精算假設以作負債及開支 計量,實際結果與假定結果可能有 差異。此等差異為精算收益與虧損。 界定福利負債以預期單位信用法計 量,據此,本集團必須使用精算技術 對當前及過往期間提供服務所獲取 的福利金額進行可靠估計。此外,在 界定福利計劃獲得資金的情況下, 本集團必須估計計劃資產的公允值。 因此,使用預期單位信用法涉及多 個精算假設。此等假設包括人口統 計假設(如死亡率、轉換率及退休年 齡)及財務假設(如貼現率、薪酬及 福利水平)。該等假設涉及判斷,可 能與預期出現重大差異,因此,可能 對界定福利負債構成重大影響。

於二零一八年十二月三十一日,退 休福利負債的賬面值約為351,471港 元。

綜合財務報表附註

For the year ended 31 December 2018 截至二零一八年十二月三十一日止年度

6. FINANCIAL RISK MANAGEMENT

The Group's activities expose it to a variety of financial risks: foreign currency risk, credit risk, liquidity risk and interest rate risk. The Group's overall risk management programme focuses on the unpredictability of financial markets and seeks to minimise potential adverse effects on the Group's financial performance.

(a) Foreign currency risk

The Group has minimal exposure to foreign currency risk as most of its business transactions, assets and liabilities are principally denominated in HKD, United States dollars ("USD"), Renminbi ("RMB"), Malaysia Ringgit ("MYR") and Thai Baht ("THB"). The Group currently does not have a foreign currency hedging policy in respect of foreign currency transactions, assets and liabilities. The Group monitors its foreign currency exposure closely and will consider hedging significant foreign currency exposure should the need arise.

At 31 December 2018, if the HKD had weakened 5 per cent against RMB with all other variables held constant, consolidated loss after tax for the year would have been HK\$644,000 higher (2017: HK\$699,000 lower), arising mainly as a result of the foreign exchange loss on cash and bank balances denominated in HKD. If the HKD had strengthened 5 per cent against RMB with all other variables held constant, consolidated loss after tax for the year would have been HK\$644,000 lower (2017: HK\$699,000 higher), arising mainly as a result of the foreign exchange gain on cash and bank balances denominated in HKD.

6. 財務風險管理

本集團之經營活動令其須承受眾多不同之 財務風險:外匯風險、信用風險、流動資 金風險及利率風險。本集團之整體風險管 理計劃主要針對金融市場之不可預測性, 旨在將對本集團之財務表現之潛在不利影 響減至最低。

(a) 外匯風險

由於本集團之大部分業務交易、資產 及負債主要以港元、美元(「美元」)、 人民幣(「人民幣」)、馬來西亞令吉 (「令吉」)及泰銖(「泰銖」)計值,故需 承受極低外匯風險。目前,本集團並 無對外匯交易、資產及負債採取外 匯對沖政策。本集團緊密監察其外 匯風險,並將考慮於需要時對沖重 大外匯風險。

於二零一八年十二月三十一日,倘 港元兑人民幣貶值5%,而所有其他 可變動因素保持不變,則本年度除 税後綜合虧損將增加644,000港元(二 零一七年:減少699,000港元),主 要由於現金及銀行結餘之外匯虧損 以港元計值。倘港元兑人民幣升值 5%,而所有其他可變動因素保持不 變,則本年度除税後綜合虧損將減 少644,000港元(二零一七年:增加 699,000港元),主要由於現金及銀行 結餘之外匯收益以港元計值。

For the year ended 31 December 2018 截至二零一八年十二月三十一日止年度

6. FINANCIAL RISK MANAGEMENT (Continued)

(b) Credit risk

Credit risk is the risk that a counterparty will not meet its obligations under a financial instrument or customer contract, leading to a financial loss. The Group is exposed to credit risk from its operating activities (primarily trade receivables) and from its financing activities, including deposits with banks and financial institutions, foreign exchange transactions and other financial instruments. The Group's exposure to credit risk arising from cash and cash equivalents is limited because the counterparties are banks and financial institutions with acceptable credit-rating assigned by international credit-rating agencies, for which the Group considers to have low credit risk.

Trade receivables

Customer credit risk is managed by each business unit subject to the Group's established policy, procedures and control relating to customer credit risk management. Individual credit evaluations are performed on all customers requiring credit over a certain amount. These evaluations focus on the customer's past history of making payments when due and current ability to pay, and take into account information specific to the customer as well as pertaining to the economic environment in which the customer operates. Trade receivables are due within 30 to 90 days from the date of billing. Normally, the Group does not obtain collateral from customers.

The Group measures loss allowances for trade receivables at an amount equal to lifetime ECLs, which is calculated using a provision matrix. As the Group's historical credit loss experience does not indicate significantly different loss patterns for different customer segments, the loss allowance based on past due status is not further distinguished between the Group's different customer bases.

6. 財務風險管理(續)

(b) 信用風險

信用風險指對手方將不會履行其於 金融工具或客戶合約下之義務而產 生財務虧損之風險。本集團面臨之 信用風險來自其經營活動(主要為應 收貿易賬款)及融資活動,包括銀行 及金融機構之存款、外匯交易及現 他金融工具。本集團因現金及現金 時方為國際信用評級機構 定信用評級可予接受之銀行及金融 機構,而本集團認為其信用風險較 低。

應收貿易賬款

客戶信用風險由各業務部門管理, 並須遵守本集團所制定與客戶信用 風險管理相關之政策、程序及控制。 本集團將就需要一定金額信貸之之制。 本集團將就需要一定金額信貸之之 部 了一次款項到期時之過 及現時支付能力,並計及 之 時定資料。應收貿易賬款自開 票日期起計 30至90天內到期。一般 而言,本集團不會向客戶收取抵押 品。

本集團按相當於使用年限內的預期 信貸虧損的金額(以撥備矩陣計算) 來計量應收貿易賬款虧損撥備。因 本集團的過往信貸虧損經驗沒有顯 示不同客戶分部有重大差異的虧損 型態,故按逾期狀態計算的虧損撥 備並無在本集團不同客戶群間進一 步區分。

综合財務報表附註 For the year ended 31 December 2018 截至二零一八年十二月三十一日止年度

6. FINANCIAL RISK MANAGEMENT (Continued)

(b) Credit risk (Continued)

Trade receivables (Continued)

The following table provides information about the Group's exposure to credit risk and ECLs for trade receivables as at 31 December 2018:

6. 財務風險管理(續)

(b)	信用風	險 (續)
------------	-----	--------------

應收貿易賬款(續)

下表載列有關本集團於二零一八年 十二月三十一日之應收貿易賬款的 信用風險及預期信貸虧損之資料:

		Stainless steel furnishings and property investment 不銹鋼傢俱及物業投資			Mobile game 手機遊戲			Total 總計	
		Expected loss rate 預期虧損率 %	Gross carrying amount 賬面總值 HK\$ 港元	Loss allowance 虧損撥備 HK\$ 港元	Expected loss rate 預期虧損率 %	Gross carrying amount 賬面總值 HK\$ 港元	Loss allowance 虧損撥備 HK\$ 港元	Gross carrying amount 賬面總值 HK\$ 港元	Loss allowance 虧損撥備 HK\$ 港元
0-30 days	0至30天	0%	21,580,045	_	4%	1,517,991	(56,661)	23,098,036	(56,661)
31- 60 days	0至30入 31至60天	0%	981,777	_	26%	510,150	(133,222)	1,491,927	(133,222)
61-90 days	61至90天	0%		_	27%	376,848	(100,116)	376,848	(100,116)
91- 120 days	91至120天	0%	_	_	33%	493,406	(163,092)	493,406	(163,092)
121- 150 days	121至150天	0%	_	_	57%	638,752	(367,054)	638,752	(367,054)
151- 365 days	151至365天	0%	_	_	35%	1,919,184	(662,844)	1,919,184	(662,844)
Over 1 year	1年以上	0%	-		100%	735	(735)	735	(735)
			22,561,822	-		5,457,066	(1,483,724)	28,018,888	(1,483,724)

Expected loss rates are based on actual loss experience over the past two years. These rates are adjusted to reflect differences between economic conditions during the period over which the historic data has been collected, current conditions and the Group's view of economic conditions over the expected lives of the receivables.

預期虧損率按過往兩年的實際虧損 經驗計算。此等比率乃加以調整,以 反映蒐集過往數據期間的經濟狀況、 目前狀況及本集團對應收款項預期 存續期的經濟狀況之意見之間的差 異。

綜合財務報表附註

For the year ended 31 December 2018 截至二零一八年十二月三十一日止年度

6. FINANCIAL RISK MANAGEMENT (Continued)

(b) Credit risk (Continued)

Trade receivables (Continued)

Prior to 1 January 2018

Prior to 1 January 2018, an impairment loss was recognised only when there was objective evidence of impairment. At 31 December 2017, no trade receivables was determined to be impaired. The aging analysis of trade debtors that were not considered to be impaired was as follows:

6. 財務風險管理(續)

(b) 信用風險(續) 應收貿易賬款(續) 於二零一八年一月一日之前 於一零一八年一月一日前

於二零一八年一月一日前,減值虧 損僅在有客觀減值證據時確認。於 二零一七年十二月三十一日,概無 應收貿易賬款被釐定為減值。未視 為減值的應收貿易賬款之賬齡分析 載列如下:

2017

		二零一七年 HK\$ 港元
Neither past due nor impaired	既無逾期亦無減值	27,549,973
1-30 days past due	逾期1至30天	19,300
		27,569,273
Receivables that were past due but no		已逾期但未减值的應收款項與多名

to a number of independent customers that had a good track record with the Group. Based on past experience, management believed that no impairment allowance was necessary in respect of these balances as there had been no significant change in credit quality and the balances were still considered fully recoverable. 已逾期但未減值的應收款項與多名 在本集團有良好往績記錄的獨立客 戶有關。根據過往經驗,管理層相 信,因信貸質素並無重大變動及結 餘仍視作可悉數收回,故就此等結 餘而言毋需計提減值撥備。

綜合財務報表附註

For the year ended 31 December 2018 截至二零一八年十二月三十一日止年度

6. FINANCIAL RISK MANAGEMENT (Continued)

(b) Credit risk (Continued)

6. 財務風險管理(續)

(b) 信用風險(續)

Movement in the loss allowance account in respect of trade receivables during the year is as follows:

年內,應收貿易賬款的虧損撥備賬 變動如下:

		2018 二零一八年 HK\$ 港元	2017 二零一七年 HK\$ 港元
At 1 January	於一月一日	-	—
Impairment losses recognised	年內確認之減值虧損		
for the year		(1,390,427)	_
Exchange differences	匯兑差額	(93,297)	—
		(4, 400, 704)	
At 31 December	於十二月三十一日	(1,483,724)	

The following significant changes in the gross carrying amounts of trade receivables contributed to the increase in the loss allowance during 2018:

 origination of new trade receivables net of those settled resulted in an increase in loss allowance of HK\$1,390,427.

Financial assets at FVTOCI and amortised cost

All of the Group's investments at FVTOCI and amortised cost are considered to have low credit risk, and the loss allowance recognised during the period was therefore limited to 12-month expected losses. Instruments are considered to be low credit risk when they have a low risk of default and the issuer has a strong capacity to meet its contractual cash flow obligations in the near term. 於二零一八年,應收貿易賬款的賬 面總值出現下列重大變動導致虧損 撥備增加:

一 新增應收貿易賬款(扣除已結 算賬款)導致虧損撥備增加 1,390,427港元。

按公允值計入其他全面收益及攤 銷成本列賬之金融資產

本集團按公允值計入其他全面收益 及攤銷成本列賬之所有投資均被視 為低信用風險,故此於期內確認之 虧損撥備僅限於12個月預期虧損。 當工具之違約風險低且發行人具備 短期內履行其合約現金流量責任之 強勁能力時,管理層認為工具之信 用風險低。

綜合財務報表附註

For the year ended 31 December 2018 截至二零一八年十二月三十一日止年度

6. FINANCIAL RISK MANAGEMENT (Continued) 6. 財務風險管理(續) Credit risk (Continued) 信用風險(續) (b) (b) Financial assets at FVTOCI and amortised cost 按公允值計入其他全面收益及按 攤銷成本列賬之金融資產 Financial assets at amortised cost include loan 按攤銷成本列賬之金融資產包括應 receivables. 收貸款。 The loss allowance for financial assets at amortised 於二零一七年十二月三十一日按攤

cost as at 31 December 2017 reconciles to the opening loss allowance on 1 January 2018 and to the closing allowance as at 31 December 2018 as follows: 於二零一七年十二月三十一日按攤 銷成本計算之金融資產虧損撥備與 二零一八年一月一日之年初虧損撥 備及二零一八年十二月三十一日之 年末撥備對賬如下:

		Deposits, other receivables and prepayments 按金、其他 應收款項及 預付款項 HK\$ 港元	Loan receivables 應收貸款 HK\$ 港元	Total 總計 HK\$ 港元
At 1 January 2018 Impairment losses recognised for the year	於二零一八年一月一日 年內確認之減值虧損	- (1,567,672)	-(1,537,981)	-(3,105,653)
At 31 December 2018	於二零一八年十二月三十一日	(1,567,672)	(1,537,981)	(3,105,653)

Financial assets at FVTOCI includes unlisted equity securities. The loss allowance for debt investment at FVTOCI is recognised in profit or loss and reduces the fair value loss otherwise recognised in other comprehensive income, if there are any.

The Group is also exposed to credit risk in relation to wealth management products that are measured at FVTPL. The maximum exposure at the end of the reporting period is the carrying amount of these investments of HK\$9,108,800 (2017: HK\$16,185,150). 按公允值計入其他全面收益之金融 資產包括非上市股本證券。按公允 值計入其他全面收益之債務投資虧 損撥備於損益確認,並扣減在其他 全面收益確認之公允值虧損(如有)。

本集團亦面臨與按公允值計入損益 之財富管理產品相關之信用風險。於 報告期末面臨之最大風險為該等投 資之賬面值9,108,800港元(二零一七 年:16,185,150港元)。

146 Imperium Group Global Holdings Limited Annual Report 2018

綜合財務報表附註

For the year ended 31 December 2018 截至二零一八年十二月三十一日止年度

6. FINANCIAL RISK MANAGEMENT (Continued)

(c) Liquidity risk

The Group's policy is to regularly monitor current and expected liquidity requirements to ensure that it maintains sufficient reserves of cash to meet its liquidity requirements in the short and longer term.

The following tables show the remaining contractual maturities at the end of the reporting period of the Group, based on undiscounted cash flows (including interest payments computed using contractual rates or, if floating, based on rates current at the end of the reporting period) and the earliest date the Group can be required to pay. 6. 財務風險管理(續)

(c) 流動資金風險

本集團的政策為定期監控目前及預 期流動資金要求,以確保其維持充 足現金儲備,以滿足其短期及長期 的流動資金需要。

以下附表顯示於報告期結束時本集 團餘下的合約到期期間,並計及未 折算現金流量(包括以合約利率或(如 浮動)根據於報告期結束時的利率計 算的利息支付)及本集團需要支付的 最早日期。

			Maturit	20 y Analysis — Und 二零 - 年到期日分析 — More than 1 year but less than	iscounted cash o - 八年	utflows More than	Total undiscounted
		On demand 按要求 HK\$	Within 1 year 一年以內 HK\$	2 years 一年以上 但少於兩年 HK\$	5 years 兩年以上 但少於五年 HK\$	5 years 五年以上 HK\$	cash outflows 未折算現金 流出總值 HK\$
		市K3 港元	港元	市 (3) 港元	港元	市 (3 港元	港元
Trade payables Due to related companies Other payables and accruals Bank borrowings	應付貿易賬款 應付關聯公司款項 其他應付款項及應計項目 銀行借貸		17,315,023 34,824,772 46,807,505 45,499,581	 - 2,956,862 -	- - -		17,315,023 34,824,772 49,764,367 45,499,581
		-	144,446,881	2,956,862	-	-	147,403,743

			Matur	201 ity Analysis — Undi 二零一 到期日分析 — オ	scounted cash outf ·七年	flows	
				More than 1 year but	More than 2 years but		Total
				less than	less than	More than	undiscounted
		On demand	Within 1 year	2 years 一年以上	5 years 兩年以上	5 years	cash outflows 未折算現金
		按要求	一年以內	但少於兩年	但少於五年	五年以上	流出總值
		HK\$	HK\$	HK\$	HK\$	HK\$	HK\$
		港元	港元	港元	港元	港元	港元
Trade payables	應付貿易賬款	-	14,311,638	-	-	-	14,311,638
Due to a related company	應付一間關聯公司款項	-	14,981,902	-	-	-	14,981,902
Other payables and accruals	其他應付款項及應計項目	-	27,673,865	-	-	-	27,673,865
Bank borrowings	銀行借貸		46,125,321	_	-	-	46,125,321
		-	103,092,726	_	_	_	103,092,726

For the year ended 31 December 2018 截至二零一八年十二月三十一日止年度

6. FINANCIAL RISK MANAGEMENT (Continued)

(d) Interest rate risk

The Group's exposure to interest rate risk primarily relates to its bank deposits, loan receivables, bank borrowings, due to related companies and other payables that are interest bearing.

The Group's bank deposits bear interests at variable rates that vary with the then prevailing market condition.

The Group's loan receivables bear interests at fixed rates and therefore are subject to fair value interest rate risk.

The Group's bank borrowings, due to related companies and other payables of approximately HK\$44,952,000 (2017: HK\$45,670,000), approximately HK\$30,000,000 (2017: HK\$Nil) and approximately HK\$3,500,000 (2017: HK\$10,222,000) respectively bear interests at fixed interest rates and therefore are subject to fair value interest rate risk.

At 31 December 2018, if interest rates had been 100 basis points lower with all other variables held constant, consolidated loss after tax for the year would have been approximately HK\$150,000 (2017: HK\$71,000) higher, arising mainly as a result of lower interest income on bank deposits. If interest rates had been 100 basis points higher, with all other variables held constant, consolidated loss after tax for the year would have been approximately HK\$150,000 (2017: HK\$71,000) basis points higher, with all other variables held constant, consolidated loss after tax for the year would have been approximately HK\$150,000 (2017: HK\$71,000) lower, arising mainly as a result of higher interest income on bank deposits.

6. 財務風險管理(續)

(d) 利率風險

本集團之現金流量利率風險主要有 關其銀行存款、應收貸款、銀行借 貸、應付關聯公司款項及其他計息 應付款項。

本集團之銀行存款跟隨當時之市場 狀況按不同利率計息。

本集團之應收貸款按固定利率計息, 故本集團乃面臨公允值利率風險。

本集團之銀行借貸、應付關聯公 司款項及其他應付款項分別約為 44,952,000港元(二零一七年: 45,670,000港元)、約30,000,000港元 (二零一七年:零港元)及約3,500,000 港元(二零一七年:10,222,000港元) 以固定息率計息,故本集團乃面臨 公允值利率風險。

於二零一八年十二月三十一日,倘 利率下降100個基點,其他所有變數 保持不變,年內綜合除税後虧損將 增加約150,000港元(二零一七年: 71,000港元),主要由於銀行存款的 利息收入減少之淨影響。倘利率上 升100個基點,其他所有變數保持不 變,年內綜合除税後虧損將減少約 150,000港元(二零一七年:71,000港 元),主要由於銀行存款的利息收入 增加之淨影響。

综合財務報表附註 For the year ended 31 December 2018 截至二零一八年十二月三十一日止年度

FINANCIAL RISK MANAGEMENT (Continued) 6.

- 6. 財務風險管理(續)
- (e) **Categories of financial instruments at 31** December
- 於十二月三十一日之金融工具 (e) 分類 2018 2017 二零一八年 二零一七年 HK\$ HK\$ 港元 港元

		78.70	/6/6
Financial assets:	金融資產:		
Financial assets at FVTPL:	按公允值計入損益之金融資產		
Held for trading	持作買賣	9,108,800	16,185,150
Financial assets measured at amortised	按攤銷成本計量之金融資產		
cost		106,769,722	—
Loans and receivables (including cash	貸款及應收款項(包括現金及		
and cash equivalents)	現金等值物)	_	143,649,283
Financial assets measured at FVTOCI:	按公允值計入其他全面收益		
	計量之金融資產		
Equity instruments	股權工具	3,869,996	—
Financial liabilities:	金融負債︰		
Financial liabilities at amortised cost	按攤銷成本計量之金融負債	146,317,923	102,561,598

(f) **Fair values**

公允值 (f)

The carrying amounts of the Group's financial assets and financial liabilities as reflected in the consolidated statement of financial position approximate their respective fair values.

本集團計入綜合財務狀況表的金融 資產及金融負債之賬面值與其各自 的公允值相若。

For the year ended 31 December 2018 截至二零一八年十二月三十一日止年度

7. FAIR VALUE MEASUREMENTS

Fair value is the price that would be received to sell an asset or paid to transfer a liability in an orderly transaction between market participants at the measurement date. The following disclosures of fair value measurements use a fair value hierarchy that categorises into three levels the inputs to valuation techniques used to measure fair value:

7. 公允值計量

公允值為市場參與者於計量日期進行之有 序交易中出售資產所收取或轉讓負債所支 付之價格。以下公允值計量披露使用的公 允值層級將用於計量公允值的估值技術之 參數分為三個層級:

Level 1 inputs:	quoted prices (unadjusted) in active markets for identical assets or liabilities that the Group can access at the measurement date.	第1層級參數:	本集團可於計量日期得 出相同資產或負債之活 躍市場報價(未經調整)。
Level 2 inputs:	inputs other than quoted prices included within level 1 that are observable for the asset or liability, either directly or indirectly.	第2層級參數:	第1層級所包括之報價以 外之直接或間接的資產 或負債可觀察參數。
Level 3 inputs:	unobservable inputs for the asset or liability.	第3層級參數:	資產或負債之不可觀察 參數。

综合財務報表附註 For the year ended 31 December 2018 截至二零一八年十二月三十一日止年度

7. FAIR VALUE MEASUREMENTS (Continued)

7. 公允值計量(續)

The Group's policy is to recognise transfers into and transfers out of any of the three levels as of the date of the event or change in circumstances that caused the transfer.

本集團的政策乃於導致該轉移之事件或狀 況出現變動當日確認自三個層級中的任何 一個層級的轉入及轉出。

Disclosures of level in fair value hierarchy at (a) 31 December 2018:

於二零一八年十二月三十一日 (a) 的公允值層級水平披露:

			Fair value measurements using: 公允值計量採用的層級:				
Description 項目		Level 1 第1層級 HK\$ 港元	Level 2 第2層級 HK\$ 港元	Level 3 第3層級 HK\$ 港元	2018 二零一八年 HK\$ 港元		
Recurring fair value measurements: Financial assets Financial assets at FVTPL	經常性公允值計量: 金融資產 按公允值計入損益之金融資產						
Wealth managements products	図ムル道前八浜皿之並融員座 財富管理產品	_	9,108,800	-	9,108,800		
Financial assets at FVTOCI Unlisted equity securities	按公允值計入其他全面收益之 金融資產 非上市股本證券	_	_	3,869,996	3,869,996		
Investment properties Residential units – Hong Kong	投資物業 住宅單位 — 香港	_	_	7,300,000	7,300,000		
Office units – Malaysia	辦公單位 — 馬來西亞			23,855,580 31,155,580	23,855,580		
Total	總計	_	9,108,800	35,025,576	44,134,376		
Description		Fair value 公允值 Level 1	Total 總計 2017				
項目 		第1層級 HK\$ 港元	Level 2 第2層級 HK\$ 港元	Level 3 第3層級 HK\$ 港元	二零一七年 HK\$ 港元		
Recurring fair value measurements:	經常性公允值計量:						
Financial assets	金融資產						
Financial assets at FVTPL	按公允值計入損益之						
Financial assets at FVTPL Wealth managements products			16,185,150	_	16,185,150		
	按公允值計入損益之 金融資產		16,185,150 	 7,200,000 10,550,320	16,185,150 7,200,000 10,550,320		
Wealth managements products Investment properties Residential units — Hong Kong	按公允值計入損益之 金融資產 財富管理產品 投資物業 住宅單位 — 香港		16,185,150 — — —		7,200,000		

1

综合財務報表附註 For the year ended 31 December 2018 截至二零一八年十二月三十一日止年度

7.		R VALUE MEASUREMENTS (7.	公允	值計量	(續)	
	(b)	Reconciliation of assets me value based on level 3:			(b)		3層級按公允	值計量的資
		Description			as FVT し 客 空 正 全面	nancial sets at FOCI — unlisted equity curities 段公其他 计入其 之 可 資產 —	Investment properties	2018 Total
		項目				非上市 ≹本證券 HK\$ 港元	投資物業 HK\$ 港元	二零一八年 總計 HK\$ 港元
		At 1 January 2018 Total gains or losses recognised in profit or loss (#) in other comprehensive income Acquisition of subsidiaries Disposal of subsidiaries Purchases Exchange difference	 かニ零ー八年ー月ー日 於損益內確認之收益或 虧損總額(#) 收購附屬公司 出售附屬公司 採購 匯兑差額 				17,750,320 439,875 – 23,982,205 (10,098,000) – (918,820)	17,750,320 439,875 (2,399,604) 23,982,205 (10,098,000) 6,269,600 (918,820)
		At 31 December 2018	於二零一八年十二月三十	- — 日	3,	869,996	31,155,580	35,025,576
		(#) Include gains or losses for assets held at end of reporting period	(#) 包括於報告期末所持: 收益或虧損	資產的		_	439,875	439,875
		Description 項目					Investment Properties 投資物業 HK\$ 港元	2017 Total 二零一七年 總計 HK\$ 港元
		At 1 January 2017 Total gains or losses recognized in profit or loss (#) Exchange difference	於二零一七年一月一日 於損益內確認之收益或 虧損總額(#) 匯兑差額			_	15,901,163 1,096,530 752,627	15,901,163 1,096,530 752,627
		At 31 December 2017	於二零一七年十二月三十	- — 日			17,750,320	17,750,320
		(#) Include gains or losses for assets held at end of reporting period	(#) 包括於報告期末所持 收益或虧損	資產的			1,096,530	1,096,530

綜合財務報表附註

For the year ended 31 December 2018 截至二零一八年十二月三十一日止年度

7. FAIR VALUE MEASUREMENTS (Continued)

(b) Reconciliation of assets measured at fair value based on level 3: (Continued)

The total gains or losses recognised in other comprehensive income are presented in fair value changes of equity instrument at FVTOCI in the consolidated statement of profit or loss and other comprehensive income.

The total gains or losses recognised in profit or loss including those for assets held at end of reporting period are presented in other income (2017: other income) in the consolidated statement of profit or loss.

(c) Disclosure of valuation process used by the Group and valuation techniques and inputs used in fair value measurements at 31 December 2018:

The Group's financial controller is responsible for the fair value measurements of assets and liabilities required for financial reporting purposes, including level 3 fair value measurements. The financial controller reports directly to the Board of Directors for these fair value measurements. Discussions of valuation processes and results are held between the financial controller and the Board of Directors at least twice a year.

For level 3 fair value measurements, the Group will normally engage external valuation experts with the recognised professional qualifications and recent experience to perform the valuations.

- **7. 公允值計量**(續)
 - (b) 根據第3層級按公允值計量的資 產對賬:(續)

於其他全面收益確認之收益或虧損 總額於綜合損益及其他全面收益表 之按公允值計入其他全面收益之股 權工具之公付值變動內呈列。

於報告期結束時在損益中確認的收 益或虧損總額(包括所持資產的收益 或虧損)乃於綜合損益表內的其他經 營收入(二零一七年:其他收入)呈 列。

(c) 於二零一八年十二月三十一日 本集團所採用的估值程序及公 允值計量所採用的估值技術及 參數的披露:

> 本集團的財務總監負責就財務報告 進行所需的資產及負債之公允值計 量(包括第3層級公允值計量)。財務 總監就該等公允值計量直接向董事 會匯報。財務總監與董事會每年至 少兩次討論估值程序及有關結果。

> 就第3層級公允值計量而言,本集團 將通常聘請具備獲認可專業資格及 最近進行估值經驗之外部估值專家。

綜合財務報表附註

For the year ended 31 December 2018 截至二零一八年十二月三十一日止年度

- 7. FAIR VALUE MEASUREMENTS (Continued)
 - (c) Disclosure of valuation process used by the Group and valuation techniques and inputs used in fair value measurements at 31 December 2018: (Continued)

Key unobservable inputs used in level 3 fair value measurements are mainly:

- Price index (estimated based on private domestic price indices by class published by Rating and Valuation Department of the Government of the Hong Kong Special Administrative Region)
- Floor level difference (estimated based on actual data)
- Size difference (estimated based on actual data)
- View difference (estimated based on valuation experts' in-house database)
- Building age difference (estimates based on actual data)
- Market quote adjustment factor (estimated based on valuation experts' in-house database)
- Time difference (estimated based on valuation experts' in-house database)
- Location difference (estimated based on a valuation experts' in-house database)
- Tenure difference (estimated based on a valuation experts' in-house database)
- Adjusted forward price to sales ratio (estimated based on market comparables)
- Marketability discount (estimated based on market comparables)

- 7. 公允值計量(續)
 - (c) 於二零一八年十二月三十一日 本集團所採用的估值程序及公 允值計量所採用的估值技術及 參數的披露:(續)

第3層級公允值計量所採用的主要不 可觀察參數主要為:

- 一 價格指數(基於香港特別行政 區政府差餉物業估價署發佈的 私人住宅各類單位售價指數之 估計)
- 樓層差異(基於實際數據之估 計)
- — 面積差異(基於實際數據之估
 計)
- 一 景觀差異(基於估值專家內部 數據庫估計)
- 樓齡差異(基於實際數據之估 計)
- 市場報價調整因素(根據估值 專家內部數據庫估計)
- 一時間差異(基於估值專家內部 數據庫估計)
- 一 位置差異(基於估值專家內部 數據庫估計)
- 租期差異(基於估值專家內部 數據庫估計)
- 向前調整價格與銷售比率(基 於市場可資比較資料估計)
- 市場流通量折讓(基於市場可 資比較資料估計)

7.

综合財務報表附註 For the year ended 31 December 2018 截至二零一八年十二月三十一日止年度 公允值計量(續)

7. FAIR VALUE MEASUREMENTS (Continued)

(c) Disclosure of valuation process used by the Group and valuation techniques and inputs used in fair value measurements at 31 December 2018: (Continued)

Level 3 fair value measurements

(c) 於二零一八年十二月三十一日 本集團所採用的估值程序及公 允值計量所採用的估值技術及 參數的披露:(續)

第3層級公允值計量

Description 項目	Valuation technique 估值技術	Unobservable inputs 不可觀察參數	Range 範圍	Effect on fair value for increase of inputs_ 參數增加對 公允值的影響		<mark>value</mark> 允值
20		门机尔罗致	14) (四)	ムル但时影音		1
					2018	201
					二零一八年	二零一七年
					HK\$	HK S# 1
					港元	港
Investment property – Residential	Market comparable	Price index	-7.04% to 2.91%	Increase	7,300,000	7,200,00
unit located in Hong Kong	approach	I TICE INDEX	(2017: 0% to 3.84%)	Increase	7,500,000	1,200,00
投資物業 一位於香港之住宅單位	市場比較法	價格指數	-7.04%至2.91%	增加		
	10 00 10 10		(二零一七年:0%至3.84%)	. 1 104		
		Floor level difference	-6% to 9%	Increase		
			(2017: -5.5% to 7.5%)			
		樓層差異	-6%至9%	增加		
			(二零一七年:-5.5%至7.5%)			
		Size difference	0% to 4.39%	Increase		
			(2017: -3.38% to 0.91%)			
		面積差異	0%至4.39%	增加		
			(二零一七年:-3.38%至0.91%)			
		View difference	-1% to 0%	Increase		
			(2017: -1% to 0%)			
		景觀差異	-1%至0%	增加		
			(二零一七年:-1%至0%)			
		Building age	0% to 2%	Increase		
		difference	(2017: 0% to 4.5%)			
		樓齡差異	0%至2%	增加		
			(二零一七年:0%至4.5%)	_		
Investment property - Commercial		Market quote	Not applicable	Decrease	-	10,550,32
units located in the PRC	approach 主想以菘注	adjustment factor	(2017: -5%)	Х Р Л.		
投資物業 — 位於中國之商業單位	市場比較法	市場報價調整因素	不適用 (二零一七年:-5%)	減少		
		Floor level difference	Not applicable	Decrease		
			(2017: -35% to -45%)	20010000		
		樓層差異	不適用	減少		
			(二零一七年:-35%至-45%)			

綜合財務報表附註

For the year ended 31 December 2018 截至二零一八年十二月三十一日止年度

- 7. FAIR VALUE MEASUREMENTS (Continued)
 - (c) Disclosure of valuation process used by the Group and valuation techniques and inputs used in fair value measurements at 31 December 2018: (Continued)

Level 3 fair value measurements (Continued)

7. 公允值計量(續)

(c) 於二零一八年十二月三十一日 本集團所採用的估值程序及公 允值計量所採用的估值技術及 參數的披露:(續)

第3層級公允值計量(續)

Description 項目	Valuation technique 估值技術	Unobservable inputs 不可觀察參數	Range 範圍	Effect on fair value for increase of inputs 參數增加對 公允值的影響		value
					2018 二零一八年 HK\$ 港元	2017 二零一七年 HK \$ 港元
Investment property - Commercial building located in the Malaysia 投資物業 — 位於馬來西亞 之商業大廈	Market comparable approach 市場比較法	Time difference 時間差異	3%-5% (2017: Not applicable) 3%至5% (二零一七年:不適用)	Increase 增加	23,855,580	_
人 同本八度		Location difference 位置差異 Size difference 面積差異 Tenure difference 租期差異	3%-10% (2017: Not applicable) 3%至10%(二零一七年:不適用) -15%-5%(2017: Not applicable) -15%至-5%(二零一七年:不適用) -10%(2017: Not applicable) -10%(二零一七年:不適用)	Increase 增加 Increase 増加 Decrease 減少		
Equity investment classified as financial assets at FVTOCI	Market approach	Adjusted forward price to sales ratio		Increase	3,869,996	_
分類為按公允值計入其他全面 收益之金融資產的股權投資	市場法	向前調整價格與銷售比 率 Marketability discount 市場流通量折讓		增加 Decrease 減少		

During the two years, there were no changes in the valuation techniques used.

於兩個年度內,本集團所採用之估 值技術並無改變。

4

综合財務報表附註 For the year ended 31 December 2018 截至二零一八年十二月三十一日止年度

8.	REV	ENUE		8.	收益			
	(a)	Disaggregation of revenue			(a)	收益	益明細	
		Disaggregation of revenue from contracts with customers by major products or service line for the year from continuing operations is as follows:					F度持續經營業៛ 务線劃分之客戶1	
							2018 二零一八年 HK\$ 港元	2017 二零一七年 HK\$ 港元
		Revenue from contracts with customers within the scope of HKFRS 15	香港財務報告準 之客戶合約收		5號範圍	國內		
		Disaggregated by major products or service lines	按主要產品或服	務線畫	分之明	月細		
		- Stainless steel furnishings	- 不銹鋼傢俱				238,848,093	209,876,725
		- Mobile game	- 手機遊戲				4,750,857	
							243,598,950	209,876,725
		Revenue from other sources Rental income from investment	其他來源收入 投資物業之租金	收入				
		properties		116 7			1,659,891	894,746
		Interest income from money lending business	放債業務之利息	、收入			7,104,657	8,745,486
							252,363,498	219,516,957

2018 年報 157

For the year ended 31 December 2018 截至二零一八年十二月三十一日止年度

8. **REVENUE** (Continued)

(a) Disaggregation of revenue (Continued)

```
(a)
```

The Group derives revenue from the transfer of goods and services over time and at a point in time in the following major product lines and geographical regions:

收益明細(續)

本集團按以下主要產品線及地區隨 時間及於某一時間點轉移貨品及服 務產生收益:

		Stainless steel furnishings Mobile game 不誘鋼傢俱 手機遊戲		•	Property i 物業	nvestment 投資	Money 放	•	Total 總計		
		2018 二零一八年 HK\$ 港元	2017 二零一七年 HK\$ 港元	2018 二零一八年 HK\$ 港元	2017 二零一七年 HK\$ 港元	2018 二零一八年 HK\$ 港元	2017 二零一七年 HK\$ 港元	2018 二零一八年 HK\$ 港元	2017 二零一七年 HK\$ 港元	2018 二零一八年 HK\$ 港元	2017 二零一七年 HK \$ 港元
For the year ended 31 December Primary geographical markets	截至十二月三十一日 止年度 主要地區市場										
 Hong Kong PRC except Hong Kong East and South East Asia 	— 香港 — 中國(不包括香港) — 東亞及東南亞	200,245,001 38,603,092 —	177,193,434 32,683,291 —	_ 5,081,291	- - -	231,600 464,726 633,131	229,200 665,546 —	7,104,657 — —	8,745,486 — —	207,581,258 39,067,818 5,714,422	186,168,120 33,348,837 —
Segment revenue	分部收益	238,848,093	209,876,725	5,081,291	-	1,329,457	894,746	7,104,657	8,745,486	252,363,498	219,516,957
Intersegment revenue	分部間收益	_	-	_	_	-	-	-	-	_	
Revenue from external customers	來自外部客戶之收益	238,848,093	209,876,725	5,081,291	-	1,329,457	894,746	7,104,657	8,745,486	252,363,498	219,516,957
Timing of revenue recognition Products transferred at a point	收益確認時間 產品於某一時間點轉移										
in time Products and services transferred over time	產品及服務隨時間轉移	238,848,093	209,876,725	 5,081,291	-	 1,329,457	 894,746	- 7,104,657	 8,745,486	238,848,093 13,515,405	209,876,725 9,640,232
Total	總計	238,848,093	209,876,725	5,081,291	_	1,329,457	894,746	7,104,657	8,745,486	252,363,498	219,516,957

The Group has initially applied HKFRS 15 using the cumulative effect method. Under this method, the comparative information is not restated and was prepared in accordance with HKAS 18.

本集團初次採用累積影響法應用香 港財務報告準則第15號。根據該方 法,比較資料並無重列,乃根據香港 會計準則第18號編製。

綜合財務報表附註

For the year ended 31 December 2018 截至二零一八年十二月三十一日止年度

9. OTHER INCOME

9. 其他收入

		2018 二零一八年 HK\$ 港元	2017 二零一七年 HK\$ 港元
Government grants (Note)	政府津貼(附註)	34,083	_
Interest income	利息收入	311,321	18,863
Gain on disposal of property, plant and equipment	出售物業、廠房及設備之收益	_	3,750
Rental income from lease of machinery	出租機械租金收入		605,814
Fair value gain on investment properties	投資物業公允值收益	439,875	1,096,530
Investment income	投資收入	409,363	124,394
Gain on disposal of investment	出售投資之收益	9,157	_
Marketing income	市場推廣收入	105,560	_
Other	其他	473,628	
		1,782,987	1,849,35 ⁻

Note: Government grants mainly related to the subsidy received from the local government authority for the achievements of the Group.

10. SEGMENT INFORMATION

The Group has four (2017: four) major operating segments as follows:

- Stainless steel
furnishings-manufacture and sale of stainless
steel furnishings and home
productsProperty investment
properties-rental income from investment
propertiesMoney lending-interest income from money lending
business
- Mobile game design, development and operation of mobile games.

The Group's reportable segments are strategic business units that offer different products and services. They are managed separately because each business requires different technology and marketing strategies.

The accounting policies of the operating segments are the same as those described in note 4 to the consolidated financial statements. Segment profits or losses do not include unallocated finance cost and unallocated corporate income and expenses. Segment assets do not include unallocated deposits, other receivables and prepayments, unallocated cash and bank balances and unallocated other corporate assets.

附註: 政府津貼主要與就本集團之成就自地方政府 機構收取之津貼有關。

10. 分部資料

本集團之四個(二零一七年:四個)主要經 營分部如下:

- 不銹鋼傢俱 製造及銷售不銹鋼傢俱及 家居用品
- 物業投資 投資物業之租金收入
- 放債 一 放債業務之利息收入
- 手機遊戲 設計、開發及營運手機遊 戲

本集團之可申報分部為供應不同產品及服 務之策略性業務單位。由於各分部需要不 同技術及市場推廣策略,故各可申報分部 均被獨立管理。

經營分部之會計政策與綜合財務報表附註 4所述者相同。分部損益並不包括未分配融 資成本以及未分配企業收入及開支。分部 資產並不包括未分配按金、其他應收款項 及預付款項、未分配現金及銀行結餘以及 未分配其他企業資產。

综合財務報表附註 For the year ended 31 December 2018 截至二零一八年十二月三十一日止年度

SEGMENT INFORMATION (Continued) 10.

10. 分部資料(續)

Information about operating segment profit or loss and assets:

有關經營分部損益及資產之資料:

		Stainless steel furnishings 不銹鋼傢俱 HK\$ 港元	Property investment 物業投資 HK\$ 港元	Money lending 放債 HK\$ 港元	Mobile game 手機遊戲 HK\$ 港元	Total 總計 HK\$ 港元
Year ended 31 December 2018	截至二零一八年 十二月三十一日止年度					
Revenue from external customers	來自外部客戶之收益	238,848,093	1,329,457	7,104,657	5,081,291	252,363,498
Intersegment revenue	分部間收益	-	-	-	-	-
Segment profit/(loss)	分部溢利/(虧損)	(947,161)	3,521,016	2,392,867	(27,905,941)	(22,939,219)
Interest revenue	利息收益	39,833	577	-	270,486	310,896
Interest expense	利息開支	(2,630,565)	-	-	(13,488)	(2,644,053)
Depreciation	折舊	(3,463,262)	(199,510)	(132,529)	(693,994)	(4,489,295)
Income tax expense	所得税開支	(1,955,869)	(1,549)	-	(9,084)	(1,966,502)
Additions to segment non-current	添置分部非流動資產					
assets		1,090,794	23,855,580	4,800	28,251,095	53,202,269
Other material non-cash item:	其他重大非現金項目:					
Impairment of assets	資產減值	-	-	1,537,981	2,958,099	4,496,080
 Net fair value gains on investment 	一 投資物業公允值淨收益					
properties		-	439,875	-	-	439,875
As at 31 December 2018	於二零一八年十二月三十一日					
Segment assets	分部資產	95,738,612	30,477,170	28,905,609	83,130,341	238,251,732
		Stainless				
		steel	Property	Money	Mobile	
		furnishings	investment	lending	game	Total
		不銹鋼傢俱	物業投資	放債	手機遊戲	總計
		HK\$	HK\$	HK\$	HK\$	HK\$
		港元	港元	港元	港元	港元
Year ended 31 December 2017	截至二零一七年					
	十二月三十一日止年度					
Revenue from external customers	來自外部客戶之收益	209,876,725	894,746	8,745,486	_	219,516,957
Intersegment revenue	分部間收益				_	
Segment profit/(loss)	分部溢利/(虧損)	(7,920,658)	1,323,591	5,683,473	(5,834,636)	(6,748,230)
Interest revenue	利息收益	17,551		8,745,486	(0,00 1,000)	8,763,037
Interest expense	利息開支	(1,992,569)	_		_	(1,992,569)
Depreciation	折舊	(2,924,421)	_	(99,785)	(87,831)	(3,112,037)
Income tax (expense)/credit	所得税(開支)/抵免	(1,986,478)	92,775	(134,282)	(01,001)	(2,027,985)
Additions to segment non-current	添置分部非流動資產	(1,000,110)	02,000	(101,202)		(2,02.,000)
assets		1,178,046	_	323,050	554,152	2,055,248
Other material non-cash item:	其他重大非現金項目:	.,		0,000	10.,.01	_,:::;10
 Net fair value gains on 	一 投資物業公允值淨收益					
investment properties		_	1,096,530	_	_	1,096,530
As at 31 December 2017	於二零一七年十二月三十一日		1,000,000			1,000,000
		104,245,494	27,110,699	74,932,427	9.804.773	216,093,393
 Segment assets * Certain comparative figures h current year's presentation. 	分部資產 ave been reclassified to confor	104,245,494 m to the		74,932,427 5干比較數字已 1。	9,804,773 已配合本年度之	

4

综合財務報表附註 For the year ended 31 December 2018 截至二零一八年十二月三十一日止年度

10. SEGMENT INFORMATION (Continued)

10. 分部資料(續)

Reconciliations of segment revenue and profit or 分部收益及損益之對賬: loss:

		2018	2017
		二零一八年	二零一七年
		HK\$	HK\$
		港元	港元
Davaana	비는 구국		
Revenue Total revenue of reportable segments	收益 司中帮公認之确收关	050.000.400	
Elimination of intersegment revenue	可申報分部之總收益 抵銷分部間收益	252,363,498	219,516,957
	14. 朝刀 即 同 收 益		
Consolidated revenue	綜合收益	252,363,498	219,516,957
		2018	2017
		二零一八年	二零一七年
		HK\$	HK\$
		港元	港元
Profit or loss	損益		
Total loss of reportable segments	可申報分部之總虧損	(22,939,219)	(6,748,230)
Unallocated finance costs	未分配融資成本	(147,945)	(-, -, -, -, -, -, -, -, -, -, -, -, -, -
Unallocated corporate income	未分配企業收入	9,578	_
Unallocated corporate expenses	未分配企業開支	(12,092,089)	(2,364,532)
Consolidated loss for the year	年內綜合虧損	(35,169,675)	(9,112,762)
			(0,112,102)
Reconciliations of segment assets:	分部資產對賬:		
Assets	資產		
Total assets of reportable segments	可申報分部之總資產	238,251,732	216,093,393
Unallocated deposits, other receivables and	未分配按金、其他應收款項及		007 700
prepayments	預付款項	158,287	637,739
Unallocated cash and bank balances	未分配現金及銀行結餘	7,641,478	16,018,739
Unallocated other corporate assets	未分配其他企業資產	453,170	2,802

綜合財務報表附註

For the year ended 31 December 2018 截至二零一八年十二月三十一日止年度

10. SEGMENT INFORMATION (Continued)

Geographical information:

The Group's revenue from external customers by location of customers and information about its non-current assets by location of assets are detailed below:

10. 分部資料(續)

地區資料:

本集團按客戶地點劃分來自外部客戶之收 益以及按資產地點劃分非流動資產之資料 詳情如下:

			enue 益		ent assets 助資產
		2018	2017	2018	2017
		二零一八年	二零一七年	二零一八年	二零一七年
		HK\$	HK\$	HK\$	HK\$
		港元	港元	港元	港元
Hong Kong	香港	207,581,258	186,168,120	16,197,118	16,194,447
PRC excluding Hong Kong	中國(不包括香港)	39,067,818	33,348,837	11,178,537	24,790,006
East and South East Asia	東亞及東南亞	5,714,422		63,137,731	
Consolidated total	合計	252,363,498	219,516,957	90,513,386	40,984,453

Revenue from major customer:

來自主要客戶之收益:

		2018 二零一八年 HK\$ 港元	2017 二零一七年 HK\$ 港元
Stainless steel furnishings segment Customer A	不銹鋼傢俱分部 客戶A	238,848,093	205,546,160

11. EMPLOYEE BENEFITS EXPENSE

11. 僱員福利開支

		2018 二零一八年 HK\$ 港元	2017 二零一七年 HK\$ 港元
Employee benefits expense (including directors' emoluments) (note 12): Fees Salaries, bonuses and allowances Equity-settled share-based payments Retirement benefit scheme contributions	僱員福利開支(包括董事酬金) (附註12): 袍金 薪金、花紅及津貼 以股權結算的股份支付款項 退休福利計劃供款	387,000 52,351,552 2,271,000 14,427,847 69,437,399	360,000 40,638,552 5,199,986 46,198,538

综合財務報表附註 For the year ended 31 December 2018 截至二零一八年十二月三十一日止年度

11. **EMPLOYEE BENEFITS EXPENSE** (Continued)

Five highest paid individuals

11. 僱員福利開支(續)

五名最高薪酬人士

The five highest paid individuals in the Group during the year included one (2017: one) director whose emoluments are reflected in the analysis presented in note 12. The emoluments of the remaining four (2017: four) individuals are set out below:

年內本集團五名最高薪酬人士包括一名(二 零一七年:一名)董事,其酬金載於附註12 所列之分析內。餘下四名(二零一七年:四 名)人士的酬金載列如下:

		2018 二零一八年 HK\$ 港元	2017 二零一七年 HK\$ 港元
Basic salaries and allowances Discretionary bonus	基本薪金及津貼 酌情花紅	3,304,940 70,911	3,445,966 —
Retirement benefit scheme contributions	退休福利計劃供款	46,500	43,500
		3,422,351	3,489,466

The emoluments fell within the following band:

酬金介乎下列範圍之間:

			individuals 數
		2018 二零一八年	2017 二零一七年
Nil to HK\$1,000,000 HK\$1,000,001 to HK\$1,500,000	零至1,000,000港元 1,000,001港元至1,500,000港元	1	2 2

綜合財務報表附註

For the year ended 31 December 2018 截至二零一八年十二月三十一日止年度

12. BENEFITS AND INTERESTS OF DIRECTORS

(a) Directors' emoluments

The remuneration of every director is set out below:

12. 董事福利及權益

Emoluments paid or receivable in respect of a person's services as a director, whether of the Company or its subsidiary undertaking 就個人擔任董事(不論為本公司或其附屬公司職務)職務已付或應收酬金 Emoluments paid or receivable in respect of director's other services in connection Remunerations with the paid or management of the affairs (Note i) Employer's receivable Estimated contribution to in respect of of the money a retirement accepting Company or Discretionary value of other benefit office Housing its subsidiary Fees Salaries bonus benefits scheme as director allowance undertaking 就董事管理 本公司或 其附屬公司 (附註i) 僱主就退休 就接受董事 業務事宜的 其他利益估計 福利計劃 職務已付或 其他服務已付 袍金 薪金 酌情花紅 貨幣價值 之供款 應收薪酬 房屋津貼 或應收酬金 HK\$ HK\$ HK\$ HK\$ HK\$ HK\$ HK\$ HK\$ 港元 港元 港元 港元 港元 港元 港元 港元

Name of director Executive directors – Mr. Cheng Ting Kong – Ms. Yeung So Mui – Mr. Luk Wai Keung – Mr. Leung Kwok Yin	董事姓名 執行董事 一 楊 陸軍 港先生 一 楊 煒 弹 5 大生 一 梁 國 賢先生		130,000 130,000 1,417,500 216,000	- - 105,000 134,000	 2,271,000 	6,500 6,500 18,000 18,900				136,500 136,500 3,811,500 368,900
Independent non-executive directors — Mr. Tse Ting Kwan — Mr. Fung Tze Wa — Mr. Ting Wong Kacee	獨立非執行董事 一 謝庭均先生 一 馮子華先生 一 丁煌先生	129,000 129,000 129,000	- -	- -	-	- - -	-		- - -	129,000 129,000 129,000
Total for 2018	二零一八年總額	387,000	1,893,500	239,000	2,271,000	49,900	_	_	_	4,840,400

(a) 董事酬金

每名董事之薪酬如下:

Total

總計

HK\$

港元

164 Imperium Group Global Holdings Limited Annual Report 2018

Emolumente

综合財務報表附註 For the year ended 31 December 2018 截至二零一八年十二月三十一日止年度 12. 董事福利及權益(續)

12. **BENEFITS AND INTERESTS OF DIRECTORS**

(Continued)

Directors' emoluments (Continued) (a)

董事酬金(續)

Emoluments paid or receivable in respect of a person's services as a director, whether of the Company or its subsidiary undertaking 就個人擔任董事(不論為本公司或其附屬公司職務)職務已付或應收酬金

(a)

									Emoluments	
									paid or	
									receivable in	
									respect of	
									director's other	
							Remunerations		services in	
							paid or		connection with	
						Employer's	receivable		the management	
					Estimated	contribution to	in respect of		of the affairs of	
					money	a retirement	accepting		the Company	
				Discretionary	value of other	benefit	office	Housing	or its subsidiary	
		Fees	Salaries	bonus	benefits	scheme	as director	allowance	undertaking	Total
									就董事管理	
									本公司或	
									其附屬公司	
						僱主就退休	就接受董事		業務事宜的	
					其他利益估計	福利計劃	職務已付或		其他服務已付	
		袍金	薪金	酌情花紅	貨幣價值	之供款	應收薪酬	房屋津貼	或應收酬金	總計
		HK\$	HK\$	HK\$	HK\$	HK\$	HK\$	HK\$	HK\$	HK\$
		港元	港元	港元	港元	港元	港元	港元	港元	港元
Name of director	董事姓名									
Executive directors	執行董事									
 Mr. Cheng Ting Kong 	一 鄭丁港先生	-	120,000	-	-	6,000	-	-	-	126,000
 Ms. Yeung So Mui 	一 楊素梅女士	-	120,000	-	-	6,000	-	-	-	126,000
– Mr. Luk Wai Keung	一 陸偉強先生	-	1,255,000	114,413	-	18,000	-	-	-	1,387,413
– Mr. Leung Kwok Yin	一 梁國賢先生	-	216,000	134,000	-	9,495	-	-	-	359,495
Independent non-executive	獨立非執行董事									
directors										
– Mr. Tse Ting Kwan	一 謝庭均先生	120,000	_	_	_	_	_	_	_	120,000
- Mr. Fung Tze Wa	一 馮子華先生	120,000	_	_	_	_	_	_	_	120,000
- Mr. Ting Wong Kacee	一丁煌先生	120,000	-	_	-	-	_	-	-	120,000
T-1-1 (000.000	1 744 000	010 110		00.105				0.050.000
Total for 2017	二零一七年總額	360,000	1,711,000	248,413	-	39,495	_	-	-	2,358,908

Notes: (i) Estimated money values of other benefits include fair value of share options granted.

附註: (i) 其他利益估計貨幣價值包括授 出購股權之公允值。

Neither the chief executive nor any of the directors waived any emoluments during the year (2017: HK\$Nil).

年內,概無高級行政人員或任何董 事放棄任何酬金(二零一七年:零港 元)。

For the year ended 31 December 2018 截至二零一八年十二月三十一日止年度

- 12. BENEFITS AND INTERESTS OF DIRECTORS
- 12. 董事福利及權益(續)

(Continued)

- (b) The information about loans, quasi-loans and other dealings entered into by the Company or subsidiary undertaking of the Company in favour of controlled body corporates of Mr. Leung Kwok Yin is as follows:
- (b) 有關本公司或本公司附屬公司 以梁國賢先生之控制法團為受 益人之貸款、準貸款及其他交 易之資料如下:

Name of borrower 借款人姓名		Total amount payable 應付總額 HK\$ 港元	Outstanding amount at the beginning of the year 於年初尚未 償還金額 HK\$ 港元	Outstanding amount at the end of the year 於年末尚未 償還金額 HK\$ 港元	Maximum outstanding amount during the year 年內未償還 最高金額 HK\$ 港元	Amount due but not paid 已到期但 未支付金額 HK\$ 港元	Provision for doubtful debts made 已作出 呆販撥備 HK\$ 港元	Term 期限	Interest rate 利率	Security 擔保
As at 31 December 2018 Amounts due from related	於二零一八年 十二月三十一日 應收關聯公司款項:									
companies: JF Household Furnishings (BVI) Ltd	捷豐家居用品(維爾京群島) 有限公司	4,737,354	4,737,354	4,737,354	4,737,354	-	-	No fixed repayment 無固定還款	Interest free 免息	Unsecured 無抵押
Total for 2018	二零一八年總額	4,737,354	4,737,354	4,737,354		_	-			
As at 31 December 2017 Amounts due from related companies: JF Household Furnishings (BVI) Ltd	於二零一七年 十二月三十一日 應收關聯公司款項: 捷豐家居用品(維爾京群島) 有限公司	4,737,354	4,737,354	4,737,354	4,737,354	-	-	No fixed repayment	Interest free	Unsecured
Total for 2017	二零一七年總領	4,737,354	4,737,354	4,737,354		-	_	無固定還款	免息	無抵押

(c) Directors' material interests in transactions, arrangements or contracts

Save as disclosed in this consolidated financial statements, no significant transactions, arrangements and contracts in relation to the Group's business to which the Company was a party and in which a director of the Company and the director's connected party had a material interest, whether directly or indirectly, subsisted at the end of the year or at any time during the year.

(c) 董事於交易、安排或合約中的 重大權益

> 除於本綜合財務報表所披露者外, 本集團概無就其業務訂立本公司為 其中訂約方及本公司董事及董事關 連人士直接或間接擁有重大權益而 於年終或年內任何時間仍然存續的 重大交易、安排或合約。

综合財務報表附註 For the year ended 31 December 2018 截至二零一八年十二月三十一日止年度

13. FINANCE COSTS

13. 融資成本

		2018 二零一八年 HK\$ 港元	2017 二零一七年 HK\$ 港元
Interest on bank borrowings and overdrafts Interest on other borrowings	銀行借貸及透支利息 其他借貸利息	2,432,412 359,586	1,992,569 93,378
		2,791,998	2,085,947

14. **INCOME TAX EXPENSE**

14. 所得税開支

所得税已於損益內確認如下: (a) Income tax has been recognised in profit or loss as (a) following:

		2018 二零一八年 HK\$ 港元	2017 二零一七年 HK\$ 港元
Current tax — PRC Enterprise Income Tax	即期税項 — 中國企業所得税		
Provision for the year Under-provision in prior years	本年度撥備 過往年度撥備不足	1,955,869 —	1,531,513 348,021
		1,955,869	1,879,534
Current tax — Hong Kong Profits Tax Provision for the year Under/(over)-provision in prior years	即期税項 — 香港利得税 本年度撥備 過往年度撥備不足/(超額撥備)	12,176 (10,627)	148,450 1
		1,549	148,451
Current tax - Malaysia Corporate Tax Provision for the year	即期税項 ─馬來西亞企業税 本年度撥備	9,084	
		1,966,502	2,027,985

Hong Kong Profits Tax has been provided at a rate of 16.5% (2017: 16.5%) on the estimated assessable profit for the year ended 31 December 2018.

截至二零一八年十二月三十一日止 年度,香港利得税乃按估計應課税溢 利税率16.5%(二零一七年:16.5%) 作出撥備。

For the year ended 31 December 2018 截至二零一八年十二月三十一日止年度

14. INCOME TAX EXPENSE (Continued)

 Income tax has been recognised in profit or loss as following: (Continued)

On 21 March 2018, the Inland Revenue (Amendment) (No. 7) Bill 2017, which introduces a two-tiered profits tax regime, was substantively enacted. Under the two-tiered profits tax regime, the first HK\$2 million of assessable profits of qualifying corporations will be taxed at 8.25% with effect from the year assessment 2018/2019. Profits above HK\$2 million will continue to be subject to the tax rate of 16.5%.

PRC Enterprise Income Tax has been provided at a rate of 25% (2017: 25%) on the estimated assessable profit for the year ended 31 December 2018.

Malaysia Corporate Tax has been provided at a rate of 24% on the estimated assessable profit for the year ended 31 December 2018.

Tax charge on profits assessable elsewhere have been calculated at the rates of tax prevailing in the countries in which the Group operates, based on existing legislation, interpretations and practices in respect thereof.

- **14. 所得税開支**(續)
 - (a) 所得税已於損益內確認如下:(續)

於二零一八年三月二十一日,引入 兩級制利得税税率制度的二零一七 年税務(修訂)(第7號)條例草案已實 質上制定。根據兩級制利得税税率 制度,合資格企業首2,000,000港元 之應課税溢利將由二零一八/二零 一九課税年度起按8.25%之税率徵收 税項。超過2,000,000百萬港元之溢 利將繼續按16.5%之税率徵收税項。

截至二零一八年十二月三十一日止 年度,中國企業所得税乃按估計應課 税溢利税率25%(二零一七年:25%) 作出撥備。

截至二零一八年十二月三十一日止 年度,馬來西亞企業税乃按估計應 課税溢利税率24%作出撥備。

其他地區應課税溢利之税項開支乃 採用本集團經營所在國家當前税率 根據現行的相關法例、詮釋及慣例 計算。

综合財務報表附註 For the year ended 31 December 2018 截至二零一八年十二月三十一日止年度

14. **INCOME TAX EXPENSE** (Continued)

14. 所得税開支(續)

- The reconciliation between the income tax expense and (b) the product of loss before tax multiplied by the PRC Enterprise Income Tax rate is as follows:
- 所得税開支與除税前虧損乘中國企 (b) 業所得税税率之乘積對賬如下:

		2018 二零一八年 HK\$ 港元	2017 二零一七年 HK\$ 港元
Loss before tax	除税前虧損	(33,203,173)	(7,084,777)
Tax at the PRC Enterprise Income Tax	按中國企業所得税税率25%計税		
rate of 25%		(8,300,793)	(1,771,194)
Tax effect of income that is not taxable	毋須課税收入的税務影響	(987,989)	(33,642)
Tax effect of expenses that are not	不可扣税開支的税務影響		
deductible		448,415	2,904,665
Effect of different tax rates of	附屬公司不同税率的影響		
subsidiaries		5,855,915	723,392
(Over)/under-provision in prior years	過往年度(超額撥備)/撥備不足	(10,627)	348,022
Tax effect of utilisation of tax losses	動用先前未確認税項虧損的		
not previously recognised	税務影響	—	(123,850)
Tax effect of unrecognised tax losses	未確認税項虧損的税務影響	4,972,254	—
Tax effect of temporary differences	未確認暫時差額的税務影響		
not recognised		(10,673)	(19,408)
Income tax expense	所得税開支	1,966,502	2,027,985

綜合財務報表附註

For the year ended 31 December 2018 截至二零一八年十二月三十一日止年度

15. LOSS FOR THE YEAR

15. 年內虧損

The Group's loss for the year is stated after (crediting)/charging the following:

本集團之年內虧損乃經(計入)/扣除下列 各項列賬:

		2018 二零一八年 HK\$ 港元	2017 二零一七年 HK \$ 港元
Auditor's remuneration	核數師酬金	810,000	730,000
Cost of inventories sold	已出售存貨成本	224,610,225	198,100,254
Depreciation	折舊	4,492,096	3,250,993
Written off of deposits paid for acquisition of	撇銷就收購長期資產之		
long term assets (Note a)	已付按金(附註a)	4,830,038	_
Operating lease charges – buildings	經營租賃費用 — 建築物	4,612,813	3,148,834
Equity-settled share-based payments to	向顧問支付之以股權結算之		
consultant	股份支付款項	1,934,907	_
Net exchange losses	淨匯兑虧損	305,504	1,437,311

Cost of inventories sold includes staff costs and depreciation of approximately HK\$44,496,000 (2017: HK\$33,230,000) which are included in the amounts disclosed separately above.

Note:

(a) Due to the unsatisfactory development progress and quality of respective games, the results of the market research and testing are far poorer than the management's expectation. Deposits paid for acquisition of long term assets is written off by HK\$4,830,038 (2017: Nii).

16. DIVIDEND

No dividend has been paid or declared by the Company during the year (2017: Nil).

已出售存貨成本包括員工成本及折舊約 44,496,000港元(二零一七年:33,230,000港 元),已計入上述分別披露之款項內。

附註:

(a) 由於個別遊戲之開發進度及質素未如理想, 市場調查及測試結果遠遜於管理層預期。收 購長期資產的已付按金撇銷4,830,038港元(二 零一七年:無)。

16. 股息

年內,本公司並無派付或宣派股息(二零 一七年:無)。

综合財務報表附註 For the year ended 31 December 2018 截至二零一八年十二月三十一日止年度

17. LOSS PER SHARE

17. 每股虧損

The calculation of the basic and diluted loss per share is based on the following:

每股基本及攤薄虧損乃根據下列數據計算:

		2018 二零一八年 HK\$ 港元	2017 二零一七年 HK\$ 港元
Loss Loss for the purpose of calculating basic and diluted loss per share	虧損 用於計算每股基本及攤薄虧損的 虧損	(34,901,161)	(9,112,762)
		2018 二零一八年	2017 二零一七年
Number of shares Weighted average number of ordinary shares for the purpose of calculating basic and diluted loss per share	股份數目 用於計算每股基本及攤薄虧損之 普通股加權平均數	287,206,000	287,206,000

The Company's share options as at 31 December 2018 do not give rise to any dilutive effect to the loss per share.

於二零一八年十二月三十一日,本公司之 購股權並無對每股虧損產生任何攤薄作用。

综合財務報表附註 For the year ended 31 December 2018 截至二零一八年十二月三十一日止年度

18. **PROPERTY, PLANT AND EQUIPMENT**

18. 物業、廠房及設備

		Leasehold improvement	Plant and machinery	Furniture, fixtures and equipment 傢俬、裝置及	Motor vehicles	Leasehold buildings	Total
		租賃裝修	廠房及機械	設備	車輛	租賃樓宇	總計
		HK\$	HK\$	HK\$	HK\$	HK\$	HK\$
		港元	港元	港元	港元	港元	港元
Cost	成本						
At 1 January 2017	於二零一七年一月一日	4,212,075	32,251,863	2,594,562	1,559,649	_	40,618,149
Additions	添置	241,702	892,604	920,942	_	_	2,055,248
Disposal	出售		(217,127)		_	_	(217,127)
Exchange differences	匯兑差異	309,196	2,415,682	212,828	123,018	_	3,060,724
At 31 December 2017 and	於二零一七年十二月三十一日及						
1 January 2018	二零一八年一月一日	4,762,973	35,343,022	3,728,332	1,682,667	_	45,516,994
Acquisition of subsidiaries	收購附屬公司	59,410	—	49,297		3,998,309	4,107,016
Additions	添置	1,275,336	739,997	1,286,225	9,648	_	3,311,206
Disposal	出售		(96,107)	_	_	_	(96,107)
Write off	撤銷	_		(228,508)	_	_	(228,508)
Exchange differences	匯兑差異	(247,470)	(1,699,729)	(177,084)	(84,607)	(63,398)	(2,272,288)
At 31 December 2018	於二零一八年十二月三十一日	5,850,249	34,287,183	4,658,262	1,607,708	3,934,911	50,338,313
Accumulated depreciation	累計折舊						
At 1 January 2017	於二零一七年一月一日	627,412	21,714,392	2,092,201	952,660	_	25,386,665
Charge for the year	年內折舊	1,027,624	1,750,436	351,869	121,064	_	3,250,993
Disposal	出售	.,02.,02.	(61,881)			_	(61,881)
Exchange differences	匯兑差異	66,706	1,689,167	173,497	79,773		2,009,143
At 31 December 2017 and 1 January	於二零一七年十二月三十一日及						
2018	二零一八年一月一日	1,721,742	25,092,114	2,617,567	1,153,497	_	30,584,920
Charge for the year	年內折舊	1,363,808	2,077,998	879,468	134,055	36,767	4,492,096
Disposal	出售		(27,082)	_	_	_	(27,082)
Write off	₩ 揃	_	(=:,00=)	(228,508)	_	_	(228,508)
Exchange differences	匯兑差異	(111,722)	(1,238,834)	(143,551)	(63,024)	79	(1,557,052)
At 31 December 2018	於二零一八年十二月三十一日	2,973,828	25,904,196	3,124,976	1,224,528	36,846	33,264,374
Carrying amount At 31 December 2018	賬面值 於二零一八年十二月三十一日	0.076.401	0 000 007	1 500 006	202 100	2 200 065	17 079 090
		2,876,421	8,382,987	1,533,286	383,180	3,898,065	17,073,939
At 31 December 2017	於二零一七年十二月三十一日	3,041,231	10,250,908	1,110,765	529,170	-	14,932,074

综合財務報表附註 For the year ended 31 December 2018 截至二零一八年十二月三十一日止年度

INVESTMENT PROPERTIES 19.

20.

GOODWILL

19. 投資物業

		2018 二零一八年 HK\$ 港元	2017 二零一七年 HK\$ 港元
At 1 January	於一月一日	17,750,320	15,901,163
Acquisition of subsidiaries	收購附屬公司	23,982,205	_
Disposal of subsidiaries	出售附屬公司	(10,098,000)	_
Fair value gains	公允值收益	439,875	1,096,530
Exchange differences	匯兑差異	(918,820)	752,627
At 31 December	於十二月三十一日	31,155,580	17,750,320

Investment properties were revalued at 31 December 2018 and 2017 on the open market value basis by reference to market evidence of recent transactions for similar properties by Asset Appraisal Limited and Jones Lang LaSelle Corporate Appraisal and Advisory Limited, independent firms of chartered surveyors.

Valuation for investment properties was derived using the market comparable approach based on recent market prices with certain adjustments being made to the market observable data.

投資物業於二零一八年及二零一七年十二 月三十一日由獨立專業測量師中誠達資產 評值顧問有限公司及仲量聯行企業評估及 諮詢有限公司參考類似物業之近期交易市 場價值按公開市場價值基準重估。

投資物業估值乃基於對市場可觀察數據作 出若干調整之近期市價採用市場比較法得 出。

20. 商譽

		20 二零一 H 港
Cost	成本	
At 1 January	於一月一日	
Arising on acquisition of subsidiaries	於收購附屬公司時產生	
(note 39(a))	(附註39(a))	16,482,2
At 31 December	於十二月三十一日	16,482,2
Accumulated impairment losses	累計減值虧損	
At 1 January and 31 December	於一月一日及十二月三十一日	
Carrying amount	賬面值	
At 31 December	於十二月三十一日	16,482,5

For the year ended 31 December 2018 截至二零一八年十二月三十一日止年度

20. GOODWILL (Continued)

Goodwill acquired in a business combination is allocated, at acquisition, to the cash generating units ("CGUs") that are expected to benefit from that business combination. The carrying amount of goodwill had been allocated as follows:

20. 商譽(續)

在業務合併中收購之商譽於收購時分配予 預期將從該業務合併中獲益的現金產生單 位(「現金產生單位」)。商譽的賬面值分配 如下:

		2018 二零一八年
		HK\$
		港元
Mobile games:	手機遊戲:	
Cubinet Interactive (MSC) Sdn. Bhd.	Cubinet Interactive (MSC) Sdn.Bhd.	16,482,214

The recoverable amounts of the CGUs have been determined on the basis of their value in use using discounted cash flow method. The key assumptions for the discounted cash flow method are those regarding the discount rates, growth rates and budgeted gross margin and turnover during the period. The Group estimates discount rates using pre-tax rates that reflect current market assessments of the time value of money and the risks specific to the CGUs. The growth rates are based on long-term average economic growth rate of the geographical area in which the businesses of the CGUs operate. Budgeted gross margin and turnover are based on past practices and expectations on market development.

The Group prepares cash flow forecasts derived from the most recent financial budgets approved by the directors for the next five years with the residual period using the growth rate of 2.32%. This rate does not exceed the average long-term growth rate for the relevant markets.

The rate used to discount the forecast cash flows from the Group's mobile game activities is 18.18%.

21. FINANCIAL ASSETS AT FVTOCI

現金產生單位之可收回金額乃採用貼現現 金流量法根據其使用價值釐定。貼現現金 流量法的主要假設為期內的貼現率、增長 率、預計毛利率及營業額的假設。本集團 採用税前比率估計貼現率,而有關税前比 率乃反映目前市場對金錢時間價值及現金 產生單位結有風險的評估。增長率以現金 產生單位經營業務所在地區的長遠平均經 過往慣例及對市場發展的預期為基礎。

本集團根據董事審批未來五年餘下期間的 最近期財務預算,按增長率2.32%編製現金 流量預測。此比率並無超出有關市場的長 遠平均增長率。

用以貼現本集團手機遊戲業務的預測現金 流量的比率為18.18%。

21. 按公允值計入其他全面收益之金融 資產

		2018	2017
		二零一八年	二零一七年
		HK\$	HK\$
		港元	港元
Unlisted equity securities	非上市股本證券	3,869,996	_

23.

綜合財務報表附註

For the year ended 31 December 2018 截至二零一八年十二月三十一日止年度

無形資產

22. DEPOSITS PAID FOR ACQUISITION OF LONG-TERM ASSETS

22. 收購長期資產的已付按金

		2018	2017
		二零一八年	二零一七年
		HK\$	HK\$
		港元	港元
Prepayment of mobile game license rights	手機遊戲特許權的預付款項	1,175,100	7,802,060

23. INTANGIBLE ASSETS

Game intellectual Money properties and lending licenses Game software license Total 遊戲知識 產權及版權 遊戲軟件 放債牌照 總計 HK\$ HK\$ HK\$ HK\$ 港元 港元 港元 港元 Cost 成本 At 1 January 2017, 於二零一七年一月一日、二零 31 December 2017 and 一七年十二月三十一日及 1 January 2018 二零一八年一月一日 499,999 499,999 Acquisition of subsidiaries 收購附屬公司 15,221,150 5,102,500 20,323,650 _ Additions 添置 2,863,584 2,863,584 _ Exchange differences 匯兑差異 (247,945) (14,730)(262,675) _ At 31 December 2018 於二零一八年十二月三十一日 17,836,789 5,087,770 499,999 23,424,558 Accumulated amortisation and 累計攤銷及減值虧損 impairment losses 於二零一十年一月一日、二零 At 1 January 2017, 31 December 2017 and 一七年十二月三十一日及 1 January 2018 二零一八年一月一日 Amortisation 2,660,808 2,660,808 攤銷 Exchange differences 匯兑差異 7,193 7,193 At 31 December 2018 於二零一八年十二月三十一日 2,668,001 2,668,001 **Carrying amount** 賬面值 At 31 December 2018 於二零一八年十二月三十一日 15,168,788 5,087,770 499,999 20,756,557 At 31 December 2017 於二零一七年十二月三十一日 499,999 _ 499,999

For the year ended 31 December 2018 截至二零一八年十二月三十一日止年度

23. INTANGIBLE ASSETS (Continued)

The Group's license of HK\$499,999 (2017: HK\$499,999) at 31 December 2018 is assessed as having indefinite useful life because the license has a limited term of 1 year but would be able to be renewed annually at minimal cost. The directors of the Company are of the opinion that the Group would renew the license continuously and any conditions necessary to obtain renewal would be satisfied. The license will not be amortised until its useful life is determined to be finite.

At 31 December 2018, management of the Group determined that there was no impairment of the cash-generating unit ("CGU") containing the license with indefinite useful life. The recoverable amount of the CGU containing the license has been determined on a value in use calculation. The Group prepared cash flow forecasts derived from the most recent financial budgets approved by the directors for the next 3 year period.

The rate used to discount the forecast cash flows is 12% (2017: 12%).

The average remaining amortisation period of game intellectual properties and licenses and game software are 2 to 3 years and 3 years respectively.

24. INVENTORIES

23. 無形資產(續)

於二零一八年十二月三十一日,本集團的 牌照499,999港元(二零一七年:499,999港 元)評估為具無限可使用年期,因該牌照的 合法年期為1年,惟每年可按輕微成本重 續。本公司董事認為,本集團將持續重續 牌照及將達成取得續新的任何必要條件。 牌照將不會攤銷,直至其可使用年期釐定 為有限。

於二零一八年十二月三十一日,本集團管 理層釐定其包含擁有無限可使用年期之牌 照之現金產生單位(「現金產生單位」)並無 出現減值。包含牌照之現金產生單位之可 收回金額乃按照所計算之使用價值釐定。 本集團基於經董事批准未來3年期間之最近 財政預算作出現金流量預測。

現金流預測所採用貼現率為12%(二零一七 年:12%)。

遊戲知識產權及版權以及遊戲軟件的餘下 平均攤銷期分別為2至3年及3年。

24. 存貨

		2018	2017
		二零一八年	二零一七年
		нк	HK\$
		港元	港元
Raw material	原材料	10,138,320	11,500,271
Work in progress	在製品	10,322,500	16,021,614
Finished goods	製成品	7,012,837	4,030,490
		27,473,657	31,552,375

綜合財務報表附註

For the year ended 31 December 2018 截至二零一八年十二月三十一日止年度

25. LOAN RECEIVABLES

TRADE RECEIVABLES

26.

25. 應收貸款

The maturity profile of loan receivables at the reporting date is analysed by the remaining periods to their contractual maturity dates as follows: 於報告日期應收貸款按餘下日期至其合約 日期之到期情況如下:

			1
		2018	2017
		二零一八年	二零一七年
		HK\$	HK\$
		港元	港元
Within one year	一年內	23,462,019	50,000,000

The carrying amounts of the loan and interest receivables are denominated in HKD.

At 31 December 2018 and 2017, all loan and interest receivables are unsecured, bear interest at fixed rates and are repayable with fixed terms agreed with the customers.

應收貸款及利息之賬面值乃按港元列值。

於二零一八年及二零一七年十二月三十一 日,所有應收貸款及利息為無抵押,按固 定利率計息及按與客戶協定的固定期限償 還。

26. 應收貿易賬款

		2018 二零一八年	2017 二零一七年
		HK\$ 港元	HK\$ 港元
Trade receivables	應收貿易賬款	26,535,164	27,569,273

For the year ended 31 December 2018 截至二零一八年十二月三十一日止年度

26. TRADE RECEIVABLES (Continued)

The Group's trading terms with customers are mainly on credit. The credit terms generally range from 30 to 90 days. The aging analysis of the Group's trade receivables, based on the invoice date, and net of allowance, is as follows:

26. 應收貿易賬款(續)

本集團主要以信貸條款與客戶進行交易。 信貸期一般介乎30至90天。本集團應收貿 易賬款按發票日期及扣除撥備後之賬齡分 析如下:

		2018	2017
		二零一八年	二零一七年
		HK\$	HK\$
		港元	港元
0–30 days	0至30天	23,041,376	27,483,226
31–60 days	31至60天	1,358,705	86,047
61–90 days	61至90天	276,732	_
Over 90 days	90天以上	1,858,351	_
		26,535,164	27,569,273
		2018	2017
		二零一八年	二零一七年
		HK\$	HK\$
		港元	港元
HKD	港元	999,844	19,300
RMB	人民幣	22,542,522	27,549,973
USD	美元	2,992,798	_
		26,535,164	27,569,273
			21,000,210

27. DEPOSITS, OTHER RECEIVABLES AND PREPAYMENTS

Group

27. 按金、其他應收款項及預付款項

本集團

		[]	
		2018	2017
		二零一八年	二零一七年
		HK\$	HK\$
		港元	港元
Deposit	按金	890,903	2,062,019
Prepayments	預付款項	12,639,101	381,412
Other receivables	其他應收款項	3,352,836	3,054,048
		16,882,840	5,497,479

綜合財務報表附註

For the year ended 31 December 2018 截至二零一八年十二月三十一日止年度

28. FINANCIAL ASSETS AT FAIR VALUE THROUGH 28. 按公允值計入損益之金融資產 PROFIT OR LOSS

		2018	2017
		二零一八年	二零一七年
		HK\$	HK\$
		港元	港元
Wealth management products	財富管理產品	9,108,800	16,185,150

The carrying amounts of the above financial assets are mandatorily measured at fair value through profit or loss in accordance with HKFRS 9.

The investments included above represent investments in unlisted equity securities that offer the Group the opportunity for return through interest income and fair value gains.

29. CASH AND BANK BALANCES

At 31 December 2018, the cash and bank balances of the Group denominated in RMB amounted to approximately HK\$18,328,887 (2017: HK\$8,007,561). Conversion of RMB into foreign currencies is subject to the PRC's Foreign Exchange Control Regulations and Administration of Settlement, Sale and Payment of Foreign Exchange Regulations.

The carrying amounts of the Group's cash and bank balances are denominated in the following currencies:

上述金融資產之賬面值根據香港財務報告 準則第9號強制按公允值計入損益計量。

上述所包括之投資指於非上市股本證券之 投資,透過利息收入及公允值收益為本集 團提供回報之機會。

29. 現金及銀行結餘

於二零一八年十二月三十一日,本集團 以人民幣列值之現金及銀行結餘約為 18,328,887港元(二零一七年:8,007,561港 元)。人民幣兑換為外幣須遵循中國外匯管 理條例以及結匯、售匯及付匯管理規定。

本集團之現金及銀行結餘賬面值乃按下列 貨幣列值:

		2018 二零一八年 HK\$ 港元	2017 二零一七年 HK\$ 港元
HKD RMB USD MYR THB Philippine Piso NTD	港元 人民幣 美元 馬來西亞令吉 泰銖 菲律賓披索 新台幣	24,580,315 18,328,887 2,062,499 1,121,513 404,119 104,686 736,257	48,211,858 8,007,561 7,170 – – – –
		47,338,276	56,226,589

综合財務報表附註 For the year ended 31 December 2018 截至二零一八年十二月三十一日止年度

TRADE PAYABLES 30.

應付貿易賬款 30.

		2018 二零一八年 HK\$ 港元	2017 二零一七年 HK\$ 港元
Trade payables	應付貿易賬款	17,315,023	14,311,638

The Group normally obtains credit terms ranging from 30 to 90 days from its suppliers.

供應商一般授予本集團30至90天的信貸期。

The aging analysis of trade payables, based on the date of receipt of goods, is as follows:

應付貿易賬款按收取貨物日期之賬齡分析 如下:

		2018	2017
		二零一八年	二零一七年
		HK\$	HK\$
		港元	港元
0–30 days	0至30天	13,342,940	12,020,671
31–60 days	31至60天	957,688	2,237,345
61–90 days	61至90天	1,189,412	11,280
Over 90 days	90天以上	1,824,983	42,342
		-,,	
		17,315,023	14,311,638
		2018	2017
		二零一八年	二零一七年
		HK\$	HK\$
		港元	港元
		/8/0	, 5 / 6
2112			
RMB	人民幣	13,123,132	14,311,638
USD	美元	4,191,891	_
		17,315,023	14,311,638

綜合財務報表附註

For the year ended 31 December 2018 截至二零一八年十二月三十一日止年度

31. DUE TO RELATED COMPANIES

As at 31 December 2018, included in amounts due to related companies of HK\$30,000,000 (2017: HK\$Nil) represented loan from a related party. The loan was unsecured, interest bearing at 2.00% per annum and repayable within one year. The remaining balances are unsecured, interest-free and have no fixed repayment terms.

32. OTHER PAYABLES AND ACCRUALS

31. 應付關聯公司款項

於二零一八年十二月三十一日,應付關聯 公司款項中有30,000,000港元(二零一七年: 零港元)指來自一名關聯方之貸款。該貸款 為無抵押,按年息2.00%計息及須於一年內 償還。餘下結餘為無抵押、免息及並無固 定還款期。

32. 其他應付款項及應計項目

				2018 二零一八年 HK\$ 港元	2017 二零一七年 HK\$ 港元
Current liabilities Deposits received Accruals Receipt in advance Loan from third parties (Note a) Royalty payable — current portion (Note b) Other payables	流動負債 已收按金 應計項目 預收款項 來自第三方之貸款 應付專利權費 — 則 (附註b) 其他應付款項			569,267 30,669,569 527,397 3,500,000 6,391,165 5,063,995	37,156 13,144,199 — 10,222,025 — 4,194,310
Non-current liabilities	非流動負債			46,721,393	27,597,690
Royalty payable – non-current portion (Note b)	<i>⊁灬勁頁頁</i> 應付專利權費 ── 判 (附註b)	⊧即期部份		2,956,862	
Note: (a) The balance represented loans from two independen loans were unsecured, interest bearing at fixed rates to 3.00% per annum and repayable within one year.		附註: (a)	款為無		E方之貸款。該等貸 0.00%至3.00%計息
(b) The balance represented non-cancellable minimum game developer under an online game license agreen		(b)		根據線上遊戲版權 之不可撤銷最低專	퇕安排應付一名遊戲 專利權費。

綜合財務報表附註

For the year ended 31 December 2018 截至二零一八年十二月三十一日止年度

33. CONTRACT LIABILITIES

Contract liabilities primarily consist of the unamortised revenue from sales of virtual items for mobile games, where there is still an implied obligation to be provided by the Group over time.

Movements in contract liabilities:

33. 合約負債

合約負債主要包括來自銷售手機遊戲之虛 擬物品之未攤銷收益,而本集團隨著時間 仍有隱含責任提供該等物品。

合約負債之變動:

		2018 二零一八年
		HK\$
		港元
Balance at 1 January	於一月一日之結餘	_
Acquisition of subsidiaries	收購附屬公司	3,129,205
Decrease in contract liabilities as a result of	因於年內確認收益而導致合約	
recognising revenue during the year	負債減少	(1,976,080)
Increase in contract liabilities as a result of	因提供遊戲發行服務預收款項	
billing in advance of game publishing service	而導致合約負債增加	2,013,731
Exchange differences	匯兑差額	(36,767)
Balance at 31 December	於十二月三十一日之結餘	3,130,089

综合財務報表附註

For the year ended 31 December 2018 截至二零一八年十二月三十一日止年度

BANK BORROWINGS 34. 34. 銀行借貸 2018 2017 二零一八年 二零一七年 HK\$ HK\$ 港元 港元 Bank loans 銀行貸款 45,670,368 44,951,928 借貸償還期限如下: The borrowings are repayable as follows: Within one year 一年內 44.951.928 45,670,368 The above amounts due are based on the scheduled repayment 上述應付金額乃基於貸款協議所載預定還 dates set out in the loan agreements. 款日期呈列。 The carrying amounts of the Group's borrowings are 本集團借貸之賬面值乃按人民幣列值。 denominated in RMB. The average interest rates per annum at 31 December were as 於十二月三十一日之平均年利率如下: follows: 2017 2018 二零一八年 二零一七年 Bank loans 銀行貸款 5.3% 5.3% - 6.3% Bank loan are arranged at fixed interest rates and expose the 銀行貸款按固定利率計息,故本集團面臨 Group to fair value interest rate risk. 公允值利率風險。 At 31 December 2018, the Group's bank facilities were secured 於二零一八年十二月三十一日,本集團之 by corporate guarantee given by a related company. 銀行信貸由一間關聯公司提供公司擔保。

2018 年報 183

綜合財務報表附註

For the year ended 31 December 2018 截至二零一八年十二月三十一日止年度

35. DEFERRED TAX LIABILITIES

35. 遞延税項負債

本集團確認的遞延税項負債如下:

The following are the deferred tax liabilities recognised by the Group:

Fair value adjustments on assets	Undistributed earnings of PRC	
acquired 所收購資產	subsidiaries 中國附屬公司	Total
为·收購員產 之公允值調整	中國內屬公司 之未分配盈利	總計
HK\$	HK\$	HK\$
港元港元港元港元港元港元港元港元港元港元	港元	港元

At 1 January 2017,	於二零一七年一月一日、二零			
31 December 2017,	一七年十二月三十一日、二			
1 January 2018	零一八年一月一日	_	1,715,969	1,715,969
Acquisition of subsidiaries	收購附屬公司	915,792	_	915,792
	-			
At 31 December 2018	於二零一八年十二月三十一日	915,792	1,715,969	2,631,761

At the end of the reporting period the Group has unused tax losses of HK\$67,623,690 (2017: HK\$2,227,962) available for offset against future profits. No deferred tax asset has been recognised due to the unpredictability of future profit streams. Included in unrecognised tax losses are losses of HK\$21,852,000 (2017:HK\$Nil) that will expire in 2025. Other tax losses may be carried forward indefinitely.

At the end of the reporting period, the Group has aggregate amount of deductible temporary differences of approximately HK\$3,587,000 (2017: HK\$9,926,000). No deferred tax asset has been recognised due to the unpredictability of future profit streams.

At the end of the reporting period, the aggregate amount of temporary differences associated with undistributed earnings of subsidiaries for which deferred tax liabilities have not been recognised is HK\$830,324 (2017: HK\$414,786). No liability has been recognised in respect of these differences because the Group is in a position to control the timing of reversal of the temporary differences and it is probable that such differences will not reverse in the foreseeable future.

於報告期末,本集團有未動用税項虧損 67,623,690港元(二零一七年:2,227,962港 元)可用作抵銷未來溢利。由於未來溢利流 不可預測,故並無確認遞延税項資產。未 確認税務虧損包括將於二零二五年到期之 21,852,000港元(二零一七年:零港元)虧 損。其他税項虧損可無限期結轉。

於報告期末,本集團之可扣税暫時差額 總額約為3,587,000港元(二零一七年: 9,926,000港元)。由於未來溢利流不可預 測,故並無確認遞延税項資產。

於報告期末,與該等並無確認遞延税項負 債之附屬公司未分配盈利有關之暫時差額 總額為830,324港元(二零一七年:414,786 港元)。由於本集團有權控制暫時差額之回 撥時間,且有關差額或將不會於可見將來 撥回,故並無就該等差額確認負債。

綜合財務報表附註

For the year ended 31 December 2018 截至二零一八年十二月三十一日止年度

36. RETIREMENT BENEFIT OBLIGATIONS

36. 退休福利責任

The Cubinet Group has defined benefit obligations arising from one of its subsidiaries, Cubinet (Thailand) Co. Ltd.

Under labour laws in Thailand, all employees with more than 120 days of service are entitled to Legal Severance Payment benefits ranging from 30 to 300 days of final salary upon termination of service, including forced termination or retrenchment, or in the event of retirement.

The plan is unfunded and therefore there is no plan asset.

The amount of retirement benefit obligations recognised in the consolidated statement of financial position is as follows:

Cubinet集團已界定其中一間附屬公司 Cubinet (Thailand) Co. Ltd之福利責任。

根據泰國之勞工法,凡工作逾120日之所有 僱員於終止聘用(包括強制終止或開除或退 休)後均享有法定遣散費福利,遣散費為30 至300日之最終薪酬。

該計劃不設基金,故並無計劃資產。

於綜合財務狀況表內確認的退休福利責任 金額釐定如下:

		2018 二零一八年 HK\$ 港元	2017 二零一七年 HK\$ 港元
Present value of defined benefit obligation Current portion Non-current portion	界定福利責任的現值 即期部份 非即期部份	48,092 303,379	
		351,471	

綜合財務報表附註

For the year ended 31 December 2018 截至二零一八年十二月三十一日止年度

36. RETIREMENT BENEFIT OBLIGATIONS (Continued)

36. 退休福利責任(續)

Movements in the Group's retirement benefit obligations during the year are as follows:

年內本集團退休福利責任的變動如下:

從界定福利淨資產可獲得之最大經濟利益

下表為於報告年度末精算法之假設之概要。

根據減少的未來供款釐定。

		Present value of defined benefit obligation 界定福利 責任的現值 HK\$ 港元	2018 Total 二零一八年 總額 HK\$ 港元
At 1 January 2018	於二零一八年一月一日		
Acquisition of subsidiaries	收購附屬公司	333,501	333,501
Amounts recognised in profit or loss:	於損益確認之金額:		
Current service cost	即期服務成本	15,899	15,899
Interest expense	利息開支	4,397	4,397
Exchange difference	匯兑差額	(2,326)	(2,326)
At 31 December 2018	於二零一八年		
	十二月三十一日	351,471	351,471

The maximum economic benefit available from the net defined benefit asset is determined based on reductions in future contributions.

The following table is a summary of the assumptions relating to the actuarial technique as at the end of the reporting year.

Discount rate 貼現率 Long-term salary increment rate 長期薪酬加幅 Employees turnover rate 僱員流失率 Mortality rates 3.42%
3.42%
5.00%
5.00%
1.91% to 22.92%
1.91%至22.92%
105% of Thai Mortality Ordinary Table 2017 published by Office of Insurance Commission
105% (保險監管局公佈之二零一七年泰國生命表)

死亡率

綜合財務報表附註

For the year ended 31 December 2018 截至二零一八年十二月三十一日止年度

36. **RETIREMENT BENEFIT OBLIGATIONS** (Continued)

36. 退休福利責任(續)

The Group's sensitivity analysis for each significant actuarial assumption as of the end of the reporting period based on reasonably possible changes of the relevant actuarial assumption is as follows: 本集團截至報告期末根據相關精算假設之 合理變動而對各重大精算假設的敏感度分 析如下:

		Increase/ decrease in rate 比率 上升/下降	Impact on defined benefit obligation 對界定福利 責任之影響 2018 二零一八年 HK\$ 港元
Discount rate	貼現率	0.5%	(24,564)/27,250
Salary growth rate	薪酬增幅	1.0%	55,975/(46,500)
Employee turnover rate	僱員流失率	20% of base	(36,979)/44,387
		assumption	
		基本假設之20%	
Mortality rates	死亡率	20% of base	(4,392)/4,471
		assumption	
		基本假設之20%	

The above sensitivity analysis is based on a change in an assumption while holding all other assumptions constant. In practice, this is unlikely to occur, and changes in some of the assumptions may be correlated. When calculating the sensitivity of the defined benefit obligation to significant actuarial assumptions, the same method (present value of the defined benefit obligation calculated with the projected unit credit method at the end of the reporting period) has been applied as when calculating the pension liability recognised within the statement of financial position.

The Group finances the funding requirements of the pension plan by internal resources and does not have any funding arrangements and funding policy that will affect future contributions.

The expected contributions to the pension plan for the year ending 31 December 2019 is approximately HK\$48,092.

上述敏感度分析乃根據一項假設的變動及 所有其他假設維持不變而計算。這種情況 在實際上不太可能發生,且部分假設的變 動可能互相關連。於計算界定福利責任對 主要精算假設的敏感度時,已採用財務狀 況表所確認計算退休金責任的相同方法(界 定福利責任現值於報告期末以預計單位貸 記法計算)。

本集團以內部資源為退休金計劃的資金需 求撥資,而並無任何融資安排及融資政策 會影響未來供款。

截至二零一九年十二月三十一日止年度對 退休金計劃之預期供款約為48,092港元。

綜合財務報表附註

For the year ended 31 December 2018 截至二零一八年十二月三十一日止年度

36. RETIREMENT BENEFIT OBLIGATIONS (Continued)

36. 退休福利責任(續)

The weighted average duration of the Group's defined benefit obligation is approximately 34 years. The maturity analysis of the Group's undiscounted benefit payments is as follows: 本集團界定福利責任的加權平均年期約為 34年。本集團未貼現福利付款的到期日分 析如下:

			Between	Between		
		Less than	1 and 2	2 and 5	Over	
		1 year	years	years	5 years	Total
		少於一年	一年至兩年	兩年至五年	超過五年	總計
		HK\$	HK\$	HK\$	HK\$	HK\$
		港元	港元	港元	港元	港元
At 31 December 2018	於二零一八年					
	十二月三十一日					
Pension payments	退休金付款	48,092	_	_	564,421	612,513
		-			-	

37. SHARE CAPITAL

37. 股本

		Ordinary shares of HK\$0.01 each 每股面值0.01港元之普通股 Number of		
		shares 股份數目	Par value 面值 HK\$ 港元	
Authorised: At 1 January 2017, 31 December 2017, 1 January 2018 and 31 December 2018	法定: 於二零一七年一月一日、二零一七年 十二月三十一日、二零一八年一月一日及 二零一八年十二月三十一日	5,000,000,000	50,000,000	
Issued and fully paid: At 1 January 2017, 31 December 2017, 1 January 2018 and 31 December 2018	已發行及繳足: 於二零一七年一月一日、二零一七年 十二月三十一日、二零一八年一月一日及 二零一八年十二月三十一日	287,206,000	2,872,060	

The Group's objectives when managing capital are to safeguard the Group's ability to continue as a going concern and to maximise the return to the shareholders through the optimisation of the debt and equity balance. 本集團管理股本的目的旨在保障本集團的 持續經營能力,並透過優化債務與權益比 率為股東帶來最大回報。

綜合財務報表附註

For the year ended 31 December 2018 截至二零一八年十二月三十一日止年度

37. SHARE CAPITAL (Continued)

The Group sets the amount of capital in proportion to risk. The Group manages the capital structure and makes adjustments to it in the light of changes in economic conditions and the risk characteristics of the underlying assets. In order to maintain or adjust the capital structure, the Group may adjust the payment of dividends, issue new shares, buy-back shares, raise new debts, redeem existing debts or sell assets to reduce debts.

The Group monitors capital on the basis of the debt-to-adjusted capital ratio. This ratio is calculated as net debt divided by adjusted capital. Total debt comprises borrowings. Adjusted capital comprises all components of equity (i.e. share capital, share premium, retained profits and other reserves) except for non-controlling interests.

During 2018, the Group's strategy, which was unchanged from 2017, was to maintain the debt-to-adjusted capital ratio as low as feasible. In order to maintain or adjust the ratio, the Group may adjust the amount of dividends paid to shareholders, issue new shares, return capital to shareholders, raise new debt financing or sell assets to reduce debt.

As at 31 December 2018, the debt-to adjusted capital ratio of the Group is 85% (2017: 36%).

The increase in the debt-to-adjusted capital ratio during 2018 resulted primarily from decrease of equity and increase in other borrowings.

The externally imposed capital requirement for the Group is in order to maintain its listing on the Stock Exchange it has to have a public float of at least 25% of the shares.

The Group receives a report from the share registrars monthly on substantial share interests showing the non-public float and it demonstrates continuing compliance with the 25% limit throughout the year.

37. 股本(續)

本集團將按風險比例釐定資本金額。本集 團根據經濟環境變動及有關資產的風險特 性管理及調整資本結構。為維持或調整資 本結構,本集團或會調整派發股息、發行 新股、回購股份、新增債務、贖回現有債務 或出售資產以減少債務。

本集團以債務對經調整資本比率為基準監 控資本。該比率以債務淨額除以經調整資 本計算。債務總額由借貸所組成。經調整 資本包括所有權益部分,即股本、股份溢 價、保留溢利及其他儲備(非控股權益除 外)。

於二零一八年,本集團的策略與二零一七 年保持一致,為將負債對經調整資本比率 盡力維持於最低水平。為維持或調整該比 率,本集團或會調整派予股東之股息金額、 發行新股、向股東退還資本、新增債務融 資或出售資產以減少債務。

於二零一八年十二月三十一日,本集團之 債務對經調整資本比率為85%(二零一七 年:36%)。

二零一八年負債對經調整資本比率上升主 要由於股權減少及其他借貸增加所致。

本集團維持其在聯交所上市地位的外部強 制資本要求為須保持至少25%股份由公眾 持有。

本集團每月自股份登記處接獲有關非公眾 持股量之重大股東權益之報告,該報告顯 示本集團於整個年度持續遵守25%之限額。

綜合財務報表附註

For the year ended 31 December 2018 截至二零一八年十二月三十一日止年度

38. SHARE-BASED PAYMENTS

Equity-settled share option scheme

(i) Existing Share Option Scheme

Pursuant to the ordinary written resolution passed in the extraordinary general meeting of the Company on 26 November 2008, the share option scheme ("Existing Share Option Scheme") was approved and adopted by the Company to comply with the requirements under Chapter 17 of the Listing Rules; and the pre-IPO share option scheme and post-IPO share option scheme were terminated accordingly.

The purpose of the Existing Share Option Scheme is to enable the Company to recognise the contributions of any employees (including directors of the Company), consultants and/or advisers who in the sole discretion of the directors of the Company have contributed or will contribute to the Group ("Participants") and to motivate the Participants to continuously work to the benefit of the Group by offering to the Participants an opportunity to have personal interest in the share capital of the Company.

The overall limit on the number of shares of the Company which may be issued upon exercise of all outstanding options granted and yet to be exercised under the Existing Share Option Scheme and other share option scheme of the Group must not exceed 30% of the shares of the Company in issue from time to time. Upon acceptance of the option, the Grantee shall pay HK\$1.00 to the Company by way of consideration for the grant.

The subscription price for share(s) under the Existing Share Option Scheme will be a price as the board of directors in its absolute discretion shall determine and notify to each Participant and will be the highest of (i) the closing price of the shares as stated in the Stock Exchange's daily quotations sheet on the date of grant of the option (which must be a business day), (ii) the average closing prices of the shares as stated in the Stock Exchange's daily quotations sheets for the five business days immediately preceding the date of grant of the option and (iii) the nominal value of a share on the date of grant of the option. The date of grant is the date on which the option is offered.

38. 以股份支付款項 以股權結算的購股權計劃

(i) 現有購股權計劃

根據本公司於二零零八年十一月 二十六日舉行的股東特別大會上通 過的書面普通決議案,現有購股權 計劃(「現有購股權計劃」)已獲本公 司批准及採納,以符合上市規則第 十七章的規定,而首次公開招股前 購股權計劃及首次公開招股後購股 權計劃則相應終止。

現有購股權計劃旨在方便本公司肯 定本公司董事全權酌情認為曾經或 將會為本集團作出貢獻的任何僱員 (包括本公司董事)、諮詢人士及/ 或顧問(「參與者」)對本集團的貢獻, 並藉著使參與者有機會於本公司股 本中擁有個人權益,激勵參與者繼 續為本集團的利益而努力。

因行使根據現有購股權計劃及本集 團其他購股權計劃所授出但尚未獲 行使的所有未行使購股權而可能發 行的本公司股份數目,整體上限不得 超過本公司不時已發行股份的30%。 接納購股權後,承授人須向本公司 繳付1.00港元,作為接受購股權的代 價。

根據現有購股權計劃,股份之認購 價格將由董事會全權酌情釐定並知 會予各參與者,且將為以下三者之 較高者:(i)股份於購股權授出日期(必 須為營業日)聯交所日報表所報之收 市價:(ii)股份於緊接購股權授出日期 前五個營業日在聯交所日報表所報 之平均收市價及(iii)股份於購股權授 出日期之面值。授出日期乃購股權 獲授出之日期。

綜合財務報表附註

For the year ended 31 December 2018 截至二零一八年十二月三十一日止年度

38. SHARE-BASED PAYMENTS (Continued)

Equity-settled share option scheme (Continued)

(i) Existing Share Option Scheme (Continued)

An option under the share option scheme may be exercised in accordance with the terms of the Existing Share Option Scheme at any time during the period to be determined and notified by the board of directors of the Company to each grantee which period of time shall commence on the date of grant of the option and expire on such date as determined by the board of directors of the Company provided that the option may not be exercised after the expiration of 10 years from the date of grant of the option.

The Existing Share Option Scheme does not require a minimum period for which an option must be held nor a performance target which must be achieved before an option can be exercised, unless the board of directors of the Company otherwise determined and stated in the offer of the grant of options to the grantee.

Details of the specific categories of options are as follows:

- 38. 以股份支付款項(續)
 - 以股權結算的購股權計劃(續)
 - (i) 現有購股權計劃(續)

根據購股權計劃授出之購股權可於 本公司董事會釐定並知會各承授人 之期間內任何時間,根據現有購股 權計劃之條款行使,該期間應於購 股權授出日期起,直至本公司董事 會釐定之日期為止,惟購股權不可 於購股權授出日期起計10年期屆滿 後行使。

現有購股權計劃並無規定必須持有 購股權之最短期限,或購股權獲行 使前必需達到的表現目標,惟本公 司董事會另有決定及於授出購股權 予承授人時聲明者除外。

Ontions aronted to

購股權特定類別之詳情如下:

					Exercise		ptions granted t 以下人士授出購股	
		Date of grant 授出日期	Vesting date 歸屬日期	Exercise period 行使期	price 行使價 HK\$ 港元	Directors 董事	Consultants 顧問	Total 總計
2018 First tranche	二零一八年 第一期	23 May 2018	23 May 2018	23 May 2018 to	5.14	1,000,000	2,000,000	3,000,000
		二零一八年 五月二十三日	二零一八年 五月二十三日	22 May 2022 二零一八年五月 二十三日至二零二二年 五月二十二日				
Second tranche	第二期	23 May 2018 二零一八年 五月二十三日	23 November 2018 二零一八年 十一月二十三日	23 November 2018 to 22 May 2022 二零一八年十一月 二十三日至 二零二二年 五月二十二日	5.14	-	2,000,000	2,000,000
Third tranche	第三期	23 May 2018 二零一八年 五月二十三日	23 May 2019 二零一九年 五月二十三日	23 May 2019 to 22 May 2019 to 22 May 2022 二零一九年五月 二十三日至 二零二二年 五月二十二日	5.14	_	1,980,000	1,980,000

If the options remain unexercised after a period of 4 years from the date of grant, the options expire. Options are forfeited if the employee leaves the Group. 倘購股權於授出日期起計四年後尚 未行使,則購股權將告屆滿。倘僱員 離開本集團,則購股權將被沒收。

5,980,000

1,000,000

6,980,000

综合財務報表附註

(i)

For the year ended 31 December 2018 截至二零一八年十二月三十一日止年度

38. SHARE-BASED PAYMENTS (Continued)

38. 以股份支付款項(續) 以股權結算的購股權計劃(續)

Equity-settled share option scheme (Continued)

Existing Share Option Scheme (Continued) (i) 現有購股權計劃(續)

Details of the movement of share options during the year are as follows:

年內購股權變動之詳情如下:

		2018 二零一八年		201 二零一	
		 	Weighted	_令一	+ Weighted
		Number of	average	Number of	average
		share	exercise	share	exercise
		options	price	options	price
			加權平均		加權平均
		購股權數目	行使價	購股權數目	行使價
			HK\$		HK\$
			港元		港元
Outstanding at the	於年初尚未行使				
beginning of the year		_	_	_	_
Granted during the year	年內授出	6,980,000	5.14	_	_
Forfeited during the year	年內沒收	_	_	_	_
Exercised during the year	年內行使	_	_	_	_
Expired during the year	年內屆滿	_	_	_	_
Outstanding at the end of	於年末尚未行使				
the year		6,980,000	5.14	_	_
Exercisable at the end of	於年末可行使				
the year		5,000,000	5.14	_	_

The options outstanding at the end of the year have a weighted average remaining contractual life of 3.39 years and the exercise prices is HK\$5.14. In 2018, options were granted on 23 May 2018. The estimated fair value of the options on this date is HK\$14,938,673.

於年末尚未行使之購股權的加權平 均餘下合約年限為3.39年,行使價 為5.14港元。於二零一八年,購股 權已於二零一八年五月二十三日授 出。購股權於該日的估計公允值為 14,938,673港元。

綜合財務報表附註

For the year ended 31 December 2018 截至二零一八年十二月三十一日止年度

38. SHARE-BASED PAYMENTS (Continued)

Equity-settled share option scheme (Continued)

- 38. 以股份支付款項(續)
 - **以股權結算的購股權計劃**(續)

(i) Existing Share Option Scheme (Continued)

(i) 現有購股權計劃(續)

These fair values were calculated using the binomial model. The inputs into the model are as follows:

該等公允值使用二項式模型計算。 輸入該模型的參數如下:

匀股價 4 . 匀行使價 5 .
クロ区県 🧹
逼 65.5
用年限 4 ye
利率 2.1 ⁴ 息率 6

Expected volatility was determined by calculating the historical volatility of the Company's share price over the previous 4 years. The expected life used in the model has been adjusted, based on the Group's best estimate, for the effects of non transferability, exercise restrictions and behavioural considerations.

Share options granted to consultants were incentives for helping the Group expand its business network, acquire and explore new business projects and opportunities. The fair value of such services was estimated by reference to the market. The difference between the fair value of the share options as at the grant date and the estimated fair value of such services received or to be received is recognised as unidentifiable services.

(ii) New Share Option Scheme

Pursuant to the ordinary written resolution passed in the annual general meeting of the Company on 29 June 2018, the new share option scheme ("New Share Option Scheme") was approved and adopted by the Company to comply with the requirements under Chapter 17 of the Listing Rules; and the Existing Share Option Scheme was terminated accordingly. 預期波幅透過計算本公司過去4年股 價的歷史波幅而釐定。該模型內所 用之預期使用年限已根據本集團之 最佳估計就不可轉讓、行使限制及 行為性的考慮因素之影響作出調整。

授予顧問的購股權乃為幫助本集團 擴展業務網絡、獲取及尋求新業務 項目及機會的獎勵。該等服務之公 允值乃參考市場估計。購股權於授 出日期之公允值與已接受或將接受 之該等服務之估計公允值的差額被 確認為無法識別服務。

(ii) 新購股權計劃

根 據本 公 司 於 二 零 一 八 年 六 月 二十九日舉行的股東週年大會上通 過的書面普通決議案,新購股權計 劃(「新購股權計劃」)已獲本公司批 准及採納,以符合上市規則第十七 章的規定,而現有購股權計劃則相 應終止。

2018年報 193

For the year ended 31 December 2018 截至二零一八年十二月三十一日止年度

38. SHARE-BASED PAYMENTS (Continued)

Equity-settled share option scheme (Continued)

(ii) New Share Option Scheme (Continued)

Pursuant to the terms of the Existing Share Option Scheme, the 6,980,000 options previously granted under the Existing Share Option Scheme but not yet exercised will remain valid and exercisable in accordance with the provisions of the Existing Share Option Scheme and the terms of issue of such options.

The purpose of the New Share Option Scheme is to enable the Company to provide an incentive or a reward to eligible persons for their contribution to the Group and/or to enable the Group to recruit and retain highcalibre employees and attract human resources that are valuable to the Group. The eligible participants include any directors or employees, consultants and/or advisers, the eligible participants also include any business or joint venture partners, contractors, agents or representatives, suppliers, producers or licensors, licensees (including sub-licensee) or distributors, of the Group or any person who, in the sole discretion of the Board, has contributed or may contribute to the Group.

The overall limit on the number of shares of the Company which may be issued upon exercise of all outstanding options granted and yet to be exercised under the New Share Option Scheme and other share option scheme of the Group must not exceed 30% of the shares of the Company in issue from time to time. Upon acceptance of the option, the Grantee shall pay HK\$1.00 to the Company by way of consideration for the grant.

The subscription price for share(s) under the New Share Option Scheme will be a price as the board of directors in its absolute discretion shall determine and notify to each Participant and shall not be less than the higher of: (i) the closing price of the shares as stated in the Stock Exchange's daily quotations sheet on the date of grant of the option (which must be a business day), (ii) the average closing prices of the shares as stated in the Stock Exchange's daily quotations sheets for the five business days immediately preceding the date of grant of the option and (iii) the nominal value of a share on the date of grant of the option. The date of grant is the date on which the option is offered.

- 38. 以股份支付款項(續)
 以股權結算的購股權計劃(續)
 - (ii) 新購股權計劃(續)

根據現有購股權計劃之條款,先前 根據現有購股權計劃授出但尚未行 使的6,980,000股購股權將根據現有 購股權計劃之條文及發行該等購股 權之條款維持有效並可予行使。

因行使根據新購股權計劃及本集團 其他購股權計劃所授出但尚未獲行 使的所有未行使購股權而可能發行 的本公司股份數目,整體上限不得 超過本公司不時已發行股份的30%接 納購股權後,承授人須向本公司繳 付1.00港元,作為接受購股權的代價。

根據新購股權計劃,股份之認購價 格將由董事會全權酌情釐定並知會 予各參與者,且不得低於以下之較 高者:(i)股份於購股權授出日期(必 須為營業日)聯交所日報表所報之收 市價:(ii)股份於緊接購股權授出日期 前五個營業日在聯交所日報表所報 之平均收市價及(iii)股份於購股權授 出日期之面值。授出日期乃購股權 獲授出之日期。

綜合財務報表附註

For the year ended 31 December 2018 截至二零一八年十二月三十一日止年度

38. SHARE-BASED PAYMENTS (Continued)

Equity-settled share option scheme (Continued)

(ii) New Share Option Scheme (Continued)

An option under the share option scheme may be exercised in accordance with the terms of the New Share Option Scheme at any time during the period to be determined and notified by the board of directors of the Company to each grantee which period of time shall commence on the date of grant of the option and expire on such date as determined by the board of directors of the Company provided that the option may not be exercised after the expiration of 10 years from the date of grant of the option.

The New Share Option Scheme does not require a minimum period for which an option must be held nor a performance target which must be achieved before an option can be exercised, unless the board of directors of the Company otherwise determined and stated in the offer of the grant of options to the grantee.

During the year, no option was granted under the New Share Option Scheme.

39. NOTES TO THE CONSOLIDATED STATEMENT OF CASH FLOWS

(a) Acquisition of subsidiaries

In July 2018, the Group acquired 100% of the issued share capital of Cubinet Interactive (MSC) Sdn. Bhd. and its subsidiaries (the "Cubinet Group") for a total consideration of HK\$28,864,510. The Cubinet Group was engaged in design, development and operation of mobile games during the year. The acquisitions are for the purpose of enhancing the market participation in gaming industry over the Asia-Pacific region.

- 38. 以股份支付款項(續)
 - 以股權結算的購股權計劃(續)
 - (ii) 新購股權計劃(續)

根據購股權計劃授出之購股權可於 本公司董事會釐定並知會各承授人 之期間內任何時間,根據新購股權 計劃之條款行使,該期間應於購股 權授出日期起,直至本公司董事會 釐定之日期為止,惟購股權不可於 購股權授出日期起計10年期屆滿後 行使。

新購股權計劃並無規定必須持有購 股權之最短期限,或購股權獲行使 前必需達到的表現目標,惟本公司 董事會另有決定及於授出購股權予 承授人時聲明者除外。

年內,並無根據新購股權計劃授出 購股權。

39. 綜合現金流量表附註

(a) 收購附屬公司

於二零一八年七月,本集團收購 Cubinet Interactive (MSC) Sdn.Bhd.及 其附屬公司(「Cubinet集團」)的全部 已發行股本,總代價為28,864,510港 元。年內,Cubinet集團從事設計、開 發及營運手機遊戲。是項收購旨在 提升本集團於亞太區遊戲行業之市 場參與。

2018 年報 195

综合財務報表附註

For the year ended 31 December 2018 截至二零一八年十二月三十一日止年度

39. NOTES TO THE CONSOLIDATED STATEMENT OF CASH FLOWS (Continued)

(a) Acquisition of subsidiaries (Continued)

The fair value of the identifiable assets and liabilities of the Cubinet Group acquired as at the date of acquisition are as follows: 39. 綜合現金流量表附註(續)

(a) 收購附屬公司(續)

所收購Cubinet集團之可識別資產及 負債於收購日期的公允值如下:

		HK\$ 港元
Net assets acquired:	已購入資產淨值:	
Property, plant and equipment	物業、廠房及設備	4,107,016
Investment properties	投資物業	23,982,205
Intangible assets	無形資產	20,323,650
Trade and other receivables	應收貿易賬款及其他應收款項	5,185,367
Bank and cash balances	銀行及現金結餘	1,183,310
Trade and other payables	應付貿易賬款及其他應付款項	(14,102,532)
Bank Ioan (Note)	銀行貸款(附註)	(10,136,612)
Provision for taxation	税項撥備	(63,774)
Contract liabilities	合約負債	(3,129,205)
Deferred tax liabilities	遞延税項負債	(915,792)
Royalty payables	應付版税	(12,520,750)
Net identifiable assets	可識別資產淨值	13,912,883
Non-controlling interests	非控股權益	(1,530,587)
Goodwill	商譽	16,482,214
		28,864,510
Satisfied by:	以下列方式支付:	
Cash	現金	28,864,510
Net cash outflow arising on acquisition:	收購時產生之淨現金流出:	
Advance to the Cubinet Group (Note)	向Cubinet 集團之墊款(附註)	(10,136,612)
Cash consideration paid	已付現金代價	(28,864,510)
Cash and cash equivalents acquired	已收購現金及現金等值物	1,183,310

(37,817,812)

綜合財務報表附註

For the year ended 31 December 2018 截至二零一八年十二月三十一日止年度

39. NOTES TO THE CONSOLIDATED STATEMENT OF CASH FLOWS (Continued)

39. 綜合現金流量表附註(續)

(a) Acquisition of subsidiaries (Continued)

The fair value of the trade and other receivables acquired is HK\$5,185,367. The gross amount due under the contracts is HK\$7,485,691, of which HK\$2,300,324 is expected to be uncollectible

Acquisition-related costs of HK\$3,139,000 have been charged to administrative expenses in the consolidated income statement for the year ended 31 December 2018.

The goodwill arising on the acquisition of the Cubinet Group is attributable to the anticipated profitability of the distribution of the Group's products in the new markets and the anticipated future operating synergies from the combination.

The Cubinet Group contributed approximately HK\$4,349,000 to the Group's revenue for the year for the period between the date of acquisition and the end of the reporting period. The Cubinet Group contributed loss of approximately HK\$5,659,000 to the Group's loss for the period between the date of acquisition and the end of the reporting period.

If the acquisition had been completed on 1 January 2018, total Group revenue for the year would have been HK\$264,529,000, and loss for the year would have been HK\$34,866,000. The proforma information is for illustrative purposes only and is not necessarily an indication of the revenue and results of operations of the Group that actually would have been achieved had the acquisition been completed on 1 January 2018, nor is intended to be a projection of future results.

(a) 收購附屬公司(續)

已購入應收貿易賬款及其他應收款 項之公允值為5,185,367港元。已逾 期合約總額為7,485,691港元,其中 2,300,324港元預期無法收回。

附註: 根據收購Cubinet集團之買賣協議, 本集團須向Cubinet集團墊付一項貸 款,以清償未償還銀行貸款。

截至二零一八年十二月三十一日止 年度,3,139,000港元的收購相關成 本已在綜合收益表之行政開支內扣 除。

收購Cubinet集團所產生之商譽來自 於新市場分銷本集團產品之預期盈 利能力,以及預期合併所產生之未 來營運協同效應。

Cubinet集團於收購日期至報告期 末期間為本集團本年度收益貢獻約 4,349,000港元。Cubinet集團於收購 日期至報告期末期間為本集團虧損 貢獻約5,659,000港元。

倘收購已於二零一八年一月一日完成,則本集團於本年度之收益總額 將為264,529,000港元,本年度虧損 將為34,866,000港元。備考資料僅供 説明,未必可指示本集團在收購已 於二零一八年一月一日完成的情況 下實際錄得之收益及經營業績,亦 不擬作為未來業績之預測。

Note: Pursuant to the sales and purchase agreements for the acquisition of the Cubinet Group, the Group shall advance a loan to the Cubinet Group for the settlement of the outstanding bank loan.

綜合財務報表附註

For the year ended 31 December 2018 截至二零一八年十二月三十一日止年度

39. NOTES TO THE CONSOLIDATED STATEMENT **OF CASH FLOWS** (Continued)

Disposal of subsidiaries (b)

In August 2018, the Group disposed 100% of the issued share capital of Modern Crown Limited and its subsidiaries (the "Modern Crown Group") for a total consideration of HK\$20,000,000.

Net assets at the date of disposal were as follows:

綜合現金流量表附註(續) 39.

出售附屬公司 (b)

於二零一八年八月,本集團出售時 冠有限公司及其附屬公司(「時冠集 團」)的100%已發行股本,總代價為 20,000,000港元。

於出售日期的淨資產如下:

		港元
Investment properties	投資物業	10,098,000
Other receivables	其他應收款項	1,267,651
Bank and cash balances	銀行及現金結餘	5,965
Other payables	其他應付款項	(5,967)
Net assets disposed of	已出售淨資產	11,365,649
Release of foreign currency translation	外匯儲備撥回	
reserve		(401,964)
Gain on disposal of subsidiaries	出售附屬公司的收益	9,036,315
Total consideration	總代價	20,000,000
Consideration satisfied by	以下列方式支付的代價	
Cash	現金	20,000,000
Net cash inflow arising on disposal:	出售時產生的現金流入淨額:	
Cash consideration received	已收現金代價	20,000,000
Cash and cash equivalents disposed of	已出售的現金及現金等值物	(5,965)
		(3,000)

19.994.035

HK\$

綜合財務報表附註

For the year ended 31 December 2018 截至二零一八年十二月三十一日止年度

39. NOTES TO THE CONSOLIDATED STATEMENT OF CASH FLOWS (Continued)

39. 綜合現金流量表附註(續)

(c) Reconciliation of liabilities arising from financing activities

The table below details changes in the Group's liabilities arising from financing activities, including both cash and non-cash changes. Liabilities arising from financing activities are those for which cash flows were, or future cash flows will be, classified in the Group's consolidated statement of cash flows as cash flows from financing activities. (c) 融資活動產生之負債對賬

下表詳述本集團融資活動產生之負 債變動,包括現金及非現金變動。融 資活動所產生之負債為曾或將於本 集團綜合現金流量表分類為融資活 動的現金流量之現金流量或未來現 金流量。

		1 January 2018	Cash flows	Interest paid	Exchange differences	31 December 2018 二零一八年
		二零一八年				十二月
		一月一日	現金流量	利息開支	匯兑差異	三十一日
		HK\$	HK\$	HK\$	HK\$	HK\$
		港元	港元	港元	港元	港元
Due to related companies (note 31)	應付關聯公司款項 (附註31)	7,193,400	22,880,331	_	(73,731)	30,000,000
Other payments and accruals (note 32)	其他應付款項及應計項目 (附註32) (烘從((料計24))	10,222,025	(6,651,076)		(70,949)	
Borrowings (note 34)	借貸(附註34)	45,670,368	(492,476)	(2,137,643)	1,911,679	44,951,928
		63,085,793	15,736,779	(2,137,643)	1,766,999	78,451,928

		1 January 2017	Cash flows	Interest expenses	Change in interest payables	Exchange differences	31 December 2017 二零一七年
		二零一七年 一月一日 HK\$	現金流量 HK\$	利息開支 HK\$	應付利息 變動 HK\$	匯兑差異 HK\$	十二月 三十一日 HK\$
		港元	港元	港元	港元	港元	港元
Due to a related company (note 31) Other payments and accruals	應付一間關聯公司款項 (附註31) 其他應付款項及應計項目	_	6,928,332	_	_	265,068	7,193,400
(note 32)	(附註32)	23,347,000	(14,611,386)	93,378	338,080	1,054,953	10,222,025
Borrowings (note 34)	借貸(附註34)	11,112,500	30,447,681	1,992,569	_	2,117,618	45,670,368
		34,459,500	22,764,627	2,085,947	338,080	3,437,639	63,085,793

综合財務報表附註

For the year ended 31 December 2018 截至二零一八年十二月三十一日止年度

40. STATEMENT OF FINANCIAL POSITION AND RESERVE MOVEMENT OF THE COMPANY

- 40. 本公司之財務狀況及儲備變動表
- (a) Statement of financial position of the Company

(a) 本公司之財務狀況表

As at 21 December

		As at 31 December 於十二月三十一日		
		2018 二零一八年 HK\$	2017 二零一七年 HK\$	
		港元	港元	
ASSETS	資產			
Non-current assets	非流動資產			
Investments in subsidiaries	於附屬公司之投資	3,565,943	3,565,960	
Current assets	流動資產			
Due from subsidiaries	應收附屬公司款項	143,952,861	215,894,792	
Due from related companies	應收關聯公司款項	453,170	_	
Deposits, other receivables and	按金、其他應收款項及			
prepayments	預付款項	158,089	1,093,611	
Cash and bank balances	現金及銀行結餘	4,719,302	12,361,107	
		149,283,422	229,349,510	
Current liabilities	流動負債			
Other payables and accruals	其他應付款項及應計項目	39,184,822	7,380,746	
Due to subsidiaries	應付附屬公司款項	21,409,325	99,184,077	
		60,594,147	106,564,823	
NET CURRENT ASSETS	淨流動資產	88,689,275	122,784,687	
NET ASSETS	淨資產	92,255,218	126,350,647	
		,,	,,	
CAPITAL AND RESERVES	資本及儲備			
Share capital	股本	2,872,060	2,872,060	
Reserves	儲備	89,383,158	123,478,587	
TOTAL EQUITY	總權益	92,255,218	126,350,647	

Approved by the Board of Directors on 29 March 2019 and are signed on its behalf by:

董事會已於二零一九年三月二十九日批准, 並由以下董事代表簽署:

Cheng Ting Kong 鄭丁港

(b)

綜合財務報表附註

For the year ended 31 December 2018 截至二零一八年十二月三十一日止年度

40. STATEMENT OF FINANCIAL POSITION AND RESERVE MOVEMENT OF THE COMPANY

40. 本公司之財務狀況及儲備變動表(續)

本公司之儲備變動表

(Continued)

(b) Reserve movement of the Company

Shares Contributed Share option Accumulated premium surplus reserve losses Total (note 41(b)(ii)) (note 41(b)(i)) 股份溢價 繳入盈餘 購股權儲備 累計虧損 總值 (附註41(b)(i)) (附註41(b)(ii)) HK\$ HK\$ HK\$ HK\$ HK\$ 港元 港元 港元 港元 港元 At 1 January 2017 42,967,020 於二零一七年一月一日 178,951,014 _ (92,258,257) 129,659,777 Loss for the year 年內虧損 (6,181,190) (6,181,190) _ At 31 December 2017 於二零一七年 42,967,020 十二月三十一日 178,951,014 (98,439,447) 123,478,587 _ 於二零一八年一月一日 178,951,014 42,967,020 At 1 January 2018 (98,439,447) 123,478,587 _ Loss for the year 年內虧損 (38,301,336) (38,301,336) _ _ _ Share-based payment 以股份為基礎的付款 4,205,907 4,205,907 _ _ At 31 December 2018 於二零一八年 十二月三十一日 178,951,014 42.967.020 4,205,907 (136,740,783) 89,383,158

For the year ended 31 December 2018 截至二零一八年十二月三十一日止年度

41. RESERVES

(a) Group

The amounts of the Group's reserves and movements therein are presented in the consolidated statement of profit or loss and other comprehensive income and consolidated statement of changes in equity.

(b) Nature and purpose of reserves

(i) Share premium

Under the Companies Law of the Cayman Islands, the share premium of the Company is available for paying distributions or dividends to shareholders subject to the provisions of its Memorandum and Articles of Association and provided that immediately following the distribution or dividend the Company is able to pay its debts as they fall due in the ordinary course of business.

(ii) Contributed surplus

The contributed surplus of the Company arose as a result of the Corporate Reorganisation and represents the excess of the then combined net assets of the subsidiaries acquired, over the nominal value of the Company's shares issued in exchange therefor.

(iii) Merger reserve

The merger reserve represents the difference between the nominal value of the share capital issued by the Company in exchange for the nominal value of the share capital and share premium of its subsidiaries arising from group reorganisation on 8 September 2005 ("Corporate Reorganisation").

41. 儲備

(a) 本集團

本集團之儲備金額及其變動載列於 綜合損益及其他全面收益表以及綜 合權益變動表。

(b) 儲備之性質及用途

(i) 股份溢價

根據開曼群島公司法,本公司 的股份溢價可根據本公司的 組織章程大綱及細則的規定, 用於向股東作出分派或派付股 息,惟本公司在緊隨分派或派 付股息後仍須有能力支付在日 常業務過程中到期應付之債 務。

(ii) 繳入盈餘

本公司的繳入盈餘因公司重組 產生,為所收購附屬公司當時 的合併淨資產超過為進行收購 交換股份而發行的本公司股份 面值的數額。

(iii) 合併儲備

合併儲備指於二零零五年九 月八日進行集團重組(「公司重 組」)時產生的本公司已發行股 本面值交換其附屬公司之股本 及股份溢價面值之差額。

綜合財務報表附註

For the year ended 31 December 2018 截至二零一八年十二月三十一日止年度

41. RESERVES (Continued)

(b) Nature and purpose of reserves (Continued)

(iv) Foreign currency translation reserve

The foreign currency translation reserve comprises all foreign exchange differences arising from the translation of the financial statements of foreign operations. The reserve is dealt with in accordance with the accounting policies set out in note 4(b) to the consolidated financial statements.

(v) Capital reserve

This represents the transfer from retained profits to capital reserve as a result of the write off of certain trade payables by 寧波捷豐家居用品有限 公司 (JF A.C.R. Equipment Supplies (Ningbo) Co., Ltd.) ("JF Ningbo"), a subsidiary of the Company. Pursuant to the People's Republic of China ("PRC") accounting principles and financial regulations, any gains arising from debt restructuring which represent the difference between the final settlement and the carrying value of the debt concerned are directly reflected in capital reserve and therefore not distributable. Accordingly, a transfer has been made from retained profits to capital reserve. The capital reserve can only be used to increase capital of this subsidiary.

- 41. 儲備(續)
 - (b) 儲備之性質及用途(續)
 - (iv) 外幣匯兑儲備

外幣匯兑儲備包括換算海外業 務財務報表而產生的所有外匯 差額。該儲備乃按載於綜合財 務報表附註4(b)之會計政策處 理。

(v) 資本儲備

For the year ended 31 December 2018 截至二零一八年十二月三十一日止年度

41. RESERVES (Continued)

(b) Nature and purpose of reserves (Continued)

(vi) General reserve

The general reserve is set up by way of appropriation from the profit after tax in accordance with the relevant laws and regulations in the PRC. The rate of appropriation to the general reserve is subject to the decision of the board of directors of PRC subsidiaries, but the minimum appropriation rate is 10% of the profit after tax for each year, until when the accumulated balance reaches 50% of the registered capital of the subsidiaries. Pursuant to the relevant laws and regulations of the PRC, if approvals are obtained from the relevant government authorities, the general reserve can be used in setting off accumulated losses or to increase the capital of the subsidiaries.

(vii) Financial assets at FTVOCI reserve

The financial assets at FVTOCI reserve comprises the cumulative net change in the fair value of financial assets at FTVOCI held at the end of the reporting period and is dealt with in accordance with the accounting policy in note 4(j) to the consolidated financial statements.

- 41. 儲備(續)
 - (b) 儲備之性質及用途(續)
 - (vi) 一般儲備

一般儲備乃按有關的中國法律 及規條由除税後溢利撥付而 成。撥付予一般儲備的比例由 中國附屬公司之董事會釐定, 惟最低撥付比例為每年除税後 溢利的10%,直至累計結餘達 附屬公司註冊資本的50%。根 據中國的有關法律及規條,倘 取得有關政府當局的批准,一 般儲備可用作抵銷累計虧損或 增加附屬公司之資本。

(vii) 以公允值計入其他全面收 益之金融資產儲備

以公允值計入其他全面收益之 金融資產儲備包括於報告期末 持有並根據綜合財務報表附註 4(j)的會計政策處理的以公允 值計入其他全面收益之金融資 產公允值的累計變動淨額。

4

综合財務報表附註 For the year ended 31 December 2018 截至二零一八年十二月三十一日止年度

INVESTMENTS IN SUBSIDIARIES 42.

42. 於附屬公司之投資

Particulars of the subsidiaries as at 31 December 2018 are as follows:

附屬公司於二零一八年十二月三十一日的 詳情如下:

Name	Place of incorporation/ establishment and operation 註冊成立/成立及	Attributable interest	Nominal value of issued and paid-up ordinary shares/ registered capital 已發行及繳足普通股/	Principal activities
名稱	經營地點	應佔權益	註冊資本面值	主要業務
Directly held 直接持有				
Seven Elements Interactive Limited	Hong Kong	100%	1 ordinary share of HK\$1 each	Investment holding
七元互動有限公司	香港		1股每股面值1港元的普通股	投資控股
Apex Empire International Limited	British Virgin Islands	100%	1 ordinary share of US\$1 each	Investment holding
領帝國際有限公司	英屬維爾京群島		1股每股面值1美元的普通股	投資控股
Profit Business Group Limited	British Virgin Islands	100%	1 ordinary share of US\$1 each	Investment holding
盈業集團有限公司	英屬維爾京群島		1股每股面值1美元的普通股	投資控股
Gigantic Ocean Investments Limited	The Republic of Seychelles	100%	1,000 ordinary share of US\$1 each	Investment holding
鉅海投資有限公司	塞舌爾共和國		1,000股每股面值1美元 的普通股	投資控股
JF Household Furnishings Limited	Hong Kong	100%	1 ordinary shares of HK\$1 each	Investment holding
捷豐家居用品有限公司	香港		1股每股面值1港元的普通股	投資控股
JF Household Furnishings (Asia) Ltd.	British Virgin Islands	100%	300 ordinary shares of US\$1 each	Investment holding
捷豐家居用品(亞洲)有限公司	英屬維爾京群島		300股每股面值1美元 的普通股	投資控股
Indirectly held 間接持有				
Digital King Holdings Limited#	British Virgin Islands	100%	1 ordinary share of US\$1 each	Investment holding
	英屬維爾京群島		1股每股面值1美元的普通股	投資控股
帝國影遊互動有限公司	Hong Kong	100%	1 ordinary share of HK\$1 each	Investment holding
	香港		1股每股面值1港元的普通股	投資控股
七元素游戲(深圳)有限公司*#	PRC	100%	1 ordinary share of HK\$1 each	Design, development and operation of mobile
	中國		1股每股面值1港元的普通股	game 設計、開發及營運 手機遊戲

综合財務報表附註 For the year ended 31 December 2018 截至二零一八年十二月三十一日止年度

42. INVESTMENTS IN SUBSIDIARIES (Continued) 42. 於附屬公司之投資(續)

Name 名稱	Place of incorporation/ establishment and operation 註冊成立/成立及 經營地點	Attributable interest 應佔權益	Nominal value of issued and paid-up ordinary shares/ registered capital 已發行及繳足普通股/ 註冊資本面值	Principal activities 主要業務
				- 2010 10
Indirectly held (continued) 間接持有(續)				
Hasssh Limited	Hong Kong	100%	1 ordinary share of HK\$1 each	Design, development and operation of mobile games
	香港		1股每股面值1港元的普通股	設計、開發及營運 手機遊戲
Seven Senses Game Company Limited	Hong Kong	100%	10,000 ordinary shares of HK\$1 each	Design, development and operation of mobile games
七元素遊戲有限公司	香港		10,000股每股面值1港元 的普通股	設計、開發及營運 手機遊戲
Seven Senses Game Company Limited [#]	Taiwan	100%	18,000,000 ordinary shares of TWD1 each	Design, development and operation of mobile
七元素遊戲有限公司#	台灣		18,000,000股每股面值1台幣 的普通股	games 設計、開發及營運 手機遊戲
Triple S Global Holdings Limited	British Virgin Islands	100%	1 ordinary share of US\$1 each	Design, development and operation of mobile
	英屬維爾京群島		1股每股面值1美元的普通股	games 設計、開發及營運 手機遊戲
Seven Elements Interactive Digital Technology Limited	Hong Kong	95%	1,000 ordinary shares of HK\$1 each	Investment holding
七元素互動數碼科技有限公司	香港		1,000股每股面值1港元的普通股	投資控股
Cubinet Interactive (MSC) Sdn. Bhd.#	Malaysia	100%	6,048,780 ordinary shares of MYR1 each	Investment holding
	馬來西亞		6,048,780股每股面值 1馬來西亞令吉的普通股	投資控股
Cubinet Interactive Sdn. Bhd.#	Malaysia	100%	400,000 ordinary shares of MYR6 each	Design, development and operation of mobile games
	馬來西亞		400,000股每股面值 6馬來西亞令吉的普通股	設計、開發及營運 手機遊戲
Cubinet Interactive Holdings Sdn. Bhd. [#]	Malaysia	100%	200,000 ordinary shares of MYR0.7 each	Property investment
	馬來西亞		200,000股每股面值 0.7馬來西亞令吉的普通股	物業投資

4

综合財務報表附註 For the year ended 31 December 2018 截至二零一八年十二月三十一日止年度

42. INVESTMENTS IN SUBSIDIARIES (Continued) 42. 於附屬公司之投資(續)

Name	Place of incorporation/ establishment and operation 註冊成立/成立及	Attributable interest	Nominal value of issued and paid-up ordinary shares/ registered capital 已發行及繳足普通股/	Principal activities
名稱	經營地點	應佔權益	已發行及藏足自過放/ 註冊資本面值	主要業務
Indirectly held (continued) 間接持有(續)				
Cubinet Interactive Int'l Co,. Ltd#	Malaysia-Labuan	100%	1 ordinary share of MYR4 each	Design, development and operation of mobile games
	馬來西亞 — 納閩		1股每股面值4馬來西亞令吉 的普通股	設計、開發及營運 手機遊戲
Cubizone Interactive (Thailand) Co., Ltd [#]	Thailand	48.994%	100,000 ordinary shares of THB100 each	Design, development and operation of mobile games
	泰國		100,000股每股面值100泰銖 的普通股	galles 設計、開發及營運 手機遊戲
Cubizone Philippine Corporation#	Philippines	39.84%	498 ordinary shares of MYR7.4 each	Design, development and operation of mobile
	菲律賓		498股每股面值7.4馬來西亞 令吉的普通股	games 設計、開發及營運 手機遊戲
Cubinet Interactive Philippines Corporation#	Philippines	49%	4,998 ordinary shares of MYR0.8 each	Design, development and operation of mobile games
	菲律賓		4,998股每股面值0.8馬來西亞 令吉的普通股	設計、開發及營運 手機遊戲
Tais Mobile Pte Ltd [#]	Singapore	60%	1,800,000 ordinary shares of MYR0.026 each	Design, development and operation of mobile
	新加坡		1,800,000股每股面值 0.026馬來西亞令吉的普通股	games 設計、開發及營運手機 遊戲
Deluxe Trading (HK) Limited	Hong Kong	100%	100 ordinary shares of	Property investment
頂尖貿易(香港)有限公司	香港		HK\$1 each 100股每股面值1港元的普通股	物業投資
Best Gold Corporation Limited 金瑞興業有限公司	Hong Kong 香港	100%	1 ordinary share of HK\$1 each 1股每股面值1港元的普通股	Money lending 放債
Keylink Technology Limited	British Virgin Islands	100%	100 ordinary shares of US\$1	Investment holding
機靈科技有限公司	英屬維爾京群島		each 100股每股面值1美元的普通股	投資控股

综合財務報表附註

For the year ended 31 December 2018 截至二零一八年十二月三十一日止年度

42. INVESTMENTS IN SUBSIDIARIES (Continued)

42. 於附屬公司之投資(續)

Name 名稱	Place of incorporation/ establishment and operation 註冊成立/成立及 經營地點	Attributable interest 應佔權益	Nominal value of issued and paid-up ordinary shares/ registered capital 已發行及繳足普通股/ 註冊資本面值	Principal activities 主要業務
Indirectly held (continued) 間接持有(續)				
JF Ningbo * #	PRC	100%	Registered capital and paid-up capital of US\$7,000,000	Manufacturing and sales of stainless steel furnishings and home products and accessories
寧波捷豐*#	中國		註冊資本及繳足資本 7,000,000美元	製造及銷售不銹鋼傢俱、 家居用品及配件
JF Metal *#	PRC	100%	Registered capital and paid-up capital of US\$140,000	Manufacturing and processing of stainless steel rods and other accessories
捷豐金屬*#	中國		註冊資本及繳足資本 140,000美元	製造及加工不銹鋼桿及其 他配件

Statutory financial statements not audited by RSM Hong Kong
 Wholly-owned foreign enterprise established in the PRC

Although the Group owns less than 50% of the equity interest in Cubizone Interactive (Thailand) Co., Ltd, Cubizone Philippine Corporation and Cubinet Interactive Philippines Corporation, it is able to gain power over more than 50% of the voting rights by virtue of an agreement with other investors. Consequently, the Group consolidates these entities.

The above list contains the particulars of subsidiaries which principally affected the results, assets or liabilities of the Group.

43. CONTINGENT LIABILITIES

At 31 December 2018, the Group did not have any significant contingent liabilities (2017: Nil).

法定財務報表未經羅申美會計師事務所審核 在中國成立的外商獨資企業

儘管本集團於Cubizone Interactive (Thailand) Co., Ltd、Cubizone Philippine Corporation及 Cubinet Interactive Philippines Corporation擁 有之股權少於50%,但根據與其他投資者 訂立的協議,本集團有權獲得50%以上的投 票權。因此,本集團將該等實體綜合計算。

上表載有對本集團的業績、資產或負債構 成重大影響的附屬公司詳細資料。

43. 或然負債

於二零一八年十二月三十一日,本集團並 無任何重大或然負債(二零一七年:無)。

综合財務報表附註 For the year ended 31 December 2018 截至二零一八年十二月三十一日止年度

CAPITAL COMMITMENTS 44.

44. 資本承擔

Capital commitments contracted for at the end of the reporting period but not yet incurred are as follows:

於報告期末的已訂約但尚未產生資本承擔 如下:

		2018 二零一八年 HK\$ 港元	2017 二零一七年 HK\$ 港元
Licensing right of mobile game Property, plant and equipment Unlisted equity instruments	手機遊戲特許權 物業、廠房及設備 非上市股權工具		12,502,400 81,525 6,251,200 18,835,125

OPERATING LEASE COMMITMENTS 45.

The Group as lessee

At 31 December 2018, the total future minimum lease payments under non-cancellable operating leases are payable as follows:

經營租賃承擔 45.

本集團作為承租人

於二零一八年十二月三十一日,不可撤銷 經營租賃支付之未來最低租金總額如下:

		2018 二零一八年 HK\$ 港元	2017 二零一七年 HK\$ 港元
Within one year In the second to fifth years inclusive After five years	一年內 第二至五年(包括首尾兩年) 五年後	4,037,916 6,712,969 3,050,419	2,500,738 7,400,032 4,817,952
		13,801,304	14,718,722

Operating lease payments represent rentals payable by the Group for certain of its offices and factory premises. Leases are negotiated for an term of 1 to 10 years and rentals are fixed over the lease terms and do not include contingent rentals.

經營租賃付款指本集團就其若干辦公室及 廠房處所應付之租金。租賃的平均租期協 定為1至10年及租金為按租期之固定租金, 且不包括或然租金。

For the year ended 31 December 2018 截至二零一八年十二月三十一日止年度

45. **OPERATING LEASE COMMITMENTS** (Continued)

The Group as lessor

All of the Group's investment properties are held for rental purposes. All of the properties held have committed tenants for the next 1 to 3 years (2017: 1 to 10 years).

At 31 December 2018 the total future minimum lease payments under non-cancellable operating leases are receivable as follows:

45. 經營租賃承擔(續)

關聯人士交易

被視為關聯人士交易:

46.

本集團作為出租人

本集團所有投資物業持作租賃用途。所持 所有物業已於未來1至3年(二零一七年:1 至10年)內均已有承諾租賃之租戶。

於二零一八年十二月三十一日,不可撤銷 經營租賃應支付未來最低租金總額為以下 應收款項:

截至二零一八年及二零一七年十二月

三十一日止年度,與下列人士進行之交易

		2018 二零一八年 HK\$ 港元	2017 二零一七年 HK\$ 港元
Within one year In the second to fifth years inclusive Over five years	一年內 第二至五年(包括首尾兩年) 五年後	1,108,741 211,803 – 1,320,544	151,061 2,874,411 3,884,612 6,910,084

46. **RELATED PARTY TRANSACTIONS**

For the years ended 31 December 2018 and 2017, transactions with the following parties are considered to be related party transactions:

JE Eurniture A director of the Company, Mr. 捷豐傢俱 本公司董事梁國賢先生於 Leung Kwok Yin, has beneficial 該公司擁有實益權益。 interests. JF Household A director of the Company, Mr. 捷豐家居用品 本公司董事梁國賢先生於 Leung Kwok Yin, has beneficial 該公司擁有實益權益。 Furnishings (BVI) (維爾京群 Limited interests. 島)有限公司 A.C.R. Equipment A director of the Company, Mr. 捷豐冷凍器材 本公司董事梁國賢先生於 Leung Kwok Yin, has beneficial Supplies Limited 有限公司 該公司擁有實益權益。 interests. King Leader Investment A key management of the Group, 領皇投資 本集團主要管理人員李恒 Limited Mr Li Hang Sze, has beneficial 有限公司 思先生於該公司擁有實益 interests 權益。 鳳凰數位娛樂有限公司 A director of the Company, Mr. 鳳凰數位娛樂 本公司董事鄭丁港先生於 Cheng Ting Kong, has beneficial 有限公司 該公司擁有實益權益。 interests. A director of the Company, Mr. 帝國信貸財務 本公司董事鄭丁港先生於 Cheng Ting Kong, has beneficial 該公司擁有實益權益。 有限公司 interests.

Imperium Credit Limited

综合財務報表附註 For the year ended 31 December 2018 截至二零一八年十二月三十一日止年度

46. **RELATED PARTY TRANSACTIONS** (Continued)

46. 關聯人士交易(續)

- (a) In addition to those related party transactions and balances disclosed elsewhere in the consolidated financial statements, the Group had the following transactions with its related parties during the year:
- 除本綜合財務報表其他部分所披露 (a) 的關聯人士交易及結餘外,於年內, 本集團與其關聯人士進行以下交易:

		2018 二零一八年 HK\$ 港元	2017 二零一七年 HK\$ 港元
Rental income from — JF Furniture	來自以下公司之租金收入 — 捷豐傢俱	_	762,150
Leasing charges paid to — JF Furniture	向以下公司支付租賃費用 — 捷豐傢俱	2,305,928	1,104,861
Purchase from — JF Furniture	向以下公司購買 一 捷豐傢俱	3,595,296	2,924,796
License fees paid to — A.C.R. Equipment Supplies Limited	向以下公司支付特許費 一 捷豐冷凍器材有限公司	120,000	120,000
Consultancy fee paid to — King Leader Investment Limited	向以下公司支付諮詢費 - 領皇投資有限公司	180,000	_
Service charge paid to - 鳳凰數位娛樂有限公司	向以下公司支付服務費 - 鳳凰數位娛樂有限公司	2,226,396	_
Interest expense paid to — Imperium Credit Limited	向以下公司支付利息開支 - 帝國信貸財務有限公司	147,945	_
Salaries to a close family member of a director	給予一名董事近親之薪金	1,423,934	_

JF Furniture has guaranteed bank loans made to the Group of approximately HK\$44,951,928 at 31 December 2018 (2017: HK\$39,659,612).

於二零一八年十二月三十一日捷 豐傢俱已向本集團之銀行貸款約 為 44,951,928 港 元(二 零 一 七 年 : 39,659,612港元)作出擔保。

NOTES TO THE CONSOLIDATED FINANCIAL STATEMENTS 综合財務報表附註 For the year ended 31 December 2018 截至二零一八年十二月三十一日止年度

46.	REL	ELATED PARTY TRANSACTIONS (Continued) 46.			關聯人士交易 (續)				
	(a)	(Continued)			(a)	(續)			
		During the year, the key management personnel compensation paid by the Group including amounts paid to the Company's director as disclosed in note 11 to the consolidated financial statements and certain of the highest paid employees as disclosed in note 12 to the consolidated financial statements.					年內,本集團支付予主要管理人員 的酬金包括如綜合財務報表附註11 內所披露支付予本公司董事以及如 綜合財務報表附註12內所披露支付 予若干位最高薪酬人士的金額。		
	(b)	Balance with related parties At 31 December 2018 and 2017, the Group had the following balances with related parties:				(b)	與關聯	^後 人士的結餘	
							於二零一八年及二零一七年十二月 三十一日,本集團與關聯人士有下 列結餘:		
						No ^t 附言		2018 二零一八年 HK\$ 港元	2017 二零一七年 HK\$ 港元
		— Kin — JF	rom related companies Ig Leader Investment Limited Household Furnishings (BVI) Limited	應收關聯公司款項 一 領皇投資有限公 一 捷豐家居用品(維 京群島)有限2	主爾	(i) (i)		453,170 4,737,355	 4,737,355
	Due to related companies — JF Furniture — 鳳凰數位娛樂有限公司 — Imperium Credit Limited		應付關聯公司款項 一 捷豐傢俱 一 鳳凰數位娛樂有限公司 一 帝國信貸財務有限公司		(i) (i) (ii)		(3,884,479) (488,238) (30,000,000)	(14,981,902) — —	
								(29,182,192)	(10,244,547)
	Notes:			附註:					
	 (i) The amounts due from/(to) related companies are unsecured interest-free and have no fixed repayment terms. (ii) The amounts due to related companies of HK\$30,000,000 was unsecured, interest bearing at 2.00% per annum and repayable within one year. 						(i)	應收/(應付)關單 押、免息及無固定	拳公司款項為無抵 國款期。
					(ii)	應付關聯公司款項30,000,000港元為 無抵押、按每年2.00%計息及須於一 年內償還。			
47.	APP	ROVA	L OF THE FINANCIAL ST	TATEMENTS	47.	財務	報表的	り批准	

The financial statements were approved and authorised for issue by the board of directors on 29 March 2019.

董事會已於二零一九年三月二十九日批准 及授權刊發本財務報表。

