## ANNUAL REPORT 2020

## THE YEAR HAUNTED BY COVID-19





Kerry Logistics Network Limited 0636.HK

## **QUICK FACTS**

59
countries & territories

42,00+
employees worldwide

74M ft<sup>2</sup>

10,000+
self-owned operating vehicles

ASIA SPECIALIST
CHINA FOCUS
GLOBAL NETWORK

## **CONTENTS**

- **02** Corporate Information & Key Dates
- **03** Financial Highlights
- 05 2016-2020 Financial Summary
- 06 Logistics Facilities
- 12 Chairman's Statement
- **14** Results Overview
- 15 Management Discussion and Analysis
  - 15 Business Review
  - 20 Financial Review
  - 21 Staff and Remuneration Policies
- 22 Sustainability Report
- **52** Awards and Citations
- **58** Corporate Governance Report
- **78** Directors and Senior Management
- **91** Report of Directors
- 118 Independent Auditor's Report
- **126** Statement of Accounts
- **222** Definitions

# CORPORATE INFORMATION & KEY DATES

## **BOARD OF DIRECTORS**

Executive Directors
Mr KUOK Khoon Hua (Chairman)
Mr MA Wing Kai William (Group Managing Director)
Mr CHEUNG Ping Chuen Vicky
Mr NG Kin Hang

Non-executive Director Ms TONG Shao Ming

Independent Non-executive Directors Ms KHOO Shulamite N K Ms WONG Yu Pok Marina Mr YEO Philip Liat Kok Mr ZHANG Yi Kevin

## **AUDIT AND COMPLIANCE COMMITTEE**

Ms WONG Yu Pok Marina (Chairman) Ms TONG Shao Ming Mr ZHANG Yi Kevin

## **REMUNERATION COMMITTEE**

Ms KHOO Shulamite N K (Chairman) Mr KUOK Khoon Hua Mr MA Wing Kai William Mr YEO Philip Liat Kok Mr ZHANG Yi Kevin

## NOMINATION COMMITTEE

Mr KUOK Khoon Hua (Chairman) Ms KHOO Shulamite N K Ms WONG Yu Pok Marina Mr YEO Philip Liat Kok

### **FINANCE COMMITTEE**

Mr MA Wing Kai William (Chairman) Mr NG Kin Hang Ms TONG Shao Ming

## **RISK MANAGEMENT COMMITTEE**

Mr MA Wing Kai William (Chairman) Mr NG Kin Hang (plus two members of the senior management and a department head, who are non-members of the Board)

### **COMPANY SECRETARY**

Ms LEE Pui Nee

### **AUDITOR**

PricewaterhouseCoopers Certified Public Accountants and Registered PIE Auditor

### **LEGAL ADVISER**

Davis Polk & Wardwell Norton Rose Fulbright Hong Kong

## **REGISTERED OFFICE**

Victoria Place, 5th Floor, 31 Victoria Street Hamilton HM 10. Bermuda

## CORPORATE HEADQUARTERS AND PRINCIPAL PLACE OF BUSINESS IN HONG KONG

16/F, Kerry Cargo Centre, 55 Wing Kei Road Kwai Chung, New Territories, Hong Kong

## PRINCIPAL SHARE REGISTRAR AND TRANSFER AGENT

Ocorian Management (Bermuda) Limited Victoria Place, 5th Floor, 31 Victoria Street Hamilton HM 10. Bermuda

## HONG KONG BRANCH SHARE REGISTRAR AND TRANSFER OFFICE

Tricor Investor Services Limited Level 54, Hopewell Centre 183 Queen's Road East, Hong Kong

## **INVESTOR RELATIONS**

T 852 2410 3600 F 852 2480 5958 E IR@kln.com

## **WEBSITE**

www.kln.com

## **KEY DATES**

Annual General Meeting 26 May 2021

Closure of Registers of Members 21 to 26 May 2021 and 1 June 2021

Proposed Payment of Final Dividend 11 June 2021

## FINANCIAL HIGHLIGHTS

HK\$M

**REVENUE** 

53,361

**30%** 

**SEGMENT PROFIT** 

IL

2,583

**8%** 

RMALISED

▲ 6%
STATUTORY

**IFF** 

1,017

**64%** 

**CORE OPERATING PROFIT** 

3,320

**^** 20%

**CORE NET PROFIT** 

1,828

**33%** 

PROFIT ATTRIBUTABLE TO THE SHAREHOLDERS

2,896

**58%** 

**▼ 24%**STATUTORY

FINAL DIVIDEND

HK CENTS PER SHARE

23.8

**GEARING** 

33.6%/2.8%

Note.

Normalisation involved excluding the operating profit generated / disposal gain resulted from the two warehouses in Hong Kong, which were sold in 2019 1H.

## **REVENUE BY SEGMENT**



## REVENUE BY REGION



## **SEGMENT PROFIT**

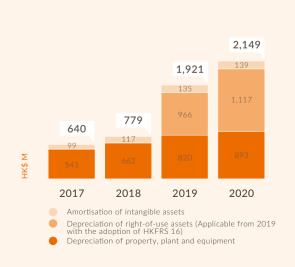


## PROFIT ATTRIBUTABLE TO THE SHAREHOLDERS



### **DEPRECIATION AND AMORTISATION**

## **DIVIDEND PER SHARE & PAYOUT RATIO**





Dividend payout ratio (Interim and final dividend/Core net profit)
 Special dividend

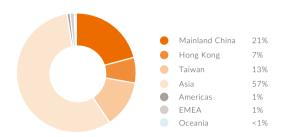
Final dividend
Interim dividend

## 2016 - 2020 FINANCIAL SUMMARY

Income statement	2020 HK\$'000	<b>2019</b> HK\$'000	<b>2018</b> HK\$'000	<b>2017</b> HK\$'000	<b>2016</b> HK\$'000
Revenue	53,360,540	41,139,102	38,138,528	30,787,654	24,035,567
Operating profit	4,427,196	5,200,992	3,491,694	3,063,853	2,677,360
Finance costs	(303,095)	(358,171)	(224,245)	(159,825)	(145,209)
Share of results of associates and joint ventures	118,164	85,530	110,734	64,784	101,003
Profit before taxation	4,242,265	4,928,351	3,378,183	2,968,812	2,633,154
Taxation	(772,746)	(588,951)	(506,561)	(469,350)	(397,596)
Profit after taxation	3,469,519	4,339,400	2,871,622	2,499,462	2,235,558
Non-controlling interests	(573,762)	(551,077)	(431,847)	(383,565)	(358,356)
Profit attributable to the Shareholders	2,895,757	3,788,323	2,439,775	2,115,897	1,877,202
Represented by:					
Core net profit	1,828,442	1,374,098	1,326,330	1,183,063	1,104,024
Change in fair value of investment properties, net of deferred tax	1,067,315	501,813	1,127,445	917,834	773,178
Change in fair value of financial instruments	-	-	(14,000)	65,000	-
Gain on disposal of warehouses	-	1,957,540	-	-	-
Impairment	-	(45,128)	-	(50,000)	_
Profit attributable to the Shareholders	2,895,757	3,788,323	2,439,775	2,115,897	1,877,202
Assets and liabilities	2020 HK\$'000	2019 HK\$'000	2018 HK\$'000	2017 HK\$'000	<b>2016</b> HK\$'000
Non-current assets	35,168,627	32,205,467	28,148,752	25,998,821	22,367,726
Net current assets	6,822,788	6,017,714	2,565,010	1,797,767	3,582,096
Total assets less current liabilities	41,991,415	38,223,181	30,713,762	27,796,588	25,949,822
Long-term liabilities and non-controlling interests	(14,508,516)	(15,209,832)	(10,670,489)	(9,972,927)	(10,649,919)

## **LOGISTICS FACILITIES**

## **FACILITIES BY REGION**



## **OWNED FACILITIES BY REGION**



## **GFA GROWTH** M Sq.ft.

Leased Facilities

Owned Investment Properties

Owned Self-Used Properties

Total

## LEASED FACILITIES BY REGION



## PARTICULARS OF MATERIAL LOGISTICS FACILITIES

			Approximate GFA owned			
		Usage type	Total (sq.ft.)	Attributab (sq.ft.)	ole (%)	
A.	Properties classified as Investment Properties					
1.	Kerry Cargo Centre 55 Wing Kei Road, Kwai Chung, New Territories, Hong Kong Kwai Chung Town Lot No. 455	Warehouse	1,443,356	1,443,356	100.0	
2.	Song Than Logistics Centre 20 Thong Nhat Boulevard, Song Than Industrial Zone 2, Di An District, Binh Duong Province, Vietnam	Logistics centre	789,012	789,012	100.0	
3.	Kerry TC Warehouse 1 3 Kin Chuen Street, Kwai Chung, New Territories, Hong Kong	Warehouse	659,783	659,783	100.0	
4.	Kerry Changsha Logistics Centre 1189 Zhong Qing Road, Kai Fu District, Changsha, China	Logistics Centre	637,070	637,070	100.0	
5	Kerry Wuhan Logistics Centre 7 Shang Mao Da Road, Zou Ma Ling Street, West Lake District, Wuhan East, China	Logistics Centre	630,521	630,521	100.0	
6.	Kerry Warehouse (Tsuen Wan) 3 Shing Yiu Street, Kwai Chung, New Territories, Hong Kong Kwai Chung Town Lot No. 452	Warehouse	591,973	591,973	100.0	
7.	Kerry TC Warehouse 2 35 Wing Kei Road, Kwai Chung, New Territories, Hong Kong Kwai Chung Town Lot No. 437	Warehouse	490,942	490,942	100.0	
8.	Kerry Tampines Logistics Centre 19 Greenwich Drive, Tampines Logistics Park, Singapore	Logistics centre	371,466	371,466	100.0	
9.	Kerry Kunshan Logistics Centre Phase 2 No. 118 Yuxi Middle Road, Qiandeng Town, Kunshan, China	Logistics centre	363,092	363,092	100.0	

			Approximate GFA owned			
		Usage type	Total	Attributal	ole	
			(sq.ft.)	(sq.ft.)	(%)	
A.	Properties classified as Investment Properties (continued)					
10.	Kerry Warehouse (Sheung Shui) 2 San Po Street, Sheung Shui, New Territories, Hong Kong	Warehouse	356,253	356,253	100.0	
11.	Kerry Warehouse (Kwai Chung) 4-6 Kwai Tai Road, Kwai Chung, New Territories, Hong Kong	Warehouse	286,628	286,628	100.0	
12.	Kerry Warehouse (Fanling 1) 39 On Lok Mun Street, On Lok Tsuen, Fanling, New Territories, Hong Kong	Warehouse	283,580	283,580	100.0	
13.	Kerry Xi'an Logistics Centre 110 Fengye Da Road West, Fengdong New Town, Xixian New District, Xian, China	Logistics centre	276,058	276,058	100.0	
14.	Shenzhen Kerry Futian Logistics Centre No. 15 Tao Hua Road, Futian Free Trade Zone, Shenzhen, China	Logistics centre	268,656	268,656	100.0	
15.	Kerry Chongqing Logistics Centre Phase 1 No. 69 Baohuan Road, Huixing Street Block, Yubei District, Chongqing, China	Logistics centre	224,976	224,976	100.0	
16.	Hefei Logistics Centre 2346 Shi Xin Road, Taohua Industrial Park, Hefei, China	Logistics centre	204,383	204,383	100.0	
17.	Vietnam Danang Logistics Centre Street No. 3, Hoa Khanh Industrial Zone, Lien Chieu District, Da Nang City, Vietnam	Logistics centre	116,444	116,444	100.0	

			Approximate GFA owned		d
		Usage type	Total	Attributab	ole
			(sq.ft.)	(sq.ft.)	(%)
B.	Properties classified as Warehouse, Logistics Centres and Port Facilities				
1.	Kerry Siam Seaport 113/1 Moo 1, Silo Road, Tungsukha sub-district, Sriracha District, Chonburi Province, Thailand	Warehouse & Port facilities	6,366,549 (site area)	5,088,146 (site area)	79.9
2.	KMTL Myit Nge Dry Port Land Mark No. (1), (4), C1+4–C12, Myint Nge, Amarapura Township, Mandalay Region, Myanmar	Dry Port	1,858,892 (site area)	1,226,571 (site area)	66.0
3.	KMTL Yawarthagyi Dry Port Plot No. B, Yangon – Mandalay Railway Road, Ywarthargyi, East Dagon Township, Yangon Region, Myanmar	Dry Port	1,742,412 (site area)	1,149,713 (site area)	66.0
4.	Kerry Shanghai Fengxian Logistics Centre 12th Street, Qingcin Town, Fengxian District, Shanghai, China	Logistics centre	1,196,734	1,196,734	100.0
5.	Kerry Indev Irungattukottai Inland Container Depot Plot Numbers A11, A12, B7 & B8, SIPCOT Industrial Park, Irungattukottai, Sriperumbudur, Tamilnadu, India	Warehouse & Container depot	850,727 (site area)	425,364 (site area)	50.0
6.	Kerry Chongqing Logistics Centre Phase 2 No. 69 Baohuan Road, Huixing Street Block, Yubei District, Chongqing, China	Logistics centre	707,878	707,878	100.0
7.	Kerry Bangna Logistics Centre 33/2 Moo7, Bangpla District, Bangplee, Samutprakarn 10540, Thailand	Logistics centre	638,671	638,671	100.0
8.	Chengdu Longquan Logistics Centre North of Line 13 and West of Guihua, Second Road, South District, Bohe Town, Chengdu, Economic & Technological Development Zone, China	Logistics centre	608,097	608,097	100.0
9.	Kerry Wuxi Logistics Centre No. 2 Xinxiang Road, Wuxi, China	Logistics centre	533,206	533,206	100.0
10.	Linkou Logistics Centre Number 58, Dinghu Road, Guishan District, Taoyuan City 333, Taiwan	Logistics centre	473,087	234,982	49.7
11.	Shenzhen Kerry Yantian Port Logistics Centre Lot No. 26, South Area of Yantian, Port Free Trade Zone, Shenzhen, China	Logistics centre	464,741	255,607	55.0
12.	Kerry Xiamen Logistics Centre No. 18 Haijing South Road, Export Processing Zone, Haicang District, Xiamen, China	Logistics centre	449,172	449,172	100.0

			Approximate GFA owned		
		Usage type	Total	Attributak	ole
			(sq.ft.)	(sq.ft.)	(%)
B.	Properties classified as Warehouse, Logistics Centres and Port Facilities (continued)				
13.	Thailand Eastern Seaboard Logistics Centre Hemaraj Eastern Seaboard Industrial Estate, Land Plot B13 Tambon Tasith Amphur Plukdaeng, Rayong, Thailand	Logistics centre	374,110	374,110	100.0
14.	Kerry Zhengzhou Logistics Centre No. 137 Yitong Street, Zhengzhou Economic & Technological Development Zone, Zhengzhou, China	Logistics centre	358,979	358,979	100.0
15.	Tai Po Product Customisation and Consolidation Centre 12 Dai Kwai Street, Tai Po Industrial Estate, Tai Po, New Territories, Hong Kong	Logistics centre	275,593	275,593	100.0
16.	Kerry Worldbridge Logistics Centre Land Tittle No. 29369, Damnak Sangke Village, Sangkat Preak Kampeus, Khan Dangkor, Phnom Penh, Kingdom of Cambodia	Logistics centre	219,731	131,839	60.0
17.	Thailand Laem Chabang Logistics Centre Highway No. 7, (Bypass Laem Chabang) Nong-kham Sub-District, Sriracha District, Chonburi Province, Thailand	Logistics centre	213,254	213,254	100.0
18.	Kerry Kunshan Logistics Centre Phase 1 No. 118 Yuxi Middle Road, Qiandeng Town, Kunshan, China	Logistics centre	203,990	203,990	100.0



## CHAIRMAN'S STATEMENT

## SCALING UP TO NAVIGATE CHANGE

2020 was a very unusual year where we saw great disruptions and shifts in trade flows brought about by the COVID-19 pandemic. Over the course of the year we went from, among other things, sourcing personal protective equipment (PPE) globally for Mainland China in the first few months to exporting PPE and other goods from Mainland China to the rest of the world in the second quarter and beyond. We also dug deep into our local markets to provide logistics support to various government and emergency response agencies, as well as ensuring that the supply chains for daily necessities and hotly demanded stay-at-home goods remained intact.

Our position of being an Asia headquartered logistics company with a global reach served us well and will continue to enable us to offer to our clients unique supply chain solutions to from and within Asia.

I am pleased that the resilience, tenacity and speed of our professional team and business have enabled KLN Group to weather the unprecedented challenges of 2020 and contributed to keeping the global supply chain functioning. We are grateful to have achieved a record year in both revenue and core net profit. The Group also reached a new milestone when Kerry Express Thailand was successfully listed on the Stock Exchange of Thailand in December. My sincere appreciation and heartfelt gratitude go to our staff and management team, business partners and clients, for their faith and trust in the robustness of our network.

Going forward, we feel that being able to operate at scale and integrate the appropriate technology to better serve clients will be critical success factors for a logistics company such as ours. The proposed strategic cooperation with S.F. Holding will enable us to scale up our operations as well as to engage in meaningful R&D to innovate further on how we operate and serve our customers. We are confident that this cooperation will significantly enhance KLN Group's competitiveness in the global logistics arena and create value for our clients, colleagues and shareholders. We hope to receive the support from all our shareholders to make this happen.

Over the years, we have grown from a warehousing business to become a global logistics solutions provider with a diversified business mix. In this we owe our success to the tireless efforts and dedication of our industry professionals across the globe and to the decisive leadership of our experienced senior management team.

Looking ahead, we aim to build on the resilience and diversity of our business model and the resourcefulness of our people to reach new heights.

HUA KUOK Chairman



The resilience, tenacity and speed of our professional team and business have enabled KLN Group to weather the unprecedented challenges of 2020 and contributed to keeping the global supply chain functioning."

## RESULTS OVERVIEW

The Group recorded an increase in revenue of 30% to HK\$53,361 million in 2020 (2019: HK\$41,139 million). Core operating profit went up 20% to HK\$3,320 million (2019: HK\$2,765 million). Core net profit also rose 33% year-on-year to HK\$1,828

million (2019: HK\$1,374 million). Profit attributable to the Shareholders was HK\$2,896 million. Excluding the gain from disposal of two warehouses in Hong Kong in 2019, the year-on-year growth was 58% (2019 normalised: HK\$1,830 million).

	2020 HK\$ million	2019 HK\$ million	
Segment profit			
IL			
- Logistics operations	2,096	1,894	+11%
- Hong Kong warehouse	487	541	-10% *
	2,583	2,435	+6% **
IFF	1,017	622	+64%
	3,600	3,057	
Unallocated administrative expenses	(280)	(292)	
Core operating profit	3,320	2,765	+20%
Core net profit	1,828	1,374	+33%
Change in fair value of investment properties, net of deferred tax	1,068	501	
Goodwill impairment	-	(45)	
Profit attributable to the Shareholders, excluding gain from disposal of two warehouses in Hong Kong in 2019	2,896	1,830 ***	+58%

<sup>\*</sup> Normalised year-on-year change is -1%

 $(Normalisation\ involved\ excluding\ the\ operating\ profit\ generated\ from\ the\ two\ warehouses\ in\ Hong\ Kong\ which\ were\ sold\ in\ 2019)$ 

<sup>\*\*</sup> Normalised year-on-year change is +8%

<sup>\*\*\*</sup> Statutory profit attributable to the Shareholders in 2019 was HK\$3,788 million

## MANAGEMENT DISCUSSION AND ANALYSIS

## **BUSINESS REVIEW**

### MARKET OVERVIEW

The COVID-19 pandemic has brought unprecedented challenges to everything from global public health to people's livelihoods. The stop-and-go momentum of the global economy has caused severe disruption to the global supply chain. Demand and supply chains were left seriously affected, and some sectors collapsed while others thrived.

Economic growth gradually picked up globally in mid-2020 as lockdown measures eased. Mainland China, in particular, exceeded the world's expectation, and bounced back to pre-pandemic levels partly driven by the rapid growth of its e-commerce market.

With human mobility severely curtailed, the role of logistics has become ever more paramount. Raw materials, work in progress (WIP) and finished goods still need to be transported and delivered. In 2020, KLN Group achieved record growth in both revenue and core net profit, clearly demonstrating the Group's resilience and capability to evolve through the pandemic.

### IL GROWTH SUSTAINED

The Group's IL division recorded a normalised segment profit growth of 8% in 2020, mainly driven by the strong performance in Hong Kong and Taiwan. Businesses in the rest of Asia were seriously affected due to widespread lockdowns and stay-at-home orders. General consumption and the F&B industry were among the hardest hit. However, the rise in e-commerce business and diversification to essential supplies made up for the drop.

## HONG KONG CLIENTELE EXPANDED

The Hong Kong IL division grew by 10% in 2020, benefitting from the rise in demand for homedelivered daily necessities, electronic goods and pharmaceutical logistics. The Hong Kong warehouse business contracted in 2020 compared with 2019 mainly due to the disposal of two warehouses in 2019 1H.

## MAINLAND CHINA PROFIT IMPROVED

The segment profit for the IL division in Mainland China bounced back in 2020 2H, offsetting the 37% drop in 2020 1H. This was due to the resumption of manufacturing activities, recovery of local consumption and the rapid growth of the e-commerce market in Mainland China. The Group has further strengthened its foothold in the Hainan Free Trade Port to tap into the growing duty-free and inbound e-commerce market and enhanced its service capability in chemical logistics to capture market potential.



## TAIWAN PERFORMANCE ROBUST

The IL business in Taiwan expanded by 19% year-on-year in segment profit, capitalising on the growth of semi-conductors and electronics manufacturing, the increasing demand in pharmaceutical logistics as well as the rise in e-commerce business. The robust performance of Science Park Logistics' bonded operations was another driver for its growth.

## **ASIA BUSINESS MAINTAINED**

The IL business in Asia sustained despite severe lockdowns across the region, driven by the switch from consumer goods business to the essential supply sectors. The Group expanded its express business to the Philippines through the establishment of a joint venture company in 2021 Q1 in which the Group has a 51% interest.

## KERRY EXPRESS THAILAND SPIN-OFF COMPLETED

The spin-off and separate listing of Kerry Express Thailand on the Stock Exchange of Thailand was completed in December 2020, with the Group holding a 52.1% stake.

### **IFF THRIVED**

The IFF division was the powerhouse of KLN Group's business in 2020, accounting for 28% of the total segment profit, with its segment profit for the full year increasing by 64% year-on-year compared to a 40% growth in 2020 1H. The growth was mainly driven by a high global demand for pandemic-related goods as well as production and exports from Mainland China. It created the favourable conditions for the Group to capture opportunities from the unprecedented volatile global freight market, in terms of rates, capacity and equipment availability.




In times of adversity, KLN Group's competitiveness sets it apart. The IFF performance in 2020 stands as testament to the Group's capability in devising creative and efficient logistics solutions, which were in high demand when the global supply and logistics infrastructure suffered damage.

Kerry Apex recorded an increase in volume of 17%, strengthening its Trans-Pacific market position. It was the number one NVOCC from Thailand, Vietnam, Indonesia and Malaysia to the US, the number two NVOCC from Asia to the US for 2020.

## **FACILITY PORTFOLIO UPDATES**

In Mainland China, the 340,000-sq-ft chemical logistics centre in Cangzhou commenced operation in 2021 Q1. Construction of the 827,000-sq-ft logistics centre in Qingdao is expected to complete in 2021 Q2. The 1,043,000-sq-ft logistics centre in Guangzhou, the 305,000-sq-ft chemical logistics facility in Zhangjiagang, the 644,000-sq-ft hub and logistics centre in Zhuhai and the 545,000-sq-ft bonded logistics centre in Hainan are expected to complete construction in 2022.



## **OUTLOOK**

The current vaccination campaigns notwithstanding, there is still a very long way to go in achieving global herd immunity and a return to the "pre-pandemic normal", particularly given the resurgent waves and the emergence of new variants of the virus. However, as vaccination programmes gather pace, economies will begin to reopen, and with it, a boost for domestic consumption which will in turn bring a recovery to the IL business. For the IFF business, the demand will remain strong. The overall market situation in 2021 1H is expected to remain similar to 2020 2H but with lower volatility. The global supply chain is not likely to see normality until after 2021.

Scale and technological advances are crucial for any company in this industry to retain its competitiveness over its peers and drive changes in the global logistics arena. To this end, the proposed strategic cooperation with S.F. Holding will scale up KLN Group, extending its reach and enhancing its R&D capabilities. Coupled with a diversified geographical presence and a broad range of service capabilities, it will allow KLN Group to strengthen its resilience, enhance its flexibility and provide more diversified product offerings to its customers during these unprecedented times.

KLN Group will continue to work with its stakeholders to leverage its strengths and equip itself for any challenges it might face in this everchanging world. The Group is prepared to seize any opportunity that may arise, as well as to enhance its value for stakeholders.

## PROPOSED STRATEGIC INVESTMENT FROM S.F. HOLDING

On 10 February 2021, a Joint Announcement was made amongst S.F. Holding (acting through its wholly-owned subsidiary), the Company and Kerry Properties Limited, a Controlling Shareholder and substantial shareholder of the Company. Pursuant

to the Joint Announcement, S.F. Holding will make a voluntary conditional cash offer to shareholders to acquire a controlling stake in the equity interest of the Company. The proposed transaction is subject to satisfaction of certain pre-conditions. These preconditions include certain inter-conditional special deals, including the disposals of certain Hong Kong warehouses and the Company's Taiwan businesses, being entered by the Company with Kerry Holdings Limited, the substantial shareholder of the Company. If the proposed transaction does not proceed, these special deals also will not proceed.

Details of the preceding proposed transactions could be found in the Joint Announcement.

The proposed strategic cooperation with S.F. Holding will scale up KLN Group, extending its reach and enhancing its R&D capabilities."

## FINANCIAL REVIEW

The Group has centralised financing policies which apply to all business units within the network. The policies are reviewed on a periodical basis along with the change in market situation and financial position of the Group.

Most of the Group's assets and liabilities are denominated in different functional currencies of the overseas subsidiaries' respective countries. The Group generally does not enter into foreign exchange hedges in respect of its long-term equity investments in overseas subsidiaries, associates and joint ventures. For the foreign currency exposure arising from business activities, certain subsidiaries used forward contracts to hedge their foreign exchange exposure from trading transactions during the year, the amount of which was insignificant to the Group. The Group will continue to closely monitor its foreign exchange position and if necessary, hedge its foreign exchange exposure by entering into appropriate hedging instruments. As at 31 December 2020, total foreign currency borrowings amounted to the equivalent of HK\$5,861 million (including HK\$2,914 million denominated in New Taiwan Dollar and HK\$1,261 million denominated in United States Dollar), which represented approximately 65% of the Group's total bank loans of HK\$9,011 million.

Out of the Group's total bank loans as at 31 December 2020, HK\$3,942 million (representing approximately 44%) was repayable within one year, HK\$2,567 million (representing approximately 28%) in the second year and HK\$2,502 million (representing approximately 28%) in the third to fifth years. The Group maintains most of its bank loans on an unsecured basis, with unsecured debt accounting for approximately 91% of total bank loans. In relation to the secured bank loans of HK\$833 million as at 31 December 2020, the securities provided include legal charges over certain non-current assets with aggregate net book value of HK\$2,656 million, assignments of insurance proceeds of certain properties, and certain balances of restricted and pledged deposits. A majority of the bank loans were borrowed at floating interest rates and were not held for hedging purposes.

As at 31 December 2020, the gearing ratio for the Group was 33.6% (2019: 34.6%). The ratio was calculated as total bank loans and overdrafts, divided by equity attributable to the Shareholders excluding put options written on non-controlling interests.

As at 31 December 2020, the Group had total undrawn bank loan and overdraft facilities of HK\$11,259 million which may be used to fund material capital expenditure. The Group will also continue to secure financing as and when the need arises.

As at 31 December 2020, the Group had no material contingent liabilities.

## STAFF AND REMUNERATION POLICIES

As at 31 December 2020, the Group had approximately 42,300 employees. The remuneration to employees includes salaries maintained at competitive levels while bonuses are granted on a discretionary basis. The Group provides training to its staff to enhance technical and product knowledge. The Group's remuneration policies are formulated based on the performance of individual employees. Other employee benefits include provident fund, insurance, medical, sponsorship for educational or training programmes, share option schemes and share award scheme.

21

## SUSTAINABILITY REPORT

## 1 ABOUT THIS REPORT

This is the fifth sustainability report published by Kerry Logistics Network Limited (the "Company" or "KLN") with its subsidiaries (the "Group"), covering the approach and performance of the Group for the financial year ended 31 December 2020.

## 1.1 REPORTING SCOPE AND BOUNDARY(1)

Unless otherwise specified, the environmental and social information in this sustainability report covers the headquarters in Hong Kong and the Group's major operations in Hong Kong, Mainland China, Taiwan, Thailand and the United States, including integrated logistics ("IL") services (including supply chain solutions, industry solutions, food and beverage ("F&B") trading and express delivery), international freight forwarding ("IFF") services and leasing of warehousing space.

According to the reporting principle of materiality, the Group will regularly review the reporting scope and boundary to provide meaningful sustainability disclosures to its stakeholders.

## 1.2 REPORTING PRINCIPLES

This report was prepared in accordance with the "comply or explain" provisions of Environmental, Social and Governance Reporting Guide (the "ESG Guide") under Appendix 27 to the Main Board Listing Rules issued by the Stock Exchange of Hong Kong Limited ("Stock Exchange"). The Group adheres to the reporting principles of materiality, quantitative, consistency and balance.

Note:

<sup>(1)</sup> The scope excludes operations in some countries in Asia, Americas, EMEA and Oceania.

Materiality	Material sustainability issues are identified through stakeholder engagement. Internal and external factors such as company strategy and stakeholder concerns are taken into account in the process. Please refer to the section headed "Stakeholder Engagement" in this report for details.
Quantitative	Quantitative information is accompanied by a narrative, explaining its purpose, impacts, and giving comparative data where appropriate.
Consistency	Consistent methodologies are adopted to allow for meaningful comparisons of sustainability data over time. Any changes that may affect comparisons with previously reported information and performance will be explained accordingly.
Balance	An unbiased picture of the Group's performance is provided by explaining achievements and the challenges faced by the Group.

## 1.3 CONFIRMATION AND APPROVAL

The information documented in this report is sourced from the Group's official documents, statistical data, management and operation information, and is collected by the Group's policies. The report has been confirmed and approved by the board of directors of the Company (the "Board") on 25 March 2021.

## 1.4 OPINION AND FEEDBACK

This report is available in both English and Chinese on the Company's website (www.kln.com) and the website of the Stock Exchange. The Group welcomes feedback and comments from its stakeholders via email at IR@kln.com to strengthen its future sustainability reporting.

## **2 BOARD STATEMENT**

The COVID-19 outbreak has greatly disrupted connections among people and posed unprecedented challenges to the world. Yet where there is risk, there lurks opportunity. The crisis has accelerated the sustainability agenda, driving shifts in the market, customers' behaviours and business operations.

By embedding sustainability into the business, KLN has maintained its strong momentum in times of crisis. The Group continues to thrive, create and deliver value to all its stakeholders.

KLN is more than a logistics company – it's a critical network for connecting people to communities and businesses across Asia and around the globe."

The Board is ultimately responsible for overseeing the Group's sustainability issues. Under the delegation of the Board, the Audit and Compliance Committee ("ACC") and the Risk Management Committee ("RMC") ensure sustainability issues are aligned with corporate strategies and the enterprise risk management system. ACC and RMC work closely with ESG Taskforce and various internal and external parties to ensure a comprehensive, rigorous and coherent approach is maintained across all business units when considering all aspects of managing the Group's sustainability-related risks and opportunities.

The wellbeing of employees is paramount to ensuring the Group can operate as usual in the midst of a pandemic. The Group has been working to formulate a business contingency plan, which includes splitting its workforce, enhancing technical support for remote working and meetings, and introducing various anti-epidemic measures following government guidelines.

Climate change is at the top of the political agenda recently. Governments have successively committed to achieving carbon neutrality. For example, Mainland China aims to be carbon neutral by 2060, while Hong Kong has pledged to become carbon neutral by 2050. The transition to a lowercarbon society will lead to significant investments and changes in consumer behaviour. The Group strives to set meaningful sustainability-related targets related to its business, while the Board monitors the progress through the support of ESG Taskforce. In 2020, the Group took a modest but crucial first step by developing a climate change policy statement. As a leading industrial player, the Group is committed to playing its part in achieving a carbon-neutral future.

With the 24/7 operating logistics network, the Group helps communities recover, rebuild and reconnect.

Going forward, the Group will continue to play an essential role in building bonds among businesses and markets in the "new normal", reconfiguring the value chain and creating value for its stakeholders.

## **3 APPROACH TO SUSTAINABILITY**

A robust governance structure is essential to ensure that sustainability issues are incorporated into the corporate agenda, thereby keeping the Group on course in the face of headwinds.

## 3.1 SUSTAINABILITY GOVERNANCE

The Group has established a sound sustainability governance structure, as shown in the following diagram.

## SUSTAINABILITY GOVERNANCE STRATEGY DEVELOPMENT **Board** Risk Management Committee **Audit and Compliance Committee** Oversee the materiality & Evaluate & determine our sustainability sustainability reporting related risks **ESG Taskforce** Facilitate communication, cooperation and collaboration **IMS Committee\* Global Executive Committee** Consists of Group Managing Director & Business & Function Unit heads Consists of Board Members & Senior Management EXECUTION **Business & Function Units Business Ethics** Supply Chain Community

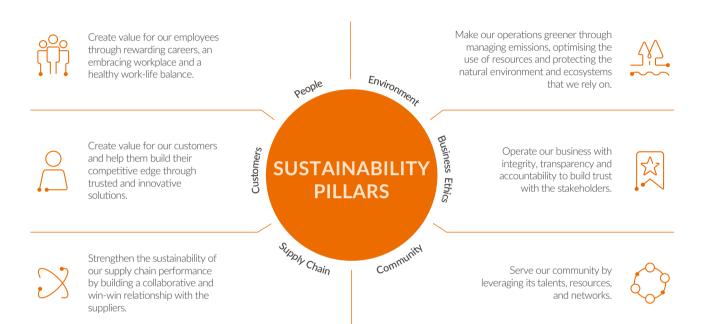
25

<sup>\*</sup> Integrated Management System Committee ("IMS Committee") has been established to identify, assess and manage various risks accross our operations related to OHS, quality, environmental and supply chain security.

## 3.2 SUSTAINABILITY PILLARS

The Group believes that sustainability is fundamental to the success of its business. Its philosophy is to create long-term value for its stakeholders that is in line with the sustainable and responsible growth of its business. The Group aspires to be a responsible corporate citizen and believes that transparency and accountability are important foundations for building trust with its stakeholders.

## **VALUE CREATION**



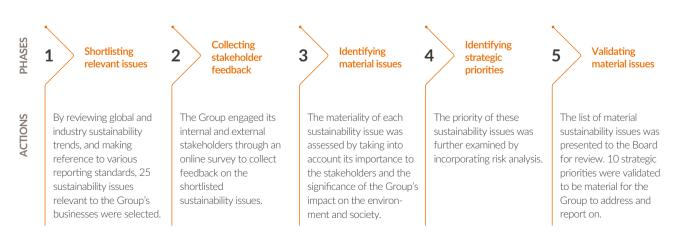
### 3.3 STAKEHOLDER ENGAGEMENT

Stakeholder engagement helps the Group to review potential sustainability risks and opportunities, which is relevant to the strategic development of the business. By communicating with the stakeholders, the Group can understand and address their needs and concerns. In its daily operations, the Group communicates with key internal and external stakeholders via various channels.



In 2020, the Group formally engaged with internal and external stakeholders for the first time through an online survey. Through this process, the Group understands the views of stakeholders from a broader perspective, as well as the impacts of the Group on the environment and society.

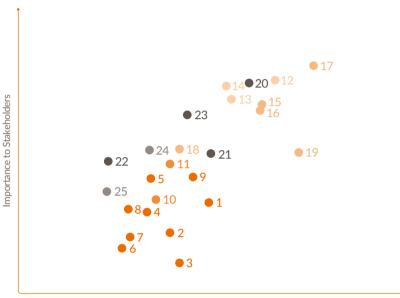
## **MATERIALITY ASSESSMENT PROCESS**



## 3.3.1 MATERIALITY MATRIX

The result of the materiality assessment is presented in the form of a materiality matrix to reflect the feedback of internal and external stakeholders.

## **MATERIALITY MATRIX**



Significance of the Group's Impact on the Environment and Society



### **Environment**

- **1** Greenhouse gases management
- 2 Air pollution management
- 3 Wastewater management
- 4 Waste management
- 5 Energy use and efficiency
- 6 Water use and efficiency
- 7 Other resource use and efficiency
- 8 The environment and natural resources management
- 9 Responding to climate change



### **Supply Chain**

- 10 Environmental risk management in supply chain
- 11 Social risk management in supply chain



### Rusiness Ethics

- 12 Protecting data privacy
- 13 Protecting intellectual property rights
- 14 Anti-corruption



## People

- 15 Employment management system
- 16 Diversity, equal opportunity and eliminating discrimination
- 17 Occupational health and safety
- 18 Training and development
- 19 Preventing child labour and forced labour



### Customers

- **20** Service and product quality management
- 21 Enhancing customer experience
- 22 Fair and responsible marketing
- 23 After-sales management



### Community

24 Understanding the needs of the community25 Supporting community development

## 3.3.2 STRATEGIC PRIORITIES

To identify, prioritise and manage the potential risks arising from specific sustainability issues, the Group has incorporated a risk lens to its materiality assessment. The Group has assessed the level of risk for each sustainability issue. Issues that may have a material impact on the Group's business and external environment are identified as strategic priorities for the Group.

The table below presents the relevant sustainability issues and highlights the strategic priorities. In this report, the Group responds to stakeholders' opinions and articulates strategic priorities of high interest to it.

Pillars	Sustainability Issues		Strategic Priorities	Address under section
People	15	Employment Management System		Improving Employment Management
	16	Diversity, Equal Opportunity and Eliminating Discrimination	~	Creating Diverse and Inclusive Workplace
	17	Occupational Health and Safety	~	Promoting Workplace Safety and Wellness
	18	Training and Development	~	Nurturing and Developing Employees
	19	Preventing Child Labour and Forced Labour		Upholding Labour Standards
Environment	1	Greenhouse Gases Management	~	Tackling Climate Change
	2	Air Pollution Management		Managing Environmental Footprint
	3	Wastewater Management		Managing Environmental Footprint
	4	Waste Management		Managing Environmental Footprint
	5	Energy Use and Efficiency		Tackling Climate Change
	6	Water Use and Efficiency		Managing Environmental Footprint
	7	Other Resource Use and Efficiency		Managing Environmental Footprint
	8	The Environment and Natural Resources Management	~	Managing Environmental Footprint
	9	Responding to Climate Change	<b>~</b>	Tackling Climate Change
Customers	20	Service and Product Quality Management		Delivering Quality Services
	21	Enhancing Customer Experience	~	Enhancing Customer's Experience
	22	Fair and Responsible Marketing		Marketing Responsibly
	23	After-Sales Management		Managing After-Sales Service
Business Ethics	12	Protecting Data Privacy	~	Protecting Data Privacy and Intellectual Property Rights
	13	Protecting Intellectual Property Rights		Protecting Data Privacy and Intellectual Property Rights
	14	Anti-Corruption	<b>~</b>	Preventing Corruption
Supply Chain	10	Environmental Risk Management in Supply Chain		Collaborating with Suppliers
	11	Social Risk Management in Supply Chain		Collaborating with Suppliers
Community	24	Understanding the Needs of the Community		Caring for Community
	25	Supporting Community Development	<b>✓</b>	Caring for Community

### 3.4 POLICIES AND GUIDELINES

The Group has established a list of policy statements regarding social and environmental issues and good governance, forming the guiding principles for its sustainability framework.

The Group recognises the importance of sharing its social and environmental commitments with various stakeholder. The Group's major sustainability policy statements are accessible on the Company's website (www.kln.com/en/group/sustainability/policy-statements/).

## 3.5 REGULATORY COMPLIANCE

By aligning with the enterprise risk assessment framework, the Group assesses the regulatory compliance risks in the jurisdictions in which it operates and identifies laws and regulations that have significant impacts on it, which are described in the relevant sections of this report.

Any material breach of or non-compliance with those laws and regulations may adversely affect businesses, financial conditions and operations of the Group, key impacts are described as follows.

 Regulatory or legal action brought against the Group or its employees that could result in fines, penalties and/or imprisonment

- Negative impacts with regard to the Group's bottom line, such as share price, potential future earnings, resulting from loss of confidence of investors and customers
- Business interruption resulting from adverse events, such as systems shutdown, suspension of the business, cyber extortion, employee injuries, pollution to the environment
- Damage to the reputation or brand of the Group, for example, negative media coverage and public censure

The Group recognises the importance of regulatory compliance and implements monitoring measures to ensure compliance with the relevant laws and regulations, which are articulated in the relevant sections of this report. The Group also stays abreast of the latest regulatory developments and will provide appropriate training for relevant employees. In 2020, there were no non-compliance cases which resulted in significant fines and nonmonetary sanctions with those relevant laws and regulations.

## 3.6 SUSTAINABILITY ROADMAP

Sustainability is a journey, not a destination. In 2020, the Group began developing its three-year sustainability roadmap with the assistance of an independent consultant. The formulation of this is a crucial step for the Group to take full advantage of its sustainability journey.

## THREE-YEAR SUSTAINABILITY ROADMAP



This roadmap provides a clear and comprehensive picture of the Group's sustainability strategy through a step-by-step process. It also helps the Group to prioritise improvement actions and optimise the deployment of resources accordingly.



Employees are the key drivers of the Group's sustainable growth. None of its achievements would have been possible without the great people who work in the Group. The Group is committed to creating value for employees through rewarding careers, an embracing workplace and a healthy work-life balance.

## THE GROUP'S WORKFORCE

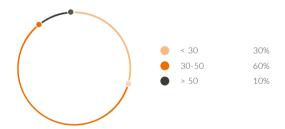
## TOTAL NUMBER OF EMPLOYEES<sup>(2)</sup>

42,371

## **EMPLOYEE BY GENDER**



## **EMPLOYEE BY AGE GROUP**



## **EMPLOYEE BY REGION**



Note:

(2) It covers operations in all countries with both full-time and part-time employees as at 31 December 2020.

## 4.1 PROMOTING WORKPLACE SAFETY AND WELLNESS

The Group's Occupational Health and Safety ("OHS") System is aligned to the requirements of the International Organisation for Standardisation ("ISO") 45001 (former OHSAS 18001). Third-party is entrusted to conduct independent health and safety audits of the system regularly to ensure its effectiveness. The Group's Occupational Health and Safety Policy Statement sets out how it provides a safe and healthy workplace and reflects key strategic objectives.

Integrated Management System ("IMS") Committee has been established to identify, assess and manage various risks across the Group's operations related to occupational health and safety. Safety guidelines and procedural manuals are well communicated with employees to identify hazards and assess the associated risks. Employees are trained and encouraged to report on potential hazards.

The Group adheres to applicable laws and regulations, including but not limited to the Occupational Safety and Health Ordinance in Hong Kong, the Disaster Prevention and Protection Act in Taiwan, the Occupational Safety, Health and Environment Act B.E. 2554 (A.D. 2011) in Thailand, and other relevant laws and regulations in other overseas jurisdictions where the Group operates.

### **4.1.1 WAREHOUSE SAFETY**

## FIRE SAFETY

Regular fire drills and emergency evacuation simulations are arranged to equip employees with knowledge and skills in an emergency.

### DANGEROUS GOODS HANDLING

Specialised training is arranged to support employees to handle dangerous goods in strict accordance with regulations on goods transport, handling and warehousing.

## 4.1.2 DRIVER SAFETY

In Taiwan, various system enhancement is adopted in fleets to protect drivers, maintain road safety and improve route efficiencies. Mobile digital video recorders ("MDVR") are installed in trucks in response to government initiatives to reduce the number of traffic accidents. It reduces blind spots as drivers have a widened field of view. and enhances side and rear vision. In addition. trucks are equipped with Global Positioning System ("GPS") trackers, accelerometers, network connectivity sensors and temperature sensors. Therefore, supervisors can remotely monitor the speed and temperature of trucks and perform route tracking. Inappropriate behaviour such as speeding, stopping abruptly and making sharp turns can be easily detected.

Besides, the development of Vision-based Driver Assistance System ("VDA") that enhances driver safety, is currently in progress. It is anticipated that this will further improve the safety of fleet operations.

## 4.1.3 SAFETY TRAINING

To ensure the Group's employees have adequate awareness and knowledge to perform their duties safely, extensive safety training is provided, including but not limited to OHS training for new joiners, regular refresher training, first aid training covering basic first aid, cardiopulmonary resuscitation ("CPR") and automated external defibrillator ("AED"). In addition, an e-learning platform has been established to facilitate employees' access to relevant learning materials.

## 4.1.4 EMPLOYEE HEALTH AND WELLBEING

### MENTAL HEALTH

Workshops relating to stress management, mental wellbeing in the workplace and mindfulness training are delivered. As part of the Employee Assistance Programme, a 24-hour counselling hotline and professional advice are provided to employees and their direct family members on handling stress relating to work or family. For example, pregnancy counselling is provided for expectant mothers in Taiwan.

## PHYSICAL HEALTH

The Group provides a comprehensive medical scheme to eligible employees. Designated levels of employees have voluntary annual health screening. Fitness programmes are available for employees in some regions. In the offices, fruit and healthy snacks are served at refreshment corners. Corporate sports events, such as Kerry Challenge Cup, are also organised to promote employee fitness. In 2020, the Group organised various workshops, such as "Traditional Chinese Medicine Perspective: Prevention of COVID-19", "30 mins Office Stretches Workshop", "Fight with Virus DIY Workshop (Aroma Alcohol and Hand Rub)" and "Health and Skin Care from Traditional Chinese Medicine Perspective".

## 4.1.5 PROTECTING EMPLOYEES THROUGH COVID-19

Throughout the year, COVID-19 has impacted people's lives significantly. The Group has taken immediate actions to develop business continuity plans for all the business units and rolled out a series of measures to protect and support employees during the COVID-19 pandemic. Hygiene and protective equipment, such as surgical masks, disinfectants, and bleaching agents, have been distributed to employees. Changes are made to the Group's operation, including work from home arrangement and special duty roster, to enable the employees to work in a safe distance from each other. The Group has also kept the employees informed of freight schedules, working arrangement and safety measures through email and a dedicated COVID-19 portal.

## 4.2 CREATING DIVERSE AND INCLUSIVE WORKPLACE

The Group places great importance on building a diverse and inclusive workplace where employees can unleash their full potential. The Group adheres to applicable laws and regulations, including but not limited to the Sex Discrimination Ordinance in Hong Kong, the Labour Law of the PRC, the Law of the PRC on the Protection of Rights and Interests of Women, the Equal Pay Act of 1963 in the US, and other relevant laws and regulations in other overseas jurisdictions where the Group operates. The Group's Global Equal Opportunities Policy prohibits any form of harassment and discrimination with respect to age, gender, race, ethnic origin, religious belief and more. The Group's Social Responsibility Policy Statement also sets out the commitment to promoting zero discrimination.

The Group respects any differences, including but not limited to gender, age, nationality, religion, sexual orientation, physical and mental health.

### 4.2.1 INCLUSIVE RECRUITMENT AND DEVELOPMENT

The diversity of employees and leadership is an essential consideration in hiring and promotion practices. The Group establishes a fair performance evaluation system to ensure that employees are treated equally in terms of promotion, transfer, training and development, dismissal and redundancy.

The Group offers employment opportunities for elderlies, retirees and people with disabilities. The Group has employed people with disabilities in Thailand, including visually impaired people, to provide massages for the employees. The Group also enhances the accessibility of the workplace for employees with disabilities or chronic illness by providing appropriate facilities, such as handrail and lifts.

#### 4.2.2 RESPECTFUL WORKPLACE

The Group provides orientation training, including guidelines on equal opportunities, human rights, and anti-discrimination to raise employee awareness. The Group maintains an effective dialogue with employees through relevant communication channels and grievance procedures, such as annual employee appraisals, a dedicated V.O.I.C.E. mechanism for handling employees' complaints and suggestions.

### 4.3 NURTURING AND DEVELOPING EMPLOYEES

The Group recognises the value of empowering its employees through development and training. Training and development not only nurture a skilled workforce and future leaders of the Group but also talents for the benefit of society.

Nurturing young professional is one of the Group's focus areas. The Group launches apprenticeship programs, internships and management training programs in various locations.

The Group organises various training for its employees based on the identified training needs and training matrix, which covers personal development, leadership and service excellence, as well as safety and wellness. The Group delivers orientation training for new hires while job-specific training for existing employees enhances their technical skills. The Group encourages and assists employees in obtaining professional or academic qualifications.

### **OUR STORIES**

#### YOUNG EXECUTIVES ACADEMY

Since 2001, Young Executives Academy ("YEA"), a young talents development programme designed by the Group, has been supporting its strategic growth by nurturing future leaders. It paves the best journey for potential candidates at different career stages – from student interns, fresh graduates and management associate.

YEA is comprised of four high flyers programmes, which are tailored for candidates at various stages of their career development.

- The 12-month Management Associate Programme advances career for young talents with solid working experience and potential in taking up key roles in corporate development.
- The Management Trainee ("MT") Programme nurtures fresh graduates to become the Group's future business leaders. The programme offers job rotations across different business streams with overseas exposure.
- The 12-month Graduate Trainee ("GT") Programme is tailored to prepare fresh graduates. The programme offers intensive development in specific businesses of respective regions.
- The 6-month Internship Programme allows candidates to gain hands-on experience and explore directions for career progression. Outstanding interns are given a fast pass to the Group's MT/GT programmes after their graduation.

### 4.4 IMPROVING EMPLOYMENT MANAGEMENT

The Group attracts and retains the best talent in the market, supported by a sound employee management system, in relation to compensation and dismissal, recruitment and promotion, working hours, rest periods and other benefits and welfare. The Group adheres to applicable laws and regulations, including but not limited to the Employment Ordinance in Hong Kong, the Labour Protection Act B.E. 2541 (1998) in Thailand, and other relevant laws and regulations in other overseas jurisdictions where the Group operates.

The Group treasures its employees' contributions and provides them with a comprehensive benefits package, including medical insurance and sponsored education or training programs. To address employees' special needs, the Group promotes family-friendly practices by setting up nursing rooms in our Hong Kong and Taiwan offices. A progressive career prospect encourages employees to strive for excellence in an organisation. The Group establishes a career development evaluation mechanism for promoting competent employees and offering opportunities for career development.

To enhance the connections with employees, the Group reviews employee welfare and meets with employees regularly.

#### 4.5 UPHOLDING LABOUR STANDARDS

The Group strictly prohibits the use of child and forced labour in its operations. The Group adheres to applicable employment laws and regulations as described in the section headed "Improving Employment Management". The Group has set up robust mechanisms, particularly in the hiring process, to prevent, monitor, and report such practices. The Group expects its suppliers to adhere to the same standards as stipulated in its Social Responsibility Policy Statement. The Group reviews supplier practices and requires its supplies to declare they will align with the Group's requirements.

To the best of the Group's knowledge, there are no operations or suppliers identified to have significant risks for the child and forced labour incidents. Looking forward, the Group will include Business Partner Code of Conduct in its supplier engagement process.



With a total of 74 million square foot of land and facilities under management and over 10,000 self-owned operating vehicles, the Group recognises its responsibility to protect the Earth. The Group works to make its operations greener by tackling climate change and managing its environmental footprint.



#### **5.1 TACKLING CLIMATE CHANGE**

Issues related to climate change have had and could have an impact on the Group, such as operational risk from extreme weather events, and policy and legal risk from tightening policy and legal requirements related to climate change. The Group is committed to identifying and managing these impacts and developing strategies in line with global and industry practices by establishing the Climate Change Policy Statement. Together with the guidance of Environmental Policy Statement, the Group tackles climate change by managing climate risks and greenhouse gas ("GHG") emissions through mitigation, adaption and resilience.

### 5.1.1 CLIMATE-RELATED ISSUES MANAGEMENT

Extreme weather brought by climate change will pose physical risks to the Group's operations. The Group introduces precautionary measures against the extreme weather impacts on facilities and business interruptions. For operations in extreme hot and cold weather, policies relating to stroke prevention on extreme hot and cold days are implemented.

37

The Group also duly takes out insurance for property damage to customers or self-own properties to minimise losses caused by extreme weather events, such as flooding, typhoon, tsunami and sea perils.

### 5.1.2 GHG EMISSIONS AND ENERGY MANAGEMENT

The Group is always looking for ways to reduce GHG emissions through maximising efficiencies of fleet and facilities.

#### **FLEET EFFICIENCIES**

The Group is committed to improving fleet efficiency through operational optimisation and fleet modernisation. To optimise its operation, the Group focuses on enhancing route planning and instilling proper driving habits through measures such as carrier capacity optimisation, mileage yield monitoring, driving training, and regular fleet maintenance. To modernise its fleet, the Group is exploring the use of alternative fuel vehicles. Electric, hybrid or natural gas vehicles have been used on a trial basis in Mainland China, Hong Kong, Taiwan and Thailand. In Hong Kong, all commercial vehicles are Euro IV or more efficient models, and a replacement plan has been formulated to phase out all Euro IV diesel vehicles.

#### **FACILITIES EFFICIENCIES**

In daily operations, the Group improves the efficiency of its facilities and equipment by implementing appropriate practices.

#### BUILDING ENVELOPE

In the Group's cold storage facilities, energy loss through exterior doors is reduced by minimising the time and frequency of door opening.

#### LIGHTING

The Group has been progressively replacing T8 fluorescent light tubes with more energy-efficient light-emitting diode ("LED") lamps to reduce energy consumption and associated GHG emissions at the warehouses. In 2020, one warehouse in Hong Kong underwent the upgrade and over 600 of light tubes were replaced. Similar projects will be extended to all other warehouses.

#### AIR CONDITIONING AND REFRIGERATION SYSTEM

In general, the room temperature of the workplace managed by the Group is maintained at around 24-26°C. To ensure effective operation of the air conditioning system, maintenance plans are implemented, such as regular cleaning of dust filters and fan coils.

In Mainland China, the Group prefers environmentally friendly air conditioners in its procurement process, especially for those that do not require refrigerant additions for 6 to 10 years.



#### BUILDING HONG KONG'S FIRST NATURAL REFRIGERATION FACILITY

Cold stores are one of the main facilities of the Group's operations. It requires R22 refrigerant, which is a conventional refrigerant commonly used. R22 has been phased out due to its significant impact on ozone depletion and global warming.

Since 2017, the Group has been exploring alternatives to replace R22. One of the Group's cold store in Hong Kong, has decided to adopt the use of greener and more efficient refrigerants – a mixture of ammonia and carbon dioxides. In addition, it consumes less energy. According to a feasibility study conducted by an external consultant in 2018, it is estimated that energy savings of 39% can be achieved compared to conventional refrigeration system.

The replacement project started in the fourth quarter of 2019 and the completion will be postponed to 2022 due to the social distancing measures on construction sites.

#### RENEWABLE ENERGY

Introducing renewable energy into the operation of its facilities is a way to maximise energy efficiency and reduce associated GHG emissions. The Group has implemented solar installation projects at various locations.

In Hong Kong, solar panels were installed on the rooftop of one of the Group's buildings since the Group is a participant of the Feed-in Tariff ("FiT") Scheme launched by the HKSAR Government. The solar photovoltaic system is connected to the main grid of the power company and has been effective since early 2020.

The Group has also installed solar panels at its selected facilities in Mainland China, Taiwan and Thailand. The solar installations generate approximately 7,000,000 kWh of electricity annually and reduce associated GHG emission by nearly 4,000 tonnes.

#### **EMPLOYEE AWARENESS**

The Group promotes environmental protection messages to employees through internal communications. In the coming year, the Group plans to organise further training relating to sustainability.

#### **5.1.3 QUANTITATIVE PERFORMANCE**

#### **GHG EMISSIONS**

To better understand its carbon footprint, the Group has engaged an external professional consultancy firm, Carbon Care Asia ("CCA"), to implement carbon assessment. The quantification process of GHG emissions follows the guidelines<sup>(3)</sup> published by the Electrical and Mechanical Services Department and the Environmental Protection Department of Hong Kong, with reference to international standards such as the Greenhouse Gas Protocol and the ISO 14064-1 standard.

The total GHG emissions of the Group in 2020 are very similar to that of 2019, decreasing by 1.4%. Scope 1 GHG emissions made up 79.3% of the total GHG emissions; it decreased by 1.4% compared to 2019, mainly because of a decrease in direct energy consumption from combustion of gasoline, diesel and liquefied petroleum gas ("LPG").

Environmental Data <sup>(4)</sup>	Unit	2020	2019(5)
Scope 1 – Direct emissions and removals <sup>(6)</sup>	tonne(s) CO <sub>2</sub> e	276,120	280,000
Scope 2 – Energy indirect emissions <sup>(7)</sup>	tonne(s) CO <sub>2</sub> e	72,068	73,000
Total greenhouse gas ("GHG") emissions	tonne(s) CO <sub>2</sub> e	348,188	353,000

#### **ENERGY CONSUMPTION**

The total energy consumption of the Group in 2020 decreased by 7.7% compared to 2019. Direct energy consumption made up 88.1% of the total energy consumption; it decreased by 8.6% compared to 2019, in relation to the decreased consumption of gasoline, diesel and LPG.

Environmental Data <sup>(4)</sup>	Unit	2020	2019
Total direct energy consumption intensity	kWh/revenue (HKD'000)	17.04	24.19
Total indirect energy consumption intensity	kWh/revenue (HKD'000)	2.31	3.01
Total energy consumption	kWh	1,032,701,226	1,118,808,000
Total direct energy consumption	kWh	909,307,633	995,115,000
Total indirect energy consumption	kWh	123,393,593	123,693,000

#### Notes:

- (3) Guidelines to Account for and Report on Greenhouse Gas Emissions and Removals for Buildings (Commercial, Residential or Institutional Purposes) in Hong Kong.
- (4) In terms of the scope of environmental data, it covers key entities in Hong Kong, Mainland China, Taiwan, Thailand and the United States.
- (5) For better accuracy, "Scope 1 Direct emissions and removals" and "Total greenhouse gas ("GHG") emissions" are recalculated. Looking forward, the Group will conduct a holistic review of its data and emission factors and update the presentation format in preparation for future target setting.
- (6) Scope 1 includes direct emissions from combustion of fuel in mobile sources and fugitive releases from equipment and systems.
- (7) Scope 2 includes energy indirect emissions from purchased electricity from power companies and purchased cooling from facilities management.

#### 5.2 MANAGING ENVIRONMENTAL FOOTPRINT

The Group recognises the impacts of its operations on the environment and natural resources. The Group adheres to applicable laws and regulations, including but not limited to the Air Pollution Control Ordinance in Hong Kong, the Law of the PRC on Prevention and Control of Environmental Pollution by Solid Waste, the Enhancement and Conservation of the National Environmental Quality Act B.E. 2535 (1992) in Thailand, and other relevant laws and regulations in other overseas jurisdictions where the Group operates. Guided by the Group's Environmental Policy Statement, the Group strives to develop and operate an environmental management system ("EMS") that sets high standards for pollution prevention, resource conservation and legal compliance. The established EMS has been accredited to the ISO14001 standard and is implemented at the business units in Hong Kong, Mainland China, and Singapore.

The Group's state-of-the-art logistics facilities, namely Tai Po Product Customisation and Consolidation Centre ("PC³") in Hong Kong and Kerry Tampines Logistics Centre in Singapore, both attained the Leadership in Energy and Environmental Design ("LEED") (Gold) recognition for the eco-designs that benefit the environment. Additionally, PC³ is also the first industrial building in Hong Kong being certified with the Hong Kong Building Environmental Assessment Method ("HK-BEAM") (Gold). The Group will take environmental considerations into account in new construction where feasible.

#### 5.2.1 POLLUTION PREVENTION

#### AIR EMISSIONS AND SPILLAGE

The Group implements preventive measures under the EMS to minimise the environmental impact of spills and fires. Prevention of spillage and fires have been integrated into the Group's daily operations. The Group has been modernising its fleet to reduce associated air emissions. For details, please refer to the section headed "Tackling Climate Change – GHG Emissions and Energy Management".

Emissions of NO<sub>x</sub>, SO<sub>x</sub> and RSP by the Group in 2020 decreased by 60.7%, 4.6% and 54.1% compared to 2019. These were related to the reduction in travelling and decreased mobile combustion of gasoline and diesel.

Environmental Data <sup>(8)</sup>	Unit	2020	2019
Nitrogen oxides ("NO <sub>x</sub> ") emissions	tonne(s)	904	2,300
Sulphur oxides (" $SO_x$ ") emissions	tonne(s)	1.4	1.5
Respirable suspended particulate ("RSP") <sup>(9)</sup> emissions	tonne(s)	85	184

#### Notes:

<sup>(8)</sup> In terms of the scope of environmental data, it covers key entities in Hong Kong, Mainland China, Taiwan, Thailand and the United States.

<sup>(9)</sup> RSP are particulate matters with aerodynamic diameter less than or equal to 10 micrometers, thus also named as PM10.

#### WASTE MANAGEMENT

The Group always looks for ways to divert materials from landfill by applying the "4Rs" (i.e. reduce, reuse, recycle and replace).

Reduce	Provide customers with reverse logistics services to reduce the disposal of defective products
Reuse	<ul> <li>Use of re-treaded tires to extend their life cycle where applicable</li> <li>Reuse the carton boxes</li> </ul>
Recycle	<ul> <li>Recycle the regulated electrical equipment ("REE") under the Producer Responsibility Scheme on Waste Electrical and Electronic Equipment ("WPRS") in Hong Kong</li> <li>Recover heavy metals from the waste of electrical and electronic equipment ("WEEE"), e.g. obsolete computers, electronic goods, customers' products</li> </ul>
Replace	Replace wooden pallets with recycled plastic pallets where applicable

Apart from general waste management, the Group implements stringent control on hazardous wastes handling. The warehouses in Hong Kong are registered "Chemical Waste Producer(s)" under the provisions of local regulations. Major wastes categories include spent lubricating oil, organic solvents, pesticides, used fluorescent tubes, refrigerants, printed circuit boards and other hazardous wastes. Licensed waste collectors are engaged to handle these wastes.

The amount of hazardous waste generated by the Group in 2020 decreased by 54.4% compared to 2019, while the amount of non-hazardous waste in 2020 decreased by 56.6% compared to 2019.

Environmental Data <sup>(10)</sup>	Unit	2020	2019
Total hazardous waste	tonne(s)	24	53
Total non-hazardous waste	tonne(s)	7,985	18,400

#### 5.2.2 RESOURCE CONSERVATION

Apart from energy, the Group emphasises saving other resources such as packaging materials, office paper and water.

#### **CONSERVING PACKAGING MATERIALS**

To conserve material as well as reduce waste, the Group encourages employees to follow the 4Rs when handling packaging materials. Consumption of inbound and outbound packaging material (i.e. pallets, carton boxes, cardboard containers dunnage and lashing materials) is reduced by, for example, commingling packaging at each delivery point, reducing reworks and repackaging and replacing carton boxes and wood pallets with more durable materials, such as logistics carts, plastic tote boxes and plastic pallet. In Mainland China, packaging materials are procured according to national green packaging standards in response to the State Post Bureau's call to implement a recycling system for logistics packaging collectively. In Thailand, recycled materials are used to produce packaging boxes. The Group also advises its customers to adopt eco packing methods, such as reducing the uses of plastic materials, replacing wooden pallets with pallets made up of more durable recycled plastic where feasible.

#### Note:

(10) In terms of the scope of environmental data, it covers key entities in Hong Kong, Mainland China, Taiwan, Thailand and the United States.

The amount of packaging material consumed by the Group in 2020 decreased by 32.5% compared to 2019.

Environmental Data <sup>(11)</sup>	Unit	2020	2019
Total packaging material intensity	tonne(s)/revenue (HKD billion)	99	189
Total packaging material	tonne(s)	5,265	7,800

#### CONSERVING OFFICE PAPER

The Group works to achieve a paperless office by digitalising the business operations whenever possible to reduce paper consumption. For example, the Group tends to use electronic approvals instead of paper signatures, make full use of electronic archives and documents, and online communication. To save paper, double-sided printing is adopted, and paper printed on one side is reused. The Group also promotes the use of recycled paper and paper from sustainable sources. For example, the Group's annual reports are printed with Forest Stewardship Council ("FSC") certified paper.

#### **CONSERVING WATER**

As a logistic service provider, the Group does not consider itself as a highly water-intensive enterprise. Water is used primarily for drinking and sanitation, and is sourced from municipal suppliers and discharged into public sewage systems. The Group does not have any water stress issues in its operating areas, nor do the Group have issues finding adequate water sources for its business operations. Nevertheless, the Group strives to conserve water in its daily operations by checking taps and pipes for leaks regularly and monitoring water consumption. At PC<sup>3</sup>, one of the Group's logistics facilities in Hong Kong, rainwater is harvested for irrigating plants.

In 2020, the amount of water consumption of the Group decreased by 9.9% compared to 2019.

Environmental Data(11)	Unit	2020	2019
Water consumption intensity	m³/revenue (HKD'000)	0.01	0.01
Total water consumption	m³	432,357	480,000

#### Note:

<sup>(11)</sup> In terms of the scope of environmental data, it covers key entities in Hong Kong, Mainland China, Taiwan, Thailand and the United States.

## ○ OURCUSTOMERS

As a leading logistics service provider in Asia serving top international brands, the Group endeavours to create value for its customers and help them build their competitive edge through the Group's trusted and innovative solutions. The Group's long-term relationship with customers attests to its quality and reliable services. The Group's dedication to service excellence is recognised through various awards. For details, please refer to the section headed "Awards and Citations" in this annual report.

#### **6.1 ENHANCING CUSTOMER'S EXPERIENCE**

Digital transformation is emerging rapidly in all sectors of the economy. Embracing innovation and enhancing customer experience have long been critical to adding value to the Group's customers while maintaining its competitiveness and future success.

With the growth of the logistics market, the Group brings the Internet of Things ("IoT") to the forefront of its operations by introducing smart sensors to international shipments, enabling total supply chain visibility and sophisticated security measures. Data can be provided to global customers for agile decision-making, thus achieving supply chain optimisation with real-time information on the digital supply chain. The Group harnesses the latest technologies to support the digitalisation of the supply chain with end-to-end visibility.

#### AUTOMATIC WAREHOUSE

In Mainland China, a fully automated smart warehouse is established in Xiamen through a collaboration with a technology giant. It brings together artificial intelligence and robotics technologies to improve operational efficiency and reduce manpower requirements and costs.

In Hong Kong, new robotic arms, namely, Koolbotic, are in place in warehouse operations. The Koolbotic is designed to optimise productivity and throughput of the put-to-order sorting process after picking by batch, suitable for both business-to-business ("B2B") and business-to-customer ("B2C") orders. The arms in place will almost triple the sorting throughput and deliver maximised accuracy, but they also contribute to a better working health and environment for employees as it is set up for handling chilled food products in a chilled environment aiming at nonstop 20 hours operations each day.

#### SUPPLY CHAIN VISIBILITY PLATFORM

KerrierVISION is a real-time, internet-based solution designed to provide customers with customised support for inventory, freight, purchase order and delivery. As part of the KerrierVISION, the electronic proof of delivery ("ePOD") and Track and Trace system provide information about the road freight by tracking the location of trucks, as well as remaining time and distance to destination. The ePOD and Track and Trace system allow the Group to closely monitor the delivery status and provide timely notification to customers in the event of any delays. Furthermore, the ePOD system enables paperless operations and helps to reduce paper usage.

#### MOBILE APPLICATION

With mobile technology development and increasing integration of online and offline customer experience, the Group's express business has designed, developed and deployed an application to extend shipment tracking to mobile devices. It allows the Group's customers to track shipment progress anytime and anywhere easily.

#### **6.2 DELIVERING QUALITY SERVICES**

The Group regards service quality as one of the key competitive advantages of its business and integrates it into the day-to-day operations. The Group's Quality Policy Statement sets a high standard and demonstrates its commitment to service excellence.

In accordance with internationally recognised frameworks, quality management systems have also been established and well adopted at the Group's significant operations to uphold service quality. The Group is compliant with the applicable parts of the integrated management system, which are also audited and certified externally, such as ISO9001 quality management system standards, Transported Asset Protection Association ("TAPA") Facility Security Requirements ("FSR"). The F&B business unit also obtained ISO 22000 food safety management and Hazard Analysis and Critical Control Points ("HACCP") certifications. More information relating to quality accreditations is available from the Company's website (www.kln. com/en/group/about-us/quality-accreditations/).

The Group leverages its extensive industry experience to provide high-quality, cost-effective supply chain solutions to meet its customers' specific business needs. The Group has been successful in offering industry-specific solutions to diverse sectors, including but not limited to electronics and technology, F&B, fashion and lifestyle, fast-moving consumer goods, industrial and material sciences, automotive, and pharmaceutical and healthcare industries. The Group's one-stop services range from vendormanaged inventory, cold chain management, nationwide warehousing and distribution to return management.

45

#### 6.3 MANAGING AFTER-SALES SERVICE

Customer feedback is vital to the Group's persistent pursuit of service excellence. The Group communicates with its customers regularly through various communication channels, such as phone interviews, annual customer surveys, websites, and hotlines. A designated account manager handles a customer. The Group collects, assesses, and acts on the customers' inputs to meet or exceed the Group's pledged service levels and expectations.

The Group-level enquiry and complaint handling procedures, for example, stipulate that complaints should be acknowledged by written response within 24 hours upon receipt, followed by comprehensive follow-up procedures and remedial actions if the complaint is substantiated and validated. It forms part of the performance assessment criteria by the Group's customers.

#### **6.4 MARKETING RESPONSIBLY**

Providing customers with sufficient and accurate information about service and product is essential to build trust and credibility. The Group has developed Corporate Identity Guidelines to guide its marketing and communication materials. In 2020, the Group did not have any significant issues or disputes regarding its marketing practices.



Adherence to business ethics is key to building trust with the Group's stakeholders; therefore, the Group operates its business with integrity, transparency and accountability. Anticorruption is always a top priority, especially for a corporation with operations in 59 geographical regions where the risk of corruption varies. Also, along with digital transformation and technological development, data privacy has become an emerging issue that the Group needs to address.

#### 7.1 PREVENTING CORRUPTION

The Group's Global Anti Bribery Policy is adequately communicated to employees through mandatory induction training. The Board has set a zero-tolerance for any form of bribery, corruption, extortion, money laundering or fraud.

Malpractices are to be detected through effective monitoring and management control. Meanwhile, the Group's Whistleblowing Policy enables employees to report observed and suspected misconducts, irregularities and malpractices in a confidential manner. Reported cases will be followed up promptly; confirmed cases will be reported to the ACC and management.

The Group adheres to applicable laws and regulations, including but not limited to the Prevention of Bribery Ordinance in Hong Kong, the Anti-Money Laundering Law of the PRC, the Anti-Corruption Act in Taiwan, the Act Supplementing the Constitution Relating to the Prevention and Suppression of Corruption B.E. 2561 (2018) in Thailand, and other relevant laws and regulations in other overseas jurisdictions where the Group operates.

### 7.2 PROTECTING DATA PRIVACY AND INTELLECTUAL PROPERTY RIGHTS

The Group treats customer data with strict confidentiality and handles such data with care. The Group adheres to applicable laws and regulations, including but not limited to the Personal Data (Privacy) Ordinance in Hong Kong, the Cybersecurity Law of the PRC, the Cyber Security Management Act in Taiwan and other relevant laws and regulations in other overseas jurisdictions where the Group operates.

The Group's Privacy Policy sets out its approach in collecting and processing personal data and outlines its steps to ensure compliance with the relevant laws and regulations. The Group's ISO27001-compliant information security management system guides its information management practices to ensure those information assets are kept in a secured manner. An Information Security Management Policy Statement is in place to prevent loss and leakage of confidential information, including customer data. The policy is communicated to employees during an induction or through regular refresher training. Related procedures are in place to guide customer information for advertising of the Group's services. In general, contracts specify the scope of confidentiality and all customer information may not be used for any advertising and promotional activities unless specifically approved by the customer.

In 2020, the Group implemented various projects to enhance its cybersecurity. For all regions, the Group has replaced next-generation antivirus solution with a security solution, extended detection and response ("XDR"), enforced Multi-Factor Authentication ("MFA") on Windows Server Remote Desktop Protocol ("RDP") and replaced Security information and event management ("SIEM") solution for better security operation control. The Group also sets up intrusion detection and prevention on network security for headquarters and implemented the next-gen firewall on the cloud server.

If customers and business partners have further concerns about intellectual property rights, the Group will agree with them on procedures to protect their intellectual property rights as part of the service contract in general.



Achieving sustainable development requires not only the Group itself but also cooperation with the Group's partners. The Group's supply chain accounts for a large part of its social and environmental footprint. With increasing market concerns of supply chain transparency, ensuring suppliers' environmental and social standards is crucial for the Group.

#### **8.1 COLLABORATING WITH SUPPLIERS**

The Group collaborates closely with a wide variety of suppliers, such as airlines, shipping companies and owners of leased logistics facilities, to support its strong distribution network connecting 59 geographical regions. The Group will continue to strengthen the sustainability of its supply chain performance by building collaborative and win-win relationships with its suppliers.

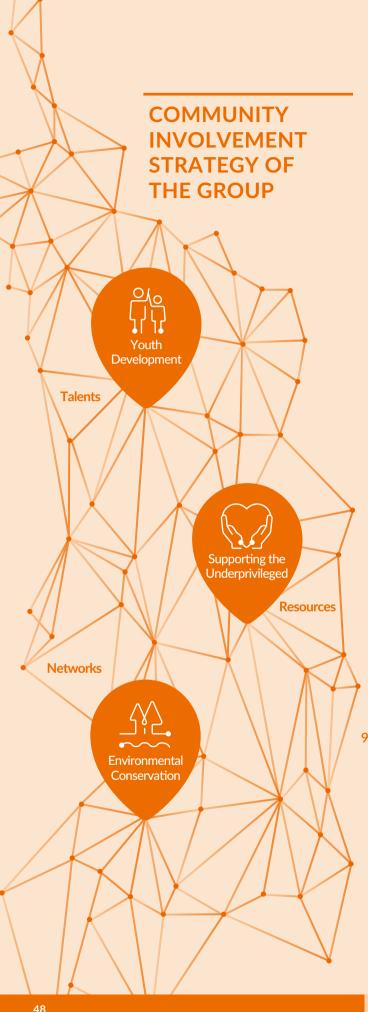
The Group's suppliers are expected to adhere to the Group's Social Responsibility Policy Statement, which requires strong commitments to good sustainability practices concerning ethical conduct, health and safety, employment and human rights practices and environmental sustainability.

#### PROCUREMENT PRACTICE

The Group has a rigorous supplier selection and management process. Before working with new suppliers, the Group conducts a robust prequalification process to ascertain that they meet the criteria and are aligned with the Group's values. Supplier contracts contain clauses with environmental or ethics-related requirements.

The Group remains vigilant to supply chain risks, including sustainability-related risks, through structured performance assessment and monitoring. It enables the Group to develop contingency plans to maintain a high level of service reliability and business continuity.

The Group regularly assesses its existing suppliers' performance in quality, environmental management, and occupational health and safety.



Suppliers that fail to meet the performance requirements of the Group must take corrective action on time or be suspended from doing business with the Group.

In 2020, over 600 suppliers of the Group's headquarters in Hong Kong had gone through performance evaluation, and more than 83% of them retained acceptable or above performance.

#### SUPPLIER ENGAGEMENT

The Group regularly converses with its suppliers to share knowledge and experience on good industry practices and exchange ideas to improve the sustainability performance of its supply chain. For example, in Mainland China, the Group actively communicates with its suppliers on existing industry regulations related to the use of vehicles, replacement of vehicles to models with improved emissions, service quality, as well as the adoption of electric vehicles.

#### **GREEN PROCUREMENT**

The Group's headquarters in Hong Kong continues to maintain a Green Specification List with environmentally-friendly equipment options to guide sustainable procurement practices.



In maintaining the social license to operate, the Group needs to maintain a dialogue with the community, understand its needs and support its development.

#### 9.1 CARING FOR COMMUNITY

The Group has committed itself to serve the community by leveraging its talents, resources and networks. The Group has contributed to various areas, such as youth development, the elderly, the underprivileged and the environment. In 2020, the Group's employees actively participated in various volunteer activities.

#### 9.1.1 OUR CONTRIBUTIONS

#### Youth Development

The future lies in the hands of the youth. The Group always supports initiatives and organisations that promote the rights and wellbeing of the children.

In 2020, key events participated by the Group's employees were as follows.

- "Santa Needs Elves" Christmas gift boxes collection and distribution to ethnic minority children
- "Online tutoring" Volunteering tutoring for Primary to Form 3 students learning from home
- "Book for Bored Children" Book donation to 3 to 12 years old ethnic minority and underprivileged children
- "The Future of E-Learning After COVID" Sharing about e-learning and innovative education and how parents can help their children learn through the pandemic

#### Underprivileged

The Group works to create a positive impact on society by helping those in need. The Group is a supporter of several non-profit and charitable organisations aiming to improve underprivileged wellbeing. The Group's involvement includes monetary support, community and philanthropic events, and in-kind support for community events.

In 2020, the Group's employees joined "Love Teeth Day 2020" jointly organised by the Community Chest, Hong Kong Dental Association and Oral Health Education Unit of the Department of Health, which aims to enhance oral health services for the needy. Besides, the Group's employees participated in "Chinese Tutors Wanted". Volunteers set aside one hour each week to chat online with ethnic minority elementary school students in Chinese.

#### Environment

The Group believes that a good corporate citizen should take up the responsibility of building a greener and more sustainable community. In Mainland China, business units strictly follow internal guidelines to avoid providing logistics services related to nationally protected animals.

In 2020, the Group's employees participated in "Glow Green Christmas Installation". Participants collected plastic and collaborated with a local design studio to prepare a 7-metre installation of leaf-like light holders, planters and LED neon light tubes made from almost 7,000 upcycled polyethylene terephthalate ("PET") items.

The Group sponsored the "Walk for Nature" walkathon organised by World Wild Fund for Nature Hong Kong in Mai Po Reserve.

# OUR STORIES

#### **HUMANITARIAN LOGISTICS SUPPORT**

During the challenges of the pandemic, the Group is committed to leveraging industry expertise and strategic strengths to provide solutions for relief work worldwide. On a daily basis, the Group is at the forefront of transporting emergency supplies and household goods to support local communities and healthcare professionals. In 2020, key humanitarian logistics supports were as follows.

- In Mainland China, the Group participated in initiatives such as the "Green Channel for Transport Rescue Materials to Wuhan", which provided free shipments and relief supplies to the provinces under lockdown.
- In Taiwan, the Group completed the complimentary delivery of 5,600 pieces of T-shirts, donated by its clients, to two local hospitals.
- In the United Kingdom, the Group delivered 5,000 pairs of compression socks, donated by Glasgow-based online travel retailer, to frontline health professionals across Scotland. Deliveries were made to hospitals in Glasgow, Aberdeen, Edinburgh and Dundee, with more than 5,000 planned deliveries in London within a week.
- In Malaysia, the Group facilitated its client to deliver 200,000 surgical masks to 40,000 families within a week.
- In Indonesia, the Group supported the campaign initiated by an Indonesian Fashion Brand by delivering 10,000 sets of protective gears to hospitals in Greater Jakarta.

### 10 ENVIRONMENTAL DATA

Environmental Data <sup>(12)</sup>	Unit	2020	2019(13)	2018	2017
Total direct energy consumption intensity (Note 1)					
By revenue	kWh /revenue (HKD '000)	17.04	24.19	21.10	18.22
Total indirect energy consumption intensity (Note 2)					
By revenue	kWh/ revenue (HKD '000)	2.31	3.01	3.10	4.13
Water consumption intensity (Note 3)					
By revenue	m³/ revenue (HKD '000)	0.01	0.01	0.01	0.02
Total packaging material intensity (Note 4)					
By revenue	tonne(s)/ revenue (HKD billion)	99	189	161	260
Nitrogen oxides ("NO <sub>x</sub> ") emissions	tonne(s)	904	2,300	1,500	450
Sulphur oxides ("SO <sub>x</sub> ") emissions	tonne(s)	1.4	1.5	1	1
Respirable suspended particulate ("RSP") emissions	tonne(s)	85	184	123	41
Total greenhouse gas ("GHG") emissions	tonne(s) CO <sub>2</sub> e	348,188	353,000	306,000	284,000
Scope 1 – Direct emissions and removals	tonne(s) CO <sub>2</sub> e	276,120	280,000	241,000	200,000
Scope 2 - Energy indirect emissions	tonne(s) CO <sub>2</sub> e	72,068	73,000	65,000	84,000
Total hazardous waste produced	tonne(s)	24	53	50	58
Total non-hazardous waste produced	tonne(s)	7,985	18,400	21,000	19,000
Total energy consumption	kWh	1,032,701,226	1,118,808,000	922,964,000	688,186,000
Note 1					
Total direct energy consumption	kWh	909,307,633	995,115,000	804,606,000	560,933,000
Gasoline/Petrol	kWh	21,079,526	31,036,000	26,137,000	19,458,000
Diesel	kWh	884,844,019	957,466,000	771,530,000	533,958,000
LPG	kWh	3,384,088	6,613,000	6,939,000	7,517,000
Note 2					
Total indirect energy consumption	kWh	123,393,593	123,693,000	118,358,000	127,253,000
Purchased electricity	kWh	123,356,844	123,508,000	118,176,000	127,097,000
Towngas/Gas works gas consumption	kWh	36,749	185,000	182,000	156,000
Note 3					
Water consumption	m³	432,357	480,000	484,000	507,000
Note 4					
Total packaging material	tonne(s)	5,265	7,800	6,128	8,010

#### Notes:

 <sup>(12)</sup> In terms of the scope of environmental data, it covers key entities in Hong Kong, Mainland China, Taiwan, Thailand and the United States.
 (13) For better accuracy, "Scope 1 – Direct emissions and removals" and "Total greenhouse gas ("GHG") emissions" are recalculated. Looking forward, the Group will conduct a holistic review of its data and emission factors and update the presentation format in preparation for future target setting.

# AWARDS AND CITATIONS

### **CORPORATE ACCOLADES**



**OUTSTANDING GLOBAL 3PL** 

QUAMNET OUTSTANDING ENTERPRISE AWARDS 2020



- JADE AWARD
- BEST INVESTOR RELATIONS TEAM

THE ASSET ESG CORPORATE AWARDS 2020



- BEST IN SECTOR: INDUSTRIALS
- BEST ANNUAL REPORT (MID-CAP)

IR MAGAZINE AWARDS – GREATER CHINA 2020



ESG LEADING ENTERPRISES AWARDS 2020

**BLOOMBERG BUSINESSWEEK** 



CORPORATE GREEN GOVERNANCE AWARD - CORPORATE LEADERSHIP

HONG KONG GREEN AWARDS 2020



NO 1 BRAND IN THAILAND 2019-2020

MARKETEER MAGAZINE

#### **INDUSTRY RECOGNITION**



#### **ENTERPRISE AWARD**

CILT AWARD 2020 BY THE CHARTERED INSTITUTE OF LOGISTICS AND TRANSPORT IN HONG KONG



AIR BUSINESS OF THE YEAR

LOGISTICS AWARDS 2020 BY LOGISTICS UK



- BEST 3PL PROVIDER
- BEST LOGISTICS SERVICE PROVIDER AIR FREIGHT

2020 ASIAN FREIGHT, LOGISTICS & SUPPLY CHAIN AWARDS



- ASIA-PACIFIC LOGISTICS SERVICE PROVIDER OF THE YEAR
- ASIA-PACIFIC ROAD TRANSPORTATION SERVICE PROVIDER OF THE YEAR

2020 FROST & SULLIVAN ASIA PACIFIC BEST PRACTICES AWARDS



### 2019 TOP 100 CHINA COLD CHAIN LOGISTICS ENTERPRISES

COLD CHAIN LOGISTICS COMMITTEE OF CHINA FEDERATION OF LOGISTICS & PURCHASING



2019-2020 TOP 100 CHINA ROAD TRANSPORT SERVICE ENTERPRISES IN CHEMICAL LOGISTICS INDUSTRY

CHINA FEDERATION OF LOGISTICS & PURCHASING

### COMMENDATIONS FROM CUSTOMERS AND PARTNERS



APPRECIATION OF LOGISTICS SERVICES

MCM



BEST SUPPLY CHAIN PARTNER 2020

**MIELE** 



EXCELLENCE IN WAREHOUSE MANAGEMENT OF THE YEAR 2019

**MURATA** 



LOGISTICS PARTNER EXCELLENCE AWARD (ASIA)

GODIVA



REGIONAL LOGISTICS SERVICES PROVIDER 2020

PHILIP MORRIS



EXCELLENCE IN CUSTOMER SERVICE 2020

SIEMENS HEALTHINEERS

# KLN Group has a total of 82 wins, from corporate accolades, industry recognition to commendations from customers and partners

LOCATION	AWARD	ORGANISER
CORPORATE A	CCOLADES	
Hong Kong	Quamnet Outstanding Enterprise Awards 2020: Outstanding Global 3PL	Quamnet
	<ul><li>The Asset ESG Corporate Awards 2020</li><li>Jade Award</li><li>Best Investor Relations Team</li></ul>	The Asset Magazine
	2020 All-Asia Executive Team annual ranking (Transportation Sector)  • Most Honored Company  • Best CEO – William Ma  • Best CFO – Ellis Cheng  • Best IR Professionals – Iris Tsang  • Best IR Team  • Best IR Program  • Best ESG SRI Metrics	Institutional Investor
	IR Magazine Awards – Greater China 2020  Best in Sector: Industrials  Best Annual Report (Mid-cap)	IR Magazine
	ESG Leading Enterprises Awards 2020	Bloomberg Businessweek
	Hang Seng Corporate Sustainability Index Series: Member 2020/2021	Hang Seng Indexes Company Limited
	Hong Kong Green Awards 2020: Corporate Green Governance Award – Corporate Leadership	Green Council
	Caring Company 2020/2021	The Hong Kong Council of Social Service
	ERB Manpower Developer Award Scheme – Super MD 2020-25	The Employees Retraining Board
	Classified Post HR Appreciation Awards 2020  HR Best Practice – Training & Development  COVID-19 Special Award – Corporate	South China Morning Post
Thailand	No 1 Brand in Thailand 2019-2020	Marketeer Magazine
	Thailand Kaizen Award 2020	Technology Promotion Association (Thailand-Japan)
US	2020 International ARC Awards Bronze Winner: Infographics – Logistics Services/Enterprises	MerComm, Inc.
Taiwan	2020 Environmental Excellence Enterprise – Eco-Friendly Truck Fleet	HsinChu County Government
	Outstanding Anti-Drugs Company 2019 – Team Winner	New Taipei City Government
	Good Employer Award	Veterans Affairs Council, R.O.C.

LOCATION	AWARD	ORGANISER
Hong Kong	CILT Award 2020: Enterprise Award	The Chartered Institute of Logistics and Transport in Hong Kong
Singapore	<ul> <li>2020 Frost &amp; Sullivan Asia Pacific Best Practices Awards</li> <li>Asia-Pacific Logistics Service Provider of the Year</li> <li>Asia-Pacific Road Transportation Service Provider of the Year</li> </ul>	Frost & Sullivan
	<ul> <li>2020 Asian Freight, Logistics &amp; Supply Chain Awards</li> <li>Best 3PL Provider</li> <li>Best Logistics Service Provider - Air Freight</li> </ul>	Asia Cargo News Magazine
US	<ul> <li>Armstrong &amp; Associates' Ranking (published in 2020)</li> <li>Top 50 Global 3PLs - Ranked No 20 (ranked by 2019 logistics gross revenue/turnover)</li> <li>Top 25 Global Freight Forwarders - Ranked No 10 (ranked by 2019 logistics gross revenue/turnover &amp; freight forwarding volumes)</li> </ul>	Armstrong & Associates, Inc.
	<ul> <li>Transport Topics' Top 50 Logistics Ranking (published in 2020)</li> <li>Top 50 Ocean Freight Forwarders - Ranked No 6         (ranked by 2019 freight forwarding volumes)</li> <li>Top 50 Air Freight Forwarders - Ranked No 15         (ranked by 2019 freight forwarding volumes)</li> </ul>	Transport Topics & Armstrong & Associates, Inc.
United Kingdom	Logistics Awards 2020: Air Business of the Year	Logistics UK
Mainland China	<ul> <li>2019 Top 100 China IFF &amp; Logistics Enterprises</li> <li>Ranked No 15 in Airfreight Gross Revenue</li> <li>Ranked No 24 in Ocean Freight Gross Revenue</li> <li>Ranked No 11 in Logistics Gross Revenue</li> <li>Ranked No 9 in Warehousing Gross Revenue</li> </ul>	China International Freight Forwarders Association
	2019 Top 100 China Cold Chain Logistics Enterprises	Cold Chain Logistics Committee of China Federation of Logistics & Purchasing
	2019-2020 Cold Chain Logistics Committee Gold Chain Award: Excellent Regional Distribution Service Provider	Cold Chain Logistics Committee of China Federation of Logistics & Purchasing
	2020 Top 50 Integrated Cold Chain Logistics Enterprises	Committee of Annual China Cold Chain Logistics Conference
	2019 Shanghai Customs District – Outstanding Customs Broker	Shanghai Customs Brokers Association
	2020 Advanced Enterprise for the Safety Management of Dangerous Chemicals Logistics	Dangerous Chemicals Specialised Committee of China Communications and Transportation Association
	2019-2020 Top 100 China Road Transport Service Enterprises in Chemical Logistics Industry	China Federation of Logistics & Purchasing
	2020 Chemicals Logistics Industry Gold Award: Safety Management	Dangerous Chemicals Logistics Branch of China Communications and Transportation Association

ORGANISER LOCATION AWARD **INDUSTRY RECOGNITION** Specifications for Customs Brokerage Service: Mainland China China Customs Brokers Association National Standard Implementation Demonstration Unit Certificate • Kerry EAS Logistics - Beijing Branch • Kerry EAS Logistics - Shanghai Branch • Kerry EAS Logistics - Guangzhou Branch • Kerry EAS Logistics - Hainan Branch • Kerry EAS Logistics - Xiamen Branch • Kerry EAS Logistics - Qingdao Branch • Kerry EAS Logistics - Shaanxi Branch • Kerry EAS Logistics - Wuxi Branch • Kerry EAS Logistics – Shanxi Branch • Tianjin Kerry EAS Customs Brokerage Limited Shenzhen Top 40 Trade in Services Enterprises Shenzhen Association of Trade in Services COMMENDATIONS FROM CUSTOMERS AND PARTNERS MCM Hong Kong Appreciation of Logistics Services GAP Strategic Partner in Greater China Best Supply Chain Partner 2020 Miele Excellence in Warehouse Management of the Year 2019 muRata Logistics Partner Excellence Award (Asia) **GODIVA** Regional Logistics Services Provider 2020 **PHILIP MORRIS** Excellence in Customer Service 2020 SIEMENS Healthineers High Performance Award 2020 B. Braun 2020 H1 Public Hospital Pioneer Prize Caresono Technology Distributor of the Year 2019 Caresono Technology Best Logistics Service Provider Indoguna Lordly Dedicated Logistics Service Provider 2020 Cru World Wine Best Logistics Business Partner 2020 China Paint Excellent Logistics Partner 2019 **HKTVmall** Best Cool Express Partner **EGL Market** Best Cool Express Service Provider 2020 WHAT's IN Cool Chain Express Professional 2020 RankingDak Excellent Cool Express Partner 2020 **Boatat Foods** Mainland China 2020 Excellent Performance Partner SIEMENS The Best Service Vendor 2019 **SKECHERS** 2020 Outstanding Contribution Award Yili Suzhou Dairy 2019 Excellent Service Award Inspur Logistics Partner of the Year Michelman Asia Pacific Singapore Top Agents Award 2019/2020 Singapore Airlines Cargo Top Sales Agent 2019 EVA Air

# CORPORATE GOVERNANCE REPORT

The Board of the Company is pleased to present this Corporate Governance Report in the Group's annual report for the year ended 31 December 2020.

### CORPORATE GOVERNANCE PRACTICES OF THE COMPANY

The Group is committed to achieving high standards of corporate governance to safeguard the interests of Shareholders and to enhance corporate value and accountability.

The Company has applied the principles and code provisions as set out in the CG Code and its corporate governance practices are based on such principles and code provisions as set out in the CG Code. The Directors consider that for the year ended 31 December 2020, the Company has complied with the code provisions as set out in the CG Code.

The Company recognises the importance of transparency in governance and accountability to Shareholders. The Board believes that Shareholders can maximise their benefits from good corporate governance. Therefore, the Company regularly reviews its corporate governance practices to ensure alignment with generally acceptable practices and standards.

#### A THE BOARD

#### 1 RESPONSIBILITIES OF THE BOARD

The Board is responsible for the leadership and control of the Company and is responsible for promoting the success of the Company by directing and supervising its affairs. The Board has established Board committees and has delegated to these Board committees various responsibilities as set out in their respective terms of reference. All relevant terms of reference (except for the Finance Committee and the Risk Management Committee) are published on the websites of the Stock Exchange and the Company.

All Directors have carried out their duties in good faith and in compliance with the standards of applicable laws and regulations, and have acted in the best interests of the Company and its Shareholders at all times. The biographical details of the Directors are set out in the section headed "Directors and Senior Management" of this annual report.

The Company has arranged appropriate directors and officers liability insurance in respect of legal action against the Directors. For more details, please refer to the section headed "Directors' Permitted Indemnity Provision" in the Report of Directors on page 111 of this annual report.

### 2 DELEGATION OF MANAGEMENT FUNCTION

The Board is responsible for making all major decisions of the Company including: the approval and monitoring of all major policies of the Group, overall strategies and budgets, internal control and risk management systems, notifiable and connected transactions, nomination of directors, Company Secretary and other significant financial and operational matters.

All Directors have full and timely access to all relevant information as well as the advice and services of the Company Secretary, with a view to ensuring that Board procedures and all applicable rules and regulations are followed. Each Director is entitled to seek independent professional advice in appropriate circumstances at the Company's expense.

The day-to-day management, administration and operation of the Company are delegated to the senior management. The delegated functions are periodically reviewed by the Board. Approval has to be obtained from the Board prior to any significant transactions entered into by the abovementioned officers.

#### 3 BOARD COMPOSITION

The Board comprises the following Directors:

Executive Directors

Mr KUOK Khoon Hua (Chairman)

Mr MA Wing Kai William (Group Managing Director)

Mr CHEUNG Ping Chuen Vicky

(appointment effective from 1 April 2020)

Mr NG Kin Hang

Non-executive Director
Ms TONG Shao Ming

Independent Non-executive Directors
Ms KHOO Shulamite N K
Ms WONG Yu Pok Marina
Mr YEO Philip Liat Kok
Mr ZHANG Yi Kevin

The list of directors (by category) is also disclosed in all corporate communications issued by the Company from time to time pursuant to the Listing Rules. The Independent Non-executive Directors are expressly identified in all corporate communications pursuant to the Listing Rules.

Save as disclosed in this annual report, to the best knowledge of the Company, there are no financial, business, family, or other material relationships among members of the Board.



### 4 APPOINTMENT, RE-ELECTION AND REMOVAL OF DIRECTORS

The procedures and process of appointment, reelection and removal of directors are laid down in the Bye-laws. The Nomination Committee is responsible for reviewing the Board composition, developing and formulating the relevant procedures for nomination and appointment of directors, monitoring the appointment and succession planning of directors and assessing the independence of Independent Non-executive Directors.

Each of the Directors (including the Non-executive Director and Independent Non-executive Directors) has signed an appointment letter with the Company for an initial term commencing from his/her respective date of appointment until the next general meeting of the Company, at which he/she will be eligible for re-election. Upon being re-elected, the appointment of the director shall continue for a period of three years and until the conclusion of the third annual general meeting of the Company or such earlier date pursuant to the Bye-laws. The appointments are subject to the provisions of retirement and rotation of directors in accordance with the Bye-laws.

In accordance with the Bye-laws, all Directors are subject to retirement by rotation no later than the third annual general meeting after he/she was last elected or re-elected.

#### 5 INDUCTION AND CONTINUING DEVELOPMENT FOR DIRECTORS

Each newly appointed director receives formal, comprehensive and tailored induction on the first occasion of his/her appointment, so as to ensure that he/she has appropriate understanding of the business and operations of the Company and that he/she is fully aware of his/her responsibilities and obligations under the Listing Rules and relevant regulatory requirements.

The Directors are continually provided with information related to the developments in the legal and regulatory regime and the business and market environments to facilitate the execution of their responsibilities. Continuing briefing and professional development for Directors were arranged by the Company and its legal adviser.

According to records provided by the Directors, a summary of training received by the Directors for the year ended 31 December 2020 is as follows:

Name of Director	Training*
Mr KUOK Khoon Hua	$\checkmark$
Mr MA Wing Kai William	$\checkmark$
Mr CHEUNG Ping Chuen Vicky (appointment effective from 1 April 2020)	<b>√</b> #
Mr NG Kin Hang	$\checkmark$
Ms TONG Shao Ming	$\checkmark$
Ms KHOO Shulamite N K	$\checkmark$
Ms WONG Yu Pok Marina	$\checkmark$
Mr YEO Philip Liat Kok	$\checkmark$
Mr ZHANG Yi Kevin	$\checkmark$

<sup>\*</sup> Each of the Directors has attended training sessions arranged by the Company on "Overview of key amendments relating to Stock Exchange's ESG reporting guide".

#### 6 BOARD MEETINGS AND GENERAL MEETINGS

### NUMBER OF MEETINGS AND DIRECTORS' ATTENDANCE

Code Provision A.1.1 prescribes that at least four regular board meetings should be held in each year at approximately quarterly intervals with active participation of majority of directors, either in person or through electronic means of communication.

Director has attended training session arranged by the Company on "Obligations of a Hong Kong Listed Company and its Directors".

The Board met four times during the year ended 31 December 2020 for discussing and approving the overall strategies and policies of the Company, reviewing and approving the audited annual results for the year ended 31 December 2019, discloseable and connected transactions in relation to the Proposed Acquisition, the submission of the listing application for the Proposed Spin-off, unaudited interim results for the six months ended 30 June 2020, change of company website, and discussing the reports and suggestions from all Board committees. The attendance records of each Director at the Board meetings are set out below:

Name of Director	Meetings attended/ eligible to attend
Mr KUOK Khoon Hua	4/4
Mr MA Wing Kai William	4/4
Mr CHEUNG Ping Chuen Vicky (appointment effective from 1 April 2020)	3/3
Mr NG Kin Hang	4/4
Ms TONG Shao Ming	4/4
Ms KHOO Shulamite N K	4/4
Ms WONG Yu Pok Marina	4/4
Mr YEO Philip Liat Kok	4/4
Mr ZHANG Yi Kevin	4/4

Other than the above full Board meetings, the Chairman (Mr KUOK Khoon Hua) also held an annual meeting with the Non-executive Director and Independent Non-executive Directors without the presence of any of the other Executive Directors. The attendance of such Directors at the meeting is as follows:

Name of Director	Meeting attended/ eligible to attend
- Tarrie of Director	
Mr KUOK Khoon Hua	1/1
Ms TONG Shao Ming	1/1
Ms KHOO Shulamite N K	1/1
Ms WONG Yu Pok Marina	1/1
Mr YEO Philip Liat Kok	1/1
Mr ZHANG Yi Kevin	1/1

The Company held one annual general meeting on 29 May 2020 during the year ended 31 December 2020. All proposed Shareholders' resolutions put to the annual general meeting were resolved by poll vote and were duly passed. The vote tally of each such resolution was set out in the Company's announcement released on the day of the annual general meeting. The attendance of the members of the Board in the said general meeting is as follows:

Name of Director	Meeting attended/ eligible to attend
Mr KUOK Khoon Hua	1/1
Mr MA Wing Kai William	1/1
Mr CHEUNG Ping Chuen Vicky (appointment effective from 1 April 2020)	1/1
Mr NG Kin Hang	1/1
Ms TONG Shao Ming	1/1
Ms KHOO Shulamite N K	1/1
Ms WONG Yu Pok Marina	1/1
Mr YEO Philip Liat Kok	1/1
Mr ZHANG Yi Kevin	1/1

PRACTICES AND CONDUCT OF MEETINGS
Annual meeting schedules and draft agenda of each meeting are made available to Directors in advance.

Notices of regular Board meetings are served to all Directors at least 14 days before the meetings. For other Board and committee meetings, reasonable notices are generally given.

Board papers together with all appropriate, complete and reliable information are sent to all Directors at least three days before each Board meeting or committee meeting to keep the Directors apprised of the latest developments and financial position of the Company and to enable them to make informed decisions. The Board and each Director also have separate and independent access to the senior management whenever necessary.

The senior management (including the general manager) attend all regular global executive committee meetings, chaired by the Group Managing Director and where necessary, other Board and committee meetings to advise on business developments, financial and accounting matters, statutory and regulatory compliance, corporate governance and other major aspects of the Company.

The Company Secretary is responsible for taking and keeping minutes of all Board meetings and committee meetings except for the Remuneration Committee and Risk Management Committee meetings. Minutes of the Remuneration Committee meetings are taken by the secretary of the Remuneration Committee appointed by the chairman of the Remuneration Committee. Minutes of the Risk Management Committee meetings are taken by the secretary of the Risk Management Committee appointed in accordance with its terms of reference. Draft minutes are normally circulated to Directors for comment within a reasonable time after each meeting and the final version is open for Directors' inspection.

The Bye-laws contain provisions requiring directors to abstain from voting and not to be counted in the quorum at meetings for approving transactions in which such directors or any of their associates have a material interest.

### 7 INDEPENDENT NON-EXECUTIVE DIRECTORS

During the year, the Board at all times met the requirements of the Listing Rules relating to the appointment of Independent Non-executive Directors representing at least one-third of the Board and at least one Independent Non-executive Director possessing appropriate professional qualifications, or accounting or related financial management expertise.

Prior to their respective appointment, each of the Independent Non-executive Directors has submitted a written statement to the Stock Exchange confirming their independence and has undertaken to inform the Stock Exchange as soon as practicable if there is any subsequent change of circumstances which may affect their independence. The Company has also received a written confirmation from each of the Independent Non-executive Directors in respect of their independence. The Company considers all Independent Non-executive Directors to be independent in accordance with the independence requirements set out in the Listing Rules.

The Independent Non-executive Directors take an active role in Board meetings, contribute to the development of strategies and policies and make sound judgment in various aspects. They will take lead when potential conflicts of interest arise. They are also members of various Board committees and devote sufficient amount of time and attention to the affairs of the Company.

#### **B** CHAIRMAN AND CHIEF EXECUTIVE

Code Provision A.2.1 stipulates that the roles of chairman and chief executive should be separate and should not be performed by the same individual.

The Chairman of the Board is Mr KUOK Khoon Hua, who provides leadership for the Board and is responsible for chairing the meetings, managing the operations of the Board and ensuring that all major and appropriate issues are discussed by the Board in a timely and constructive manner. He is also responsible for setting the strategic vision, direction and goals of the Group and he participated in the Group's strategic and key operational decision-making processes. He is the primary responsible person for ensuring that good corporate governance practices and procedures are established, and that appropriate steps are taken to provide effective communication with Shareholders and that their views are communicated to the Board as a whole.

The Group Managing Director is Mr MA Wing Kai William, who performs the functions of the chief executive and is responsible for overseeing the operations and investment as well as exploring new business opportunities for the Group.

To facilitate discussion of all key and appropriate issues by the Board in a timely manner, the Chairman of the Board co-ordinates with the senior management to provide adequate, complete and reliable information to all Directors for consideration and review.

#### C BOARD COMMITTEES

The Board has established five committees, namely, the Remuneration Committee, Audit and Compliance Committee, Nomination Committee, Finance Committee and Risk Management Committee, for overseeing particular aspects of the Company's affairs. All of these five committees of the Company are established with defined written terms of reference.

The majority of the members of the Remuneration Committee, Audit and Compliance Committee and Nomination Committee are Independent Non-executive Directors. The members of the Finance Committee are Executive Directors and the Non-executive Director, while members of the Risk Management Committee are Executive Directors, members of the senior management and a department head of the Company.

The Board committees are provided with sufficient resources to discharge their duties and, upon reasonable request, are able to seek independent professional advice in appropriate circumstances, at the Company's expense.

#### 1 REMUNERATION COMMITTEE

The Board has established a remuneration committee with written terms of reference in compliance with paragraph B.1 of the CG Code. The Remuneration Committee consists of three Independent Non-executive Directors, being Ms KHOO Shulamite N K, Mr YEO Philip Liat Kok and Mr ZHANG Yi Kevin, and two Executive Directors, being Mr KUOK Khoon Hua and Mr MA Wing Kai William. The chairman of the Remuneration Committee is Ms KHOO Shulamite N K.

The primary duties of the Remuneration Committee include, but are not limited to: (i) making recommendations to the Board on the policy and structure for all remuneration of Directors and senior management and on the establishment of a formal and transparent procedure for developing policies on such remuneration; (ii) reviewing and approving the management's remuneration proposals with reference to the Board's corporate goals and objectives and ensuring that it is consistent with contractual terms and are reasonable and appropriate; and (iii) determining the terms of the remuneration package of the Directors and senior management with reference to their time commitment and responsibilities, and employment condition in the Group, and comparable companies.

The Remuneration Committee held four meetings during the year ended 31 December 2020 to consider the reports and recommendations on the remuneration policy of the Company from external human resources consultant, to review the remuneration policy and structure of the Company, to make recommendations to the Board on determining the annual remuneration packages of the Executive Directors and the senior management and other related matters and to review terms of reference annually.

The attendance records of the Remuneration Committee are set out below:

Name of Director	Board Capacity (during the period of membership)	Meetings attended/ eligible to attend
Ms KHOO Shulamite N K (Chairman)	INED	4/4
Mr KUOK Khoon Hua	Chairman	4/4
Mr MA Wing Kai William	Group Managing Director	4/4
Mr YEO Philip Liat Kok	INED	4/4
Mr ZHANG Yi Kevin	INED	4/4

The Remuneration Committee has the delegated responsibility to determine the remuneration packages of the individual Executive Directors and the senior management.

The remuneration for the Executive Directors and senior management comprises salary and discretionary bonus.

Salaries are reviewed annually. Salary increases of Executive Directors and senior management are made where the Remuneration Committee believes that adjustments are appropriate to reflect performance, contribution, increased responsibilities and/or by reference to market/ sector trends.

In addition to salary, Executive Directors and senior management are eligible to receive a discretionary bonus, the amount of which shall be reviewed and approved by the Remuneration Committee who shall take into consideration factors such as market conditions as well as corporate and individual performances.

In order to attract, retain and motivate executives and key employees serving any member of the Group, Directors and senior management are also eligible to participate in the Post-IPO Share Option Scheme and Share Award Scheme.

For the year ended 31 December 2020, the Non-executive Directors (including Independent Non-executive Directors) and the members of the Board committees (other than Executive Director(s)), were entitled to the following annual fees:

Annual fee	Amount (HK\$)	Basis of pro-rating for the year
As NED/INED	300,000	Period of directorship
	5,000	Attendance rate at Board meetings
As Remuneration Committee member/chairman	50,000/80,000	Period of membership
	5,000	Attendance rate at meetings
As Audit and Compliance Committee member/chairman	120,000/200,000	Period of membership
	5,000	Attendance rate at meetings
As Nomination Committee member	50,000	Period of membership
	5,000	Attendance rate at meetings
As Finance Committee member*	N/A	Period of membership
	N/A	Attendance rate at meetings
As Risk Management Committee member*	N/A	Period of membership
	N/A	Attendance rate at meetings

<sup>\*</sup> All members of the Finance Committee are either Executive Directors or a Non-executive Director, and all members of the Risk Management Committee are Executive Directors, members of the senior management or a department head of the Company, and annual fee or attendance fee in such capacity as a committee member of the Finance Committee and Risk Management Committee is not applicable.

Details of the remuneration paid to each of the Directors for the year ended 31 December 2020 are set out in note 12 to the Financial Statements.

The remuneration paid to each of the senior management members of the Group (as named in the section of "Senior Management") by band for the year ended 31 December 2020 is set out in note 12 to the Financial Statements.

#### 2 AUDIT AND COMPLIANCE COMMITTEE

The Board has established an audit and compliance committee in compliance with Rule 3.21 of the Listing Rules and paragraph C.3 as well as paragraph D.3 of the CG Code.

The written terms of reference of the Audit and Compliance Committee were revised on 11 December 2018 to reflect the amendments to the CG Code which came into effect on 1 January 2019, specifically state that a former partner of the Company's existing auditing firm shall be prohibited from acting as a member of the Audit and Compliance Committee for a period of two years from the date of his ceasing to be a partner of the firm or to have any financial interest in the firm, whichever is the later. The revised terms of reference were set out in the Company's announcement released on 11 December 2018 and were made available on the websites of the Stock Exchange and the Company.

The Audit and Compliance Committee consists of two Independent Non-executive Directors, being Ms WONG Yu Pok Marina and Mr ZHANG Yi Kevin and one Non-executive Director, being Ms TONG Shao Ming. The chairman of the Audit and Compliance Committee is Ms WONG Yu Pok Marina, who holds the appropriate professional qualifications as required under Rules 3.10(2) and 3.21 of the Listing Rules.

The primary duties of the Audit and Compliance Committee include, but are not limited to: (i) reviewing and monitoring the relationship of the external auditor and the Group, particularly the independence and objectivity and effectiveness of the external auditor; (ii) providing an independent view of the effectiveness of the financial reporting process, internal control, compliance and risk management systems of the Group; (iii) overseeing the audit process and performing other duties and responsibilities as assigned by the Board; (iv) developing, reviewing and monitoring the Company's policies and practices on corporate governance, compliance with legal and regulatory requirements and requirements under the Listing Rules; (v) reviewing the financial information of the Company and ensuring compliance with accounting standards and reviewing significant adjustments resulting from audit; and (vi) developing, reviewing and monitoring the code of conduct applicable to the Company's employees and Directors.

As at the date of this annual report, the Audit and Compliance Committee has considered and reviewed the accounting principles and practices adopted by the Group and has discussed matters in relation to internal control and financial reporting with the management. The Audit and Compliance Committee considers that the financial results for the year ended 31 December 2020 are in compliance with the relevant accounting standards, rules and regulations and appropriate disclosures have been duly made.

The Audit and Compliance Committee held four meetings during the year ended 31 December 2020 to review the audited annual results and financial report for the year ended 31 December 2019, the financial reporting and the compliance procedures, the corporate governance policy and practice, the internal audit plan and reports, the unaudited interim results and financial report for the six months ended 30 June 2020, the nonexempt continuing connected transactions for the year ended 31 December 2020, the policies and practices regarding compliance with laws and regulations, the financial, operational and compliance monitoring, the risk management control, the work of the internal and external auditor, as well as the service fees due to the external auditor and terms of reference annually.

The attendance records of the Audit and Compliance Committee are set out below:

Name of Director	Board Capacity (during the period of membership)	Meetings attended/ eligible to attend
Ms WONG Yu Pok Marina (Chairman)	INED	4/4
Ms TONG Shao Ming	NED	4/4
Mr ZHANG Yi Kevin	INED	4/4

The Company's results for the year ended 31 December 2020 have been reviewed by the Audit and Compliance Committee on 17 March 2021.

The Audit and Compliance Committee reported that it had duly performed its duties relating to the corporate governance functions and it was not aware of any terms of corporate governance being violated during the year ended 31 December 2020.

#### 3 NOMINATION COMMITTEE

The Board has established a nomination committee with written terms of reference in compliance with paragraph A.5 of the CG Code. The Nomination Committee consists of one Executive Director, being Mr KUOK Khoon Hua, and three Independent Non-executive Directors, being Ms KHOO Shulamite N K, Ms WONG Yu Pok Marina and Mr YEO Philip Liat Kok. The chairman of the Nomination Committee is Mr KUOK Khoon Hua.

The primary duties of the Nomination Committee include, but are not limited to (i) identifying, selecting and recommending to the Board appropriate candidates to serve as Directors and general manager of the Company, and identify candidates for succession planning; (ii) overseeing the process for evaluating the performance of the Board; (iii) developing, recommending to the Board and monitoring nomination guidelines for the Company; and (iv) assessing the independence of Independent Non-executive Directors.

The Nomination Committee held one meeting during the year ended 31 December 2020 to review the structure, size, composition and diversity (including the skills, knowledge, experience, gender, age, cultural and educational background, ethnicity, professional experience and length of service) of the Board to ensure that the Board has a balance of expertise, skills and experience appropriate for the requirements of the business of the Company, to assess the independence of the Independent Non-executive Directors, to review and implement the Nomination Policy and Board Diversity Policy of the Company and to review terms of reference annually.

The Nomination Committee passed one resolution in writing in lieu of meeting by all committee members during the year ended 31 December 2020 to recommend the appointment of an Executive Director.

The attendance records of the Nomination Committee are set out below:

Name of Director	Board Capacity (during the period of membership)	Meeting attended/ eligible to attend
Mr KUOK Khoon Hua (Chairman)	Chairman	1/1
Ms KHOO Shulamite N K	INED	1/1
Ms WONG Yu Pok Marina	INED	1/1
Mr YEO Philip Liat Kok	INED	1/1

The Nomination Policy adopted by the Company on 21 December 2018 provides that the Nomination Committee shall recommend to the Board for the nomination, re-appointment of new Directors in accordance with the following procedures and process: (a) the Nomination Committee shall review and assess factors in line with the diversity of the Board, including but not limited to professional experience, skills, knowledge and length of service, and shall consider the candidate's availability to devote sufficient time to the Board and independence of each Independent Nonexecutive Director based on the requirements of the Listing Rules (as amended from time to time); (b) the Nomination Committee shall nominate suitable candidates to the Board and make recommendations to Shareholders for election as Non-executive Directors at general meetings or appoint as Non-executive Directors to fill casual vacancies based on the then-current and anticipated future leadership needs of the Company, with a view to achieving a sustainable and balanced development of the Company; and (c) the Nomination Committee shall review and monitor

the implementation of the Nomination Policy of the Company, as appropriate from time to time, and will report annually in the annual reports of the Company. The Board shall have the final decision on all matters relating to the recommendation of candidates to stand for election at any general meeting.

Prior to the listing of the Company on 19 December 2013 and up to the year ended 31 December 2020, the composition and diversity of the Board were considered by taking into account the Board Diversity Policy including the necessary balance of skills and experience appropriate for the requirements of the business development of the Company and for effective leadership. All the Executive Directors possess extensive and diversified experience in management and broad industrial experience such as the logistics industry and other companies. The Non-executive Director and the four Independent Non-executive Directors possess professional knowledge in management, finance, accountancy, human resources and science and technology, respectively with broad and extensive experience in business advisory and management, respectively.

Where vacancies on the Board arise, the Nomination Committee will carry out the selection process in accordance with the Board Diversity Policy of the Company and by making reference to a range of diversity perspectives, including but not limited to the skills, professional experience, knowledge and length of service of the proposed candidates, cultural and educational background, the Company's needs and other relevant statutory requirements and regulations. The ultimate decision will be based on merit and contribution that the selected candidates will bring to the Board.

#### 4 FINANCE COMMITTEE

The Board has established a finance committee in compliance with paragraphs D.2 and D.3 of the CG Code with written terms of reference since March 2014. The Finance Committee consists of two Executive Directors, being Mr MA Wing Kai William and Mr NG Kin Hang and one Non-executive Director, being Ms TONG Shao Ming. The chairman of the Finance Committee is Mr MA Wing Kai William

The primary duties of the Finance Committee include, but are not limited to: (i) review and approve all significant acquisitions, investments, disposal of assets, contracts and variations, and new project commitments, (ii) review and approve all major treasury policies and products on financing, derivatives and financial risk management; and (iii) review and approve the banking facilities and the granting of guarantees and indemnities; whereby the financial impact of each of the incidents/ activities stated above falls under certain threshold as specified in the terms of reference.

The Finance Committee passed resolutions in writing in lieu of meeting by all committee members during the year ended 31 December 2020 to review and approve allotment of shares and lapse of options pursuant to the Pre-IPO Share Option Scheme and/or Post-IPO Share Option Scheme, corporate guarantees, and terms of reference annually.

#### 5 RISK MANAGEMENT COMMITTEE

The Board has established a risk management committee with written terms of reference in compliance with paragraph C.2 of the CG Code since November 2015. The Risk Management Committee consists of two Executive Directors, being Mr MA Wing Kai William and Mr NG Kin Hang, two members of the senior management and a department head of the Company, who are non-members of the Board. The chairman of the Risk Management Committee is Mr MA Wing Kai William.

The primary duties of the Risk Management Committee include, but are not limited to: (i) evaluate the Company's risk management system; (ii) review and advise the Board on the implementation and effectiveness of the Company's risk management system and policies; (iii) discuss the risk management system with the management to ensure that the management has performed its duties in establishing and maintaining an effective risk management system, including adequacy of resources, staff qualifications and experience, training programmes and budget of the Company's risk management function; (iv) consider major findings and investigation on risk management matters as delegated by the Board; and (v) conduct an annual review of the Company's risk management system.

The Risk Management Committee oversees and monitors the risk management system of the Company on an ongoing basis and reviews with our management continuously throughout the year, the scope, adequacy and effectiveness of the Company's corporate accounting and financial controls, risk management systems, and any related significant findings regarding risks or exposures and considers recommendations for improvement of such controls. The review covers all material controls, including financial, operational and compliance controls. Such systems are designed to manage rather than eliminate the risk of failure to achieve business objectives, and can only provide reasonable and not absolute assurance against material misstatement or loss. For details of the review, please refer to the section headed "G. Risk Management and Internal Controls" on page 73 of this annual report.

In conducting its annual review, the Risk Management Committee considers in particular factors including (a) the changes, since the last annual review, in the nature and extent of significant risks, and the Company's ability to respond to changes in its business and the external environment; (b) the scope and quality of management's ongoing monitoring of risks and of the internal control systems, and where applicable, the work of our internal audit function and other assurance providers; (c) the extent and frequency of communication of monitoring results to the Board which enables it to assess control of the Company and the effectiveness of risk management; (d) significant control failings or weaknesses that have been identified during the period; and (e) other factors which affect the effectiveness of the Company's risk management system.

The Risk Management Committee held two meetings during the year ended 31 December 2020 to mitigate the risks of the outbreak of COVID-19 and to review and update risk register, improvement plan and terms of reference annually.

The attendance records of the Risk Management Committee are set out below:

Name of Director	Board Capacity (during the period of membership)	Meetings attended/ eligible to attend
Mr MA Wing Kai William (Chairman)	Group Managing Director	2/2
Mr NG Kin Hang	ED	2/2
Two members of the senior management	N/A	2/2
A department head	N/A	2/2

## D MODEL CODE FOR SECURITIES TRANSACTIONS

The Company has adopted the Model Code. Specific enquiries have been made to all the Directors (including Mr CHEUNG Ping Chuen Vicky, an Executive Director, whose appointment became effective on 1 April 2020) and the Directors have confirmed that they have complied with the Model Code (i) during the year ended 31 December 2020; or (ii) during the period from their respective appointment dates and up to 31 December 2020, as the case may be.

The Company's employees, who are likely to be in possession of inside information of the Company, are also subjected to the Model Code for securities transactions. No incident of non-compliance of the Model Code by the employees was noted by the Company.

## E DIRECTORS' RESPONSIBILITIES FOR FINANCIAL REPORTING

The Directors acknowledge their responsibility for preparing the Financial Statements and for ensuring the Financial Statements are published in a timely manner.

The Board is responsible for presenting a balanced, clear and understandable assessment of annual and interim reports, inside information announcements and other financial disclosures required by the Listing Rules and other regulatory requirements.

The senior management has provided such explanation and information to the Board as necessary to enable the Board to carry out an informed assessment of the financial information and position of the Company put to the Board for approval.

## F EXTERNAL AUDITOR AND AUDITOR'S REMUNERATION

The statement of the external auditor of the Company about its reporting responsibilities for the Financial Statements is set out under the section headed "Independent Auditor's Report" in this annual report.

The external auditor of the Company will be invited to attend the annual general meeting to answer questions about the conduct of the audit, the preparation and content of the auditor's report and auditor's independence.

During the year ended 31 December 2020, the remuneration paid to the external auditor

(including its other member firms) of the Company in respect of audit services and non-audit services (primarily, due diligence work and taxation services) amounted to HK\$19,353,000 and HK\$3,435,000 respectively.

The Auditor, Pricewaterhouse Coopers, Hong Kong, will retire and offer itself for re-appointment at the forthcoming AGM.

### G RISK MANAGEMENT AND INTERNAL CONTROLS

The risk management and internal control systems are designed to manage rather than eliminate the risk of failure to achieve business objectives, and can only provide reasonable and not absolute assurance against material misstatement or loss. The Board considers the risk management and internal control systems of the Group are effective and adequate.

The Board is responsible for maintaining an adequate risk management and internal control system to safeguard Shareholders' investments and Company's assets, and reviewing the effectiveness of such on an annual basis through the Audit and Compliance Committee and Risk Management Committee. The risk profile of the Company is collectively discussed and defined by the senior management of the Company. The risk profile identifies major risks and defines acceptable levels for each risk type. Risks that exceed the approved risk appetite shall be adjusted by transferring, sharing or eliminating them, or by implementing other risk mitigation measures, with the aim of reducing the quantum and frequency of loss.

During the year ended 31 December 2020, the Board has conducted a review on the effectiveness of the risk management and internal control systems of the Group and is of the view that such systems are effective. The review has covered the financial, operational and compliance aspects of the Group.

The Risk Management Committee is of the view that risk management and internal control shall be in line with the Company's operation scale, business scope, competition and risk level, and shall be adjusted in a timely manner according to the changes in circumstances.

A summary of major work conducted by the Company during the reporting period in relation to risk management and internal control is as follows:

- Management is responsible for setting the appropriate tone from the top. The members of the Risk Management Committee met with senior management and regional heads from time to time to identify major risks and uncertainties pertaining to the Group's business through the process of risk identification and assessment. Once major risks were identified, the Risk Management Committee endeavoured to evaluate and compare the level of risks identified against predetermined acceptable levels of risk;
- The Company also adopts a bottom-up approach which involves the identification of risks in major operating activities by regional heads. For risk management and monitoring, regional heads communicated with the heads of business units, departments and divisions from time to time to monitor risks identified and come up with measures and response plans to

manage and mitigate risks identified in day-today business operations. The Risk Management Committee also followed-up periodically the implementation of such measures and response plans;

- The management evaluated the design and operating effectiveness of the internal control regarding financial reporting for 2020 and did not discover any material weaknesses as a result of the evaluation:
- The management reviewed the systems, policies and procedures on disclosure of inside information including annual review of the policy on inside information disclosure. Further, with a view to identifying, handling and disseminating inside information in compliance with the SFO, procedures including preclearance on dealing in Company's securities by Directors and designated members of the management, notification of regular blackout period and securities dealing restrictions to relevant Directors and employees, identification of project by code name and dissemination of information to stated purpose and on a need-to-know basis have been implemented by the Company to guard against possible mishandling of inside information within the Group;
- A whistleblowing policy and system had been reviewed for employees and those who deal with the Company to raise concerns, in confidence, about possible improprieties in any matter relating to the Company and the Audit and Compliance Committee has reviewed such policy and system and ensured that proper arrangement are in place for fair and independent investigation of the matters;

- The Company maintained a mechanism for rectifying internal control defects under which the relevant department heads have clear responsibilities of rectifying internal control defects in their respective departments ranging from legal, regulatory to operation; and
- During the reporting period, the Company's internal audit department provided independent assurance as to the adequacy and effectiveness of the Company's risk management and internal control systems. The financial condition, operational control and compliance control of the Company were examined by the internal audit department according to the audit plan approved by the Audit and Compliance Committee and the Board. Different audit areas were assigned according to risk priority. The internal audit department assisted the Board to monitor the effectiveness of the risk management and internal control systems. After completion of an internal audit, analysis, appraisals, recommendations related to the activities inspected were formulated. The internal audit department reported to the Audit and Compliance Committee and the Board about internal audit findings, internal audit recommendation and the management responses. In addition, the internal audit function maintained a regular dialogue with the Company's external auditors so that both are aware of the significant factors which may affect their respective scope of work.

## H COMMUNICATIONS WITH SHAREHOLDERS AND INVESTORS

The Company considers that effective communication with Shareholders is essential for enhancing investor relations and investor understanding of the Group's business performance and strategies. The Company also recognises the importance of transparency and timely disclosure of corporate information, which will enable Shareholders and investors to make the best investment decisions.

The general meetings of the Company are expected to provide a forum for communication between the Board and the Shareholders. The Chairman of the Board as well as chairmen of the Remuneration Committee, Audit and Compliance Committee, Nomination Committee, Finance Committee and Risk Management Committee and, in their absence, other members of the respective committees are available to answer questions at Shareholders' meetings.

To promote effective communication, the Company maintains a website at www.kln.com, where information and updates on the Company's business developments and operations, financial information, corporate governance practices and other information are available for public access.

The Company has established the Shareholders Communication Policy since the listing of the Company on 19 December 2013 and continually reviews it on a regular basis to ensure its effectiveness.

75

#### I SHAREHOLDERS' RIGHTS

To safeguard Shareholders' interests and rights, separate resolutions are proposed at Shareholders' meetings on each substantial issue, including the election of individual directors.

Shareholders should direct their enquiries about their shareholdings to the Company's Hong Kong branch share registrar and transfer office, namely, Tricor Investor Services Limited at Level 54, Hopewell Centre, 183 Queen's Road East, Hong Kong. Shareholders who wish to put enquiries to the Board can send their enquiries to the Company Secretary who will ensure these enquiries are properly directed to the Board. Shareholders may at any time make a request for the Company's information to the extent such information is publicly available. Corporate communications of the Company will be provided to Shareholders in plain language and in both English and Chinese versions to facilitate Shareholders' understanding. Shareholders have the right to choose the language (either English or Chinese) or means of receipt of the corporate communications (in hard copy or through electronic means).

Shareholders holding not less than one-tenth of the paid-up capital of the Company may deposit a requisition to convene a special general meeting and state the purpose therefor at the Company's registered office in Bermuda at Victoria Place, 5th Floor, 31 Victoria Street, Hamilton HM 10, Bermuda. Shareholders who wish to put forward proposals for the Company's consideration at the general meetings can send their proposals to the Company Secretary.

All resolutions put forward at a general meeting will be taken by poll pursuant to the Listing Rules. Shareholders who are unable to attend the general meeting can appoint proxies to attend and vote at the general meeting. The Chairman of the general meeting will provide explanation of the detailed procedures for conducting a poll and then answer questions (if any) from the Shareholders regarding voting by way of poll. In addition, the poll results will be posted on the websites of the Company and of the Stock Exchange after the Shareholders' meeting.

#### J DIVIDEND POLICY

Pursuant to the dividend policy duly approved by the Board on 11 December 2018, subject to the Bye-laws, the Companies Act 1981 of Bermuda and other applicable laws and regulations, the Company currently targets to distribute to its Shareholders approximately 30% of its core net profit for each financial year end. Any proposed distribution of dividends is subject to the discretion of the Board and the approval of the Shareholders. Special dividend will also be considered when circumstances permit. Recommendations for distribution of dividends will be made after taking into account the results of operations, financial condition, operating requirements, capital requirements, Shareholders' interests and any other conditions that the Board may deem relevant.

#### K COMPANY SECRETARY

Ms LEE Pui Nee, the Company Secretary, is a full-time employee of the Company and has day-to-day knowledge of the Company's affairs. She reports to the Chairman, Group Managing Director and Chief Financial Officer. All Directors have access to the advice and services of the Company Secretary to ensure the Board procedures, and all applicable law, rules and regulations, are followed.

During the year ended 31 December 2020, the Company Secretary has complied with Rule 3.29 of the Listing Rules by taking no less than 15 hours of relevant professional training.

#### L CONSTITUTIONAL DOCUMENTS

There are no changes in the Memorandum of Continuance and Bye-laws of the Company during the year ended 31 December 2020.

# DIRECTORS AND SENIOR MANAGEMENT

#### **EXECUTIVE DIRECTORS**

#### **KUOK KHOON HUA**

Aged 42, has been the Chairman of the Company since May 2019.

Mr Kuok has been an Executive Director of the Company since November 2013. He has been the chairman of KHL since October 2016 and a director of KHL since January 2010, the vice chairman and the chief executive officer of KPL since June 2019, and a director of KGL since August 2012 and Kuok (Singapore) Limited since September 2016. KHL, KPL and KGL are the Controlling Shareholders of the Company.

Mr Kuok is also a non-independent non-executive director of Wilmar International Limited (a company listed on the Singapore Stock Exchange with stock code F34) since July 2016 and an independent director of Sea Limited (a company listed on the New York Stock Exchange with stock code SE) since October 2017.

He was a non-executive director of KPL from June 2015 to May 2019.

Mr Kuok obtained a Bachelor's degree in Economics from Harvard University in 2003.

#### MA WING KAI WILLIAM

Aged 59, is the Group Managing Director of the Company.

Mr Ma joined the group of KHL in September 1990 and served as an executive director of KPL from March 2004 to November 2013.

In June 1999, Mr Ma became director and general manager of Kerry Godown Holdings (BVI) Limited ("Kerry Godown"). He then transformed Kerry Godown into Kerry Warehouse Holdings Limited and successfully spearheaded the formation of the Company in 2000. During the entire restructure and transformation of the Company, he established full-fledged logistics services locally, regionally and globally. Business territories spread from Hong Kong to Mainland China, from Asia Pacific to Europe, the Americas, and Africa. He was designated as Deputy Chairman & Managing Director of the Company in April 2004 and since spinning off of the Company from KPL in December 2013, he has been Group Managing Director to date. Mr Ma had served as a director of Kerry TJ from November 2008 to June 2019.

Mr Ma had also served as Member and/or an Advisory Committee Member in various HKSAR government committees, quasi-government bodies, non-government organisations and education institutions over the years.

In November 2017, Mr Ma was selected as an awardee for Directors of Year Awards 2017 in the Executive Directors category of Listed Companies (SEHK – Hang Seng Indexes Constituents) organised by The Hong Kong Institute of Directors.

Mr Ma obtained his bachelor of science (management sciences) honours degree from the University of Lancaster, the United Kingdom in 1985, and completed an executive supply chain program at Harvard Business School in 2000.

#### **CHEUNG PING CHUEN VICKY**

Aged 61, has been an Executive Director of the Company since April 2020.

Mr Cheung is a director of Apex Maritime Co., Inc. and its affiliates (collectively, "Apex Group"), which are currently subsidiaries of the Company. In 1990, Mr Cheung founded his own freight forwarding company, Apex Group, and has been a director since then. Apex Group has been recognised as one of the top three volume providers for the Transpacific Trade and the Company acquired 51% equity interests in Apex Group in 2016 and subsequently acquired the remaining 49% equity interests in Apex Group in 2020.

Mr Cheung obtained a bachelor's degree in science (business administration and accounting) from San Francisco State University in 1985.

## NON-EXECUTIVE DIRECTOR

#### **NG KIN HANG**

Aged 41, has been an Executive Director of the Company since January 2019.

Mr Ng joined the Group in August 2001. Since June 2019, Mr Ng has been appointed as Chief Executive Officer of Kerry Express Thailand. He is also a director and oversees the operations of various subsidiaries and associated companies of the Company.

Mr Ng started with the first batch of management trainees of the Company in 2001, and during the tenure, he had held different corporate and field-based positions in various business segments across Greater China and Southeast Asia. In 2008, Mr Ng relocated to Thailand and started KART (Kerry Asia Road Transport), the Company's Association of Southeast Asian Nations cross-border transportation unit. In 2013, Mr Ng led the Group's express delivery business in Thailand, whereby Kerry Express Thailand achieved unprecedented growth. Today, Kerry Express Thailand is the market leader and a household brand in Thailand.

Mr Ng obtained a bachelor's degree in economics and finance from The University of Hong Kong in 2001.

#### TONG SHAO MING

Aged 45, has been an Non-executive Director of the Company since June 2019.

Ms Tong has served as the investment director of KHL since 2010. KHL is a Controlling Shareholder of the Company. She has also been a director of Yihai Kerry Arawana Holdings Co., Ltd (a company listed on Shenzhen Stock Exchange on 15 October 2020 with stock code 300999, stock abbreviation: Arawana) since March 2019.

Between 2009 and 2012, Ms Tong served as the investment director of Wilmar International Limited (a company listed on the Singapore Stock Exchange with stock code F34). Between 2005 and 2008, Ms Tong served as an executive director in the equity capital markets department of UBS Group AG. Between 1998 and 2005, Ms Tong worked as a solicitor in the London and Hong Kong offices of a law firm, Slaughter and May.

Ms Tong obtained a bachelor's degree in jurisprudence from Oxford University in 1997.

### INDEPENDENT NON-EXECUTIVE DIRECTORS

#### KHOO SHULAMITE N K

Aged 59, has been an Independent Non-executive Director of the Company since July 2017.

Ms Khoo has been an independent director of CIMB Group Holdings Berhad (a company listed on Bursa Malaysia Securities Berhad with stock code 1023) since May 2020, and an independent non-executive director of Shangri-La Asia Limited (a company listed on the Stock Exchange with stock code 69) since November 2020.

Ms Khoo was Group Chief Human Resource Officer of AIA Group Limited ("AIA Group") (a company listed on the Stock Exchange with stock code 1299) and a member of AIA Group's Executive Committee. She was responsible for spearheading AIA Group's overall human capital strategies and implementation across a diversity of markets, geographies and culture. Prior to joining AIA Group in 2011, Ms Khoo was the Group Executive Vice President and Global Head of Human Resources of AXA Group SA (a company listed on Euronext Paris with stock code CS and OTCQX International Premier with stock code AXAHY), based in Paris, with global responsibility for the group's leadership and people development strategy. She joined AXA Group in 2005 as Regional Head, Human Resources & Internal Communications for AXA Asia, based in Hong Kong. Ms Khoo spent the early part of her career with Prudential plc (a

company listed on the London Stock Exchange with stock code PRU, the New York Stock Exchange with stock code PUK and the Stock Exchange with stock code 2378) and worked in different frontline businesses, client services and operational roles in Singapore and Hong Kong. Between 1984 and 2004, she served in different roles as Regional Head of Human Resource of Asia of Prudential Corporation Asia, as well as Head of Human Resource, Head of Insurance Operations and Head of Underwriting and Claims of Prudential Singapore.

Ms Khoo was a member of the International Advisory Panel of the Singapore Public Service Division from 2011 to 2017. She has been a Chartered Fellow of the Chartered Institute of Personnel and Development since 2013.

Ms Khoo gained her Bachelor of Science degree from University of Toronto, Canada in 1983.

#### WONG YU POK MARINA JP

Aged 72, has been an Independent Non-executive Director of the Company since November 2013.

Ms Wong has served as an independent nonexecutive director of KPL since May 2008. She is also the chairman of the audit and corporate governance committee and the remuneration committee and a member of the nomination committee of KPL.

Ms Wong had worked with PricewaterhouseCoopers ("PwC") for over 30 years, specialising in PRC tax and business advisory services, and has extensive experience in advising both Hong Kong and foreign investors on the structuring of their businesses and investments in China. Ms Wong retired as a partner from PwC in July 2004, and joined Tricor Services Limited as a director from September 2004 to February 2006.

Ms Wong serves as an independent non-executive director of Hong Kong Ferry (Holdings) Company Limited (a company listed on the Stock Exchange with stock code 50) since May 2008, Luk Fook Holdings (International) Limited (a company listed on the Stock Exchange with stock code 590) since August 2013 and SJM Holdings Limited (a company listed on the Stock Exchange with stock code 880) since June 2019.

Ms Wong is a Fellow Member of the Hong Kong Institute of Certified Public Accountants and the Association of Chartered Certified Accountants. Ms Wong obtained a higher diploma in Accountancy from Hong Kong Technical College (now known as Hong Kong Polytechnic University) in 1968 after completing a three-year full-time course in accountancy from 1965 to 1968.

#### YEO PHILIP LIAT KOK

(Also known as Noel Philip YEO), aged 74, has been an Independent Non-executive Director of the Company since November 2013.

Mr Yeo has been an independent non-executive director of City Developments Limited (a company listed on the Singapore Stock Exchange with stock code CO9) since May 2009 and Sunway Berhad (a company listed on Bursa Malaysia Securities Berhad with stock code 5211) since April 2020. He is the chairman of Economic Development Innovations Singapore Pte Ltd, Hexagon Development Advisors Pte Ltd, Accuron Technologies Pte Ltd and Advanced MedTech Holdings Pte Ltd. He is currently an independent director of the supervisory board of Baiterek National Managing Holding in Kazakhstan.

He was chairman of SPRING Singapore, a Singapore Government agency for enterprise development, from April 2007 until March 2018. From 1986 to 2013, Mr Yeo has been a member of the United Nations Committee of Experts on Public Administration and the World Health Organization Expert Working Group on Research & Development Financing, Special Adviser for Economic Development in the Prime Minister's

office of the Singapore Government, Senior Adviser for Science and Technology in the Ministry of Trade and Industry of the Singapore Government, Chairman of the Agency for Science, Technology and Research, in Singapore, Chairman and Co-Chairman for the Economic Development Board.

Mr Yeo obtained a bachelor's degree in applied science in industrial engineering in 1970 and an honorary doctorate degree in engineering from the University of Toronto, Canada in 1997. He obtained a master of science degree in systems engineering from the then University of Singapore (now known as the National University of Singapore ("NUS")) in 1974 and a master of business administration degree from Harvard University in 1976. He received a doctor of medicine degree from Karolinska Institutet, Sweden in 2006, an honorary doctor of science degree from Imperial College London, United Kingdom in 2007, an honorary doctor of letters degree from NUS in 2011, an honorary doctor of law degree from Monash University of Australia in 2011 and an honorary fellowship of King's College London, United Kingdom in 2017.

#### **ZHANG YI KEVIN**

Aged 50, has been an Independent Non-executive Director of the Company since July 2017.

Mr Zhang is the founder and Chief Investment Officer of Hereditas Capital Management (Asia) Limited. Prior to that, Mr Zhang was a co-founder and Managing Partner of Ascendent Capital Partners from 2011 to 2018, a Managing Partner of Trustbridge Partners from 2009 to 2011, and was with Goldman Sachs Asia LLC ("Goldman Sachs") from 1994 to 2009. During his time at Goldman Sachs, Mr Zhang acted in various roles as Managing Director and Head of Asian Fixed Income Sales in the Securities Division, Partner and Head of China Financing Group in the Investment Banking

Division, and Partner and Co-Head of the Asian Special Situations Group in the Securities Division. Mr Zhang also served on Goldman Sachs' Asian Management Committee, Firm Business Practices Committee and China Operating Committee.

Mr Zhang currently co-chairs the Yale School of Management Greater China Board of Advisors. He is also a member of the Yale Center Beijing Advisory Committee, a governor of The Independent Schools Foundation in Hong Kong.

Mr Zhang earned his Master of Business Administration from Yale School of Management in 1994.

#### SENIOR MANAGEMENT

#### BENJAATHONSIRIKUL KLEDCHAI

Aged 65, joined the Group in July 2000 and has been a Managing Director – Greater Mekong Region since 2015 in charge of logistics operations of the Group in Thailand, Cambodia, Myanmar and Laos. In June 2019, he became the Chairman of Kerry Express Thailand.

Mr Benjaathonsirikul is also an independent director and an audit committee member of Shangri-La Hotel Public Company Limited in Thailand (a company listed on The Stock Exchange of Thailand). He has over 25 years of experience in port logistics and transport-related businesses. Mr Benjaathonsirikul manages a fully integrated logistics operation in Thailand ranging from freight forwarding to distribution and transport and port logistics.

He obtained a bachelor of laws degree from the University of Birmingham, United Kingdom in 1978.

#### **CHENG CHI WAI ELLIS**

Aged 56, joined the Group in August 2009 as Chief Financial Officer.

Mr Cheng is a Fellow of the Association of Chartered Certified Accountants, the Hong Kong Institute of Certified Public Accountants, as well as a chartered accountant and a chartered secretary.

Mr Cheng has over 30 years of experience in auditing, financial control and corporate finance and previously worked in an international accounting firm and held key finance positions in companies whose shares are listed on the Main Board of the Stock Exchange.

He is the principal adviser of the Advisory Board to Hong Kong Auxiliary Medical Service Officers' Club, a member of the Audit Committee of the Hong Kong Committee for UNICEF and the Advisory Committee of School of Decision Sciences of The Hang Seng University of Hong Kong.

Mr Cheng has a bachelor of arts degree in accountancy from The Hong Kong Polytechnic University and an executive master's degree in business administration from The Chinese University of Hong Kong.

#### CHEUNG HIU LUNG ALAN

Aged 41, joined the Group in August 2001, and is currently the Deputy Managing Director – KEAS. He is responsible for overseeing the China logistics operation of the Group.

He started as a management trainee of the Company, and managed overall integrated logistics business in Hong Kong and Macau, ranging from business development, warehousing operation, distribution, food and pharmaceutical trading, and domestics express before transferring to China in 2018.

Mr. Cheung obtained a bachelor of engineering in logistics management from the Hong Kong University of Science and Technology in 2001 and a master of corporate finance from the Hong Kong Polytechnic University in 2013.

#### **ERNI EDWARDO**

Aged 59, served as an Executive Director of the Company with executive responsibility over China between November 2013 and December 2018. Since 2019, Mr Erni has devoted himself exclusively to overseeing the Company's operations in China and North Asia and developing the global project logistics platform. In 2015, he took on the additional duties of developing Russia, countries of the Commonwealth of Independent States, Japan, and South Korea, becoming Managing Director – China & North Asia. Mr Erni first became a Director of the Company in 2011. He was also a director of Kerry TJ from June 2010 to June 2016.

As part of his duties, Mr Erni manages a wide portfolio of warehousing companies and logistics platforms in China. He joined the Company in January 1994 and has accrued over 20 years of experience in China's fast growing logistics industry. To entrench his involvement in the industry, Mr Erni serves as vice-chairman of several industry associations, including: the China Federation of Logistics & Purchasing, the Integrated Transport

Federation of China Communications and Transportation Association, China Association of Warehouses and Storage, and Beijing Logistics and Supply Chain Management Association. As the Managing Director of a well-known enterprise in China, Mr Erni has taken on the role of vice-chairman of Beijing Headquarters Enterprise Association since June 2018.

To continually advance his professional development, Mr Erni completed several advanced management and professional study programmes focusing on strategy and leadership, including: a joint Tsinghua and University of North Carolina E-commerce & Informatization on the Logistic Industry Programme in 2015; a Harvard Business School programme in association with the School of Management at Fudan University in 2013; and management courses held by Tianjin University in 2011, Peking University in 2009, and Tsinghua University in 2008. Mr Erni obtained a Master of Business degree in Logistics Management from the Royal Melbourne Institute of Technology, Australia in 2005.

#### LAU KIN PUI SAMUEL

Aged 54, joined the Group in April 2000. Mr Lau is currently the Deputy Managing Director – Integrated Logistics with the responsibility of overseeing the integrated logistics business of the Group.

He has over 20 years of experience in the logistics industry. Mr Lau is a member of the Hong Kong Logistics Development Council under the Transport and Housing Bureau of the Hong Kong Government and the Advisory Board of the Hong Kong Export Credit Insurance Corporation. He has been a member of the Aviation Development and Threerunway System Advisory Committee of the Hong Kong Government since August 2017.

Mr Lau obtained a bachelor of arts degree in business studies from City Polytechnic of Hong Kong (now known as City University of Hong Kong) in 1991.

#### **PARKES JOHN LESLIE**

Aged 65, joined the Group in September 2019 as Managing Director – Integrated Logistics to take up the leadership and oversee the overall management of the global integrated logistics business of the Group.

Prior to joining the Group, Mr Parkes has over 35 years of experience in the transportation and logistics industry. With a specific focus on the Asia Pacific region, he has held operational leadership positions in major logistics businesses, specialising in multi-country business development and management, merger and acquisition and global account management.

Mr Parkes is a Fellow of The Chartered Institute of Logistics and Transport (UK) and an Associate of The Institute of Road Transport Engineers (now as a professional sector of Society of Operations Engineers). He obtained an advanced certificate in road transportation from Rand Afrikaans University (now known as University of Johannesburg), South Africa in 1985 and completed a leadership program held by Massachusetts Institute of Technology Sloan School of Management in collaboration with The University of Hong Kong in 2010.

#### **RENARD-BIRON MATHIEU VINCENT**

Aged 54, joined the Group in April 2018 as Managing Director – Global Freight Forwarding to take up the leadership and oversee the overall management of the global freight forwarding business of the Group.

Prior to joining the Group, Mr Biron had 27 years based and managing businesses in various markets of Asia Pacific. He also had experience and leadership across the full range of supply chain services, entrusted with several business transformation challenges in both logistics and manufacturing sectors.

Mr Biron was awarded his master's degree in economics and finance from Paris Institute of Political Studies in 1990.

#### **SHEN CHUNG-KUI**

(Also known as Richard SHEN), aged 78, has been the Chairman of Kerry TJ since November 2008.

He has over 50 years of experience in the logistics industry, ranging from sales and marketing, trucking, container terminal, port operation, warehousing businesses and documentation. He is responsible for overseeing the Taiwan logistics operations of the Group.

From 2014 to 2019, Mr Shen had been the chairman of the Hong Kong Business Association in Taiwan. He is also an executive committee member of the Federation of Hong Kong Business Associations Worldwide.

Mr Shen graduated from the Shipping and Transportation Management Faculty of the National Taiwan Ocean University in 1972 and was awarded as one of the outstanding alumni in 2018. He also completed various training courses, including Dale Carnegie Course Training in San Francisco, United States in 1983, General Management Program at Ashridge College in London, United Kingdom in 1993, Shipping Management research study at China Maritime Institute, Taiwan in 1988, and Strategic Management of Logistics Courses at Tianjin University and Tsinghua University, China in 2011.

#### TAN KAI WHATT ROBERT

Aged 64, joined the Group in January 2004 as a director of a subsidiary of the Company. He set up the South East Asian regional network of the global KLN in 2004 and expanded it to cover all of South and South East Asia.

Mr Tan is currently the Managing Director – South & South East Asia and is responsible for the further development and expansion of the Group's network in this area, including Singapore, Malaysia, Indonesia, Thailand, Vietnam, India, Bangladesh, Pakistan, the Philippines, Sri Lanka and the Middle East. He has 26 years of experience in the logistics industry.

Mr Tan obtained his master's degree from the Asian Institute of Management in the Philippines in 2003.

#### YIP KAM SANG ALAN

Aged 61, joined the Group in September 2012 and is currently a Managing Director – Operations & Technology of the Company overseeing the global technology development.

He also oversees the logistics operations, business expansion, sales and marketing, and development of the Group's network in Americas and Oceania, including Canada, United States, Mexico, Brazil, LATAM region, Australia and New Zealand. Mr Yip has developed and implemented a comprehensive management and operation analysis system, which has improved the operations efficiency, service capability, and overall business performance of

the Group. He manages a fully integrated logistics operation in these regions ranging from freight forwarding, warehousing, domestic trucking, perishable and cold chain, to distribution.

Prior to joining the Group, Mr Yip worked in the United States for over 25 years in various high technology, financial and Government sectors.

Mr Yip graduated from the University of Wisconsin with a bachelor degree in mathematics and computer science and also from the University of Illinois with a master of science degree in electrical engineering and computer sciences.

# REPORT OF DIRECTORS

The Directors are pleased to present this annual report together with the Financial Statements.

#### **PRINCIPAL ACTIVITIES**

The Group operates as a leading logistics service provider in Asia principally engaged in IL and IFF businesses. The principal activities of the Company are as follows:

- (i) IL services, including storage and value-added services, trucking and distribution, returns management and various ancillary services, primarily in Asia;
- (ii) leasing of warehousing space in Hong Kong; and
- (iii) IFF services intra-Asia and between Asia and Europe to transport cargo using air freight, ocean freight and cross-border road freight forwarding services.

Details of the principal activities of the principal subsidiaries are set out in note 40 to the Financial Statements. There were no significant changes in the nature of the Group's principal activities during the year ended 31 December 2020.

#### **RESULTS**

The results of the Group for the year ended 31 December 2020 are set out in the section headed "Statement of Accounts" of this annual report.

#### **BUSINESS REVIEW**

### OVERVIEW AND PERFORMANCE OF THE YEAR

The COVID-19 pandemic has brought unprecedented challenges to everything from global public health to people's livelihoods. The stop-and-go momentum of the global economy has caused severe disruption to the global supply chain. Demand and supply chains were left seriously affected, and some sectors collapsed while others thrived.

Economic growth gradually picked up globally in mid-2020 as lockdown measures eased. Mainland China, in particular, exceeded the world's expectation, and bounced back to pre-pandemic levels partly driven by the rapid growth of its e-commerce market.

With human mobility severely curtailed, the role of logistics has become ever more paramount. Raw materials, work in progress (WIP) and finished goods still need to be transported and delivered. In 2020, KLN Group achieved record growth in both revenue and core net profit, clearly demonstrating the Group's resilience and capability to evolve through the pandemic.

The Company is of the view that core net profit is a key financial indicator of our operating performance and provides useful information regarding our ability to generate profit and cash from our principal business operations and related investments. We monitor core net profit, which is not a standard measure under HKFRS, to provide additional information about our operating performance. Core net profit represents our profit attributable to the Shareholders before the after-tax effect of change in fair value of investment properties. We have chosen to subtract the after-tax effect of change in fair value of investment properties in our calculation of core net profit because our management does not take into account changes in fair value of investment properties when evaluating our operating performance, making planning decisions or allocating resources. The Company does not engage in selling investment properties during our normal course of business and, accordingly, management considers that changes in fair value of investment properties are unlikely to be realisable and therefore are less meaningful to our business operations.

Discussion on the Company's performance of the year is set out in the section headed "Management Discussion and Analysis – Results Overview" of this annual report.

## ENVIRONMENTAL POLICIES AND PERFORMANCE

The Company strives to develop and operate an EMS that sets high standards on pollution prevention, preservation of natural resources and adherence to environmental laws and regulations. We require all our employees and contractors to adhere to this policy. We believe our high environmental standards can put us in better position to compete with other logistics service providers in light of the rising environmental initiatives of multinational corporations.

Our efforts in environmental protection have been well recognised. The Company has obtained the international certification of ISO 14001, an internationally agreed standard that sets out the requirements for the EMS.

We care about our environment and work to make our operations greener through managing emissions, optimising the use of resources and protecting the natural environment and ecosystems that we rely on.

The Board has overall responsibility for our ESG strategy and reporting. In line with the CG Code, the Board is responsible for evaluating and determining our ESG related risks, and ensuring that appropriate and effective ESG risk management and internal control systems are in place. A confirmation regarding the effectiveness of these systems has been provided to the Board during the year ended 31 December 2020.

Further details are set out in the sections headed "Sustainability Report – Our Environment" and "Corporate Governance Report – Risk Management and Internal Controls" of this annual report.

Discussion on our compliance with relevant environmental laws and regulations is set out in the section headed "Compliance with relevant Laws and Regulations" in this Report of Directors.

## COMPLIANCE WITH RELEVANT LAWS AND REGULATIONS

#### REGULATORY COMPLIANCE

The Group has complied with the requirements under the Companies Ordinance, the Listing Rules, the SFO and the CG Code for, among other things, the disclosure of information and corporate governance. The Group has adopted the Model Code.

IL and IFF businesses are not heavily regulated in any of the countries and territories in which we operate. Unlike our suppliers (such as airlines and shipping lines) or customers (such as manufacturers and retailers in various industries), we do not own or operate any aircraft or vessels, nor are we principally engaged in the manufacture or sale of any industrial or consumer products. We are therefore not subject to any material legal or regulatory requirements which apply to the air transportation or shipping industries or any of our customers' industries.

During the year, there were no findings notified to us by any regulatory authority in the jurisdictions in which we operate of any material non-compliance with any law or regulation to which the businesses are subject.

#### LICENSING REQUIREMENTS

The Group is required to comply with the regulatory requirements to obtain and maintain certain licences and permits in the jurisdictions in which we operate. Many of these licences and permits are subject to regular review, replacement or renewal.

Each of our local management teams performs its own function to ensure that we maintain the necessary licences and permits to operate our businesses in each jurisdiction. The Group has been able to renew our major licences and permits without significant difficulties during the year.

#### **ENVIRONMENTAL PROTECTION**

We have not been subject to any fines or legal action involving any material non-compliance with any relevant environmental regulations, nor are we aware of any threatened or pending action by any relevant environmental regulatory authority.

## KEY RELATIONSHIPS WITH STAKEHOLDERS

#### **EMPLOYEES**

People are the backbone of our operations and the key to our success as the leader in providing exceptional services. We are committed to creating opportunities for our employees to develop their full potential by considering all aspects of their lives. We firmly believe in the power and possibility of the next generation and strives to nurture these talents through our comprehensive MT Programme.

YEA, established in 2001, has been supporting our strategic growth by grooming high-calibre talent. YEA is comprised of four high flyers programmes, which are tailored for candidates at various stages of their career development.

We are committed to creating real value for employees through rewarding careers, workplace quality and work-life balance. To echo our core values VOICE, we provide regular on-the-job trainings, reward schemes and job secondment/ relocation opportunities for all employees to propel work excellence within the global scope. We believe these measures could further enhance employee involvement and engagement as part of a team.

#### **CUSTOMERS**

We currently serve more than 40 of the Top 100 Brands (ranked by Interbrand, a well-recognised global brand consultancy) across a wide spectrum of industries. By leveraging our experience in serving the supply chains in various industries, we have developed significant industry expertise and applied innovative processes across industries to better serve our customers. We have been successful in offering industry-specific solutions, including the fashion and lifestyle, electronics and technology, F&B, fast-moving consumer goods, industrial and material sciences, automotive, and pharmaceutical and healthcare industries.

Our one-stop services range from vendor-managed inventory, cold chain management, nationwide warehousing and distribution to return management. Committed to high quality services, our business, around the world have achieved various certifications such as ISO 9001 quality management system standard, the facility security requirements of the Transported Asset Protection Association and ISO 22000 food safety management and HACCP certifications for our F&B business unit.

Within most of these industries, we manage outsourced supply chains that are sophisticated, regional in scale and critical to our customers' core business. This creates opportunities for us to become an integral part of our customers' operations. In addition, we have established long-standing relationships with many of our key customers, which are due in part to our ability to continually meet or exceed their requirements for quality and reliability of service. We believe our supply chain solutions have offered our customers compelling value propositions, making us their preferred logistics service provider.

#### **SUPPLIERS**

Our main suppliers include airlines and shipping lines from which we procure air or ocean cargo space in connection with our freight forwarding business. We do not enter into any long-term supply contracts or any firm commitment to purchase air or ocean cargo space for freight forwarding purposes.

Our suppliers also include landlords of leased logistics facilities that we manage in connection with our IL business, as well as suppliers of goods in connection with our trading business. We manage a large portfolio of leased logistics facilities located primarily in Asia.

#### INDUSTRY AWARDS AND ACCREDITATIONS

We have received a number of industry awards and accreditations in recognition of our leading position and achievements in the logistics services industry in Asia. Details are set out in the section headed "Awards and Citations" of this annual report.

#### CORPORATE SOCIAL RESPONSIBILITY

Details of corporate social responsibility are set out in the section headed "Sustainability Report" of this annual report.

#### **KEY RISKS AND UNCERTAINTIES**

The Board has continuously monitored the areas that are likely to pose more significant risks to the Company based on the results of the risk assessment interviews previously conducted by external auditor. The Company has implemented various measures to mitigate these risks or uncertainties. Further reviews are set out in the section headed "Corporate Governance Report – Risk Management and Internal Controls".

### UNCERTAINTIES IN THE GLOBAL BUSINESS ENVIRONMENT

Uncertainties over political and economic situations worldwide expose the Group to the risk of non-sustainable growth. The bearish market view triggered downward adjustments in sales and production targets resulting in a decline in cargo volume.

The Group has been mitigating this risk by diversifying its business portfolio, markets and customer pools in order to minimize the adverse impact on its business with quick response to market changes.

#### INTEGRATION OBSTACLES

The Group expands its network and global coverage mainly through mergers and acquisitions. Differences in operation models, culture and availability of resources may hinder the integration of the new member into the Group if not properly monitored.

To mitigate this, a robust due diligence process has been in place to ensure the target companies are the right acquires. Integration checklists in all aspects including human resources, finance, information technology, legal and compliance etc. have been set up. Our internal audit will conduct independent check on the governance and performance of the acquired business.

## SUCCESSION PLANNING AND POTENTIAL LOSS OF TALENTS

The Group currently places heavy reliance on certain key managerial members. There has been succession planning prepared for certain divisions of the Company.

The Group has mitigated this by using the MT Programme developed under YEA since 2001 to nurture staff with high potential to be future management, hiring remuneration consultant to benchmark salary level of management to the Company's competitors, re-organising the management structure with more short-term incentives to management, and implementing succession plan for areas in need, particularly for key management.

## CONCERNS OVER KEY INFORMATION SYSTEMS (BOTH OPERATIONAL AND FINANCIAL)

Due to the nature of the business, the Group cannot afford any information technology disruption. Therefore, efficient maintenance and recovery of information technology systems are very important to the Group. The ability to develop systems within a reasonable timeframe to support business needs is also critical.

To mitigate this, periodic disaster recovery plan and drill tests are performed. The Group will also outsource or relocate part of the development or maintenance of the systems to third parties in a cost-effective manner. System integration and automate data flows are performed to reduce human interference in order to reduce the risks of human error and time of data processing. Stringent cybersecurity measures were in-place to ensure that confidentiality, integrity and availability of data stored in on-premises and cloud. During the year, we had applied machine learning and artificial intelligence to combat cybersecurity attacks, saving a considerable amount of time and costs.

## CREDIT RISK IN RELATION TO COUNTERPARTIES

Adverse performance of the Group's customers due to decline in the demand of their products will increase the Group's counterparties risk with these customers. Long credit period of top customers may lead to unsatisfactory cash flow of the Group.

The Group has mitigated this by tightening accounts receivable and setting up credit monitoring controls, for example, to produce a periodic credit report consisting of top 50 to 100 customers for management review. Tighten protective measures are implemented, for example, by the holding of customers' stocks stored in the Group's facilities before payments are settled, and requesting for deposit before provision of services.

#### OTHER FINANCIAL RISKS

Further discussion on financial risks are set out in the section headed "Management Discussion and Analysis – Financial Review" and note 3 to the Financial Statements of this annual report.

#### OUTLOOK

Discussion on outlook is set out in the section headed "Management Discussion and Analysis – Business Review" of this annual report.

## EVENTS AFTER THE YEAR ENDED 31 DECEMBER 2020

# PRE-CONDITIONAL VOLUNTARY PARTIAL CASH OFFER AND OPTION OFFER TO ACQUIRE SHARES IN THE CAPITAL OF THE COMPANY

As set out in the Joint Announcement, J.P. Morgan Securities (Asia Pacific) Limited (acting on behalf of the Offeror) will make a pre-conditional voluntary partial cash offer (the "Partial Offer") to acquire 931,209,117 Shares (representing approximately 51.8% of the Shares in issue as at the date thereof and approximately 51.5% of the Shares in issue as at the date thereof on a fully-diluted basis (i.e. assuming all the outstanding share options have been exercised in full)) at the offer price of HK\$18.80 in cash per offer share, subject to the satisfaction or waiver (as applicable) of certain pre-conditions and conditions of the Partial Offer set out in the Joint Announcement. The Offeror will extend an appropriate partial offer to holders of share options to cancel such number of share options representing 51.8% of the outstanding share options as at the Final Closing Date (as defined in the Joint Announcement) at the cancellation price of HK\$8.60 in cash per share option, pursuant to Rule 13 of the Hong Kong Code on Takeovers and Mergers.

In addition to the offer price and subject to certain conditions (including the completion of the Warehouses Sale (as defined in the Joint Announcement), the requisite Shareholders' approvals having been obtained and the Partial Offer becoming or being declared unconditional in all respects), the Company will declare a special dividend of HK\$7.28 per Share. Therefore, the offer price plus special dividend received by a Shareholder for every Share in respect of which that Shareholder validly accepts the Partial Offer and which is taken up by the Offeror under the Partial Offer would amount to HK\$26.08.

It is intended that following closing of the Partial Offer and the option offer, the Company will maintain its listing on the Stock Exchange.

Please refer to the section headed "Management Discussion and Analysis – Proposed Strategic Investment from S.F. Holding" of this annual report and the Joint Announcement for details.

Apart from the foregoing, there were no other significant events affecting the Company nor any of its subsidiaries after the year ended 31 December 2020 requiring disclosure in this annual report.

#### FINAL DIVIDEND

The Board resolved to propose to the Shareholders in the forthcoming AGM for the distribution of a final dividend of 23.8 HK cents per share for the year ended 31 December 2020 payable to the Shareholders whose names are listed in the Registers of Members on Tuesday, 1 June 2021. The proposal for the distribution of the final dividend above is subject to the consideration and approval of the Shareholders at the forthcoming AGM.

#### **SHARE CAPITAL**

Details of the share capital of the Company during the year ended 31 December 2020 are set out in note 26 to the Financial Statements.

#### **RESERVES**

Details of the movements in reserves of the Group during the year ended 31 December 2020 are set out in note 27 to the Financial Statements.

#### **DISTRIBUTABLE RESERVES**

As at 31 December 2020, the Company has distributable reserves of HK\$4,490 million in total available for distribution, of which HK\$428 million has been proposed as final dividend for the year, which is calculated in accordance with generally accepted accounting principles.

#### **FINANCIAL SUMMARY**

A summary of the results and of the assets, liabilities and non-controlling interests of the Group for the last five financial years is set out in the section headed "2016-2020 Financial Summary" of this annual report.

#### **DONATIONS**

The Group made a donation of HK\$3.0 million to charity projects or organisations for the year.

#### **RETIREMENT BENEFITS**

Please refer to note 31 to the Financial Statements for details of the retirement benefits of the Group for the year ended 31 December 2020.

#### PROPERTY, PLANT AND EQUIPMENT

Details of movements in the property, plant and equipment of the Group during the year ended 31 December 2020 are set out in note 16 to the Financial Statements.

#### BANK LOANS AND OTHER BORROWINGS

Details of bank loans and other borrowings of the Group during the year ended 31 December 2020 are set out in notes 28 and 29 to the Financial Statements.

#### **CONTINGENT LIABILITIES**

As at 31 December 2020, the Group had no material contingent liabilities.

#### SUFFICIENCY OF PUBLIC FLOAT

Based on information that is publicly available to the Company and within the knowledge of the Directors, the Company has maintained the amount of public float as required under the Listing Rules as at the date of this annual report.

As set out in the Joint Announcement, a preconditional voluntary partial cash offer and option offer will be made by the Offeror to acquire shares in the capital of the Company. In connection therewith, the Company applied to the Stock Exchange and obtained a waiver from strict compliance with Rule 8.08(1)(a) of the Listing Rules to permit a minimum public float of 15.0% in the Shares upon completion of the partial offer, subject to certain conditions. Please refer to the Joint Announcement for details.

#### **PRE-EMPTIVE RIGHTS**

There is no provision for pre-emptive rights under the Bye-laws or the laws of Bermuda.

#### **DIRECTORS**

The Directors during the year and up to the date of this annual report are:

**Executive Directors** 

Mr KUOK Khoon Hua (Chairman)

Mr MA Wing Kai William (Group Managing Director)

Mr CHEUNG Ping Chuen Vicky

(appointment effective from 1 April 2020)

Mr NG Kin Hang

Non-executive Director

Ms TONG Shao Ming

**Independent Non-executive Directors** 

Ms KHOO Shulamite N K

Ms WONG Yu Pok Marina

Mr YEO Philip Liat Kok

Mr ZHANG Yi Kevin

## DIRECTORS' AND SENIOR MANAGEMENT'S BIOGRAPHIES

Biographical details of the Directors and the senior management of the Group are set out in the section headed "Directors and Senior Management" of this annual report.

#### **DIRECTORS' LETTER OF APPOINTMENT**

Each of the Directors has signed an appointment letter with the Company for an initial term commencing from his/her respective date of appointment until the next general meeting of the Company, at which he/she will be eligible for reelection. Upon being re-elected, the appointment of the Director shall continue for a period of three years and until the conclusion of the third annual general meeting of the Company or such earlier date pursuant to the Bye-laws. The appointments of the Directors are subject to the provisions of retirement and rotation of Directors in accordance with the Bye-laws.

According to Article 99 of the Bye-laws, the number of Directors retiring at each annual general meeting shall not be less than one-third of the Directors for the time being, and any retiring Director shall be eligible for re-election at the same annual general meeting. Mr KUOK Khoon Hua, Mr MA Wing Kai William and Ms WONG Yu Pok Marina will be retiring and be subject to re-election in the forthcoming AGM.

None of the Directors proposed for re-election at the forthcoming AGM has an unexpired service contract that is not determinable by the Company or any of its subsidiaries within one year without payment of compensation, other than statutory compensation.

## CONFIRMATION OF INDEPENDENCE FROM THE INDEPENDENT NON-EXECUTIVE DIRECTORS

The Company has received from each of the Independent Non-executive Directors, namely Ms KHOO Shulamite N K, Ms WONG Yu Pok Marina, Mr YEO Philip Liat Kok and Mr ZHANG Yi Kevin, the confirmation of their respective independence pursuant to Rule 3.13 of the Listing Rules. The Company has duly reviewed the confirmation of independence of each of these Directors. The Company considers that the Independent Non-executive Directors have been independent from the date of their appointment to 31 December 2020 and remain so as at the date of this annual report.

Ms Wong has served as an Independent Nonexecutive Director for over seven years. During her term of office, Ms. Wong consistently offered objective advice, independent opinions and invaluable guidance to the Board and the Company's senior management. Ms. Wong is not involved in the daily management of the Company's affairs, nor is there any circumstance which might interfere with the exercise of her independent judgment. Ms. Wong's tenure with the Company has allowed her to gain a deep understanding of the Group's business and operations and accumulate extensive industry experience, whose continuous service is believed to bring stability to the Board and be beneficial to the Company. In light of the foregoing and taking into account that the Company has received (and the Board has reviewed and assessed) confirmation from Ms. Wong that she satisfies all the independence criteria set out in Rule 3.13 of the Listing Rules, the Board considers that Ms Wong's independence and her ability to continue to bring in fresh perspectives are not affected by her length of service.

## DIRECTORS' AND CHIEF EXECUTIVE'S INTERESTS AND SHORT POSITIONS IN SHARES, UNDERLYING SHARES AND DEBENTURES

As at 31 December 2020, the interests and short positions of the Directors and the chief executive of the Company in the Shares, underlying Shares or debentures of the Company or any of the associated corporations of the Company (within the meaning of Part XV of the SFO), which were required (a) to be notified to the Company and the Stock Exchange pursuant to Divisions 7 and 8 of Part XV of the SFO (including interests and short positions which they were taken or deemed to have under such provisions of the SFO); or (b) pursuant to section 352 of the SFO, to be entered in the register referred to therein; or (c) to be notified to the Company and the Stock Exchange pursuant to the Model Code, were as follows:

## SHARES AND UNDERLYING SHARES OF THE COMPANY AND ASSOCIATED CORPORATIONS (I) THE COMPANY<sup>(1)</sup>

	Ordinary Shares in the Company						
Directors	Personal interests (held as beneficial owner)	Family interests (interests of spouse and child under 18)	Corporate interests (interests of controlled corporations)	Other interests	Total interests	Approximate percentage of issued share capital	
KUOK Khoon Hua <sup>(2)</sup>	1,101,000	-	-	3,018,492	4,119,492	0.23%	
MAWing Kai William <sup>(3)</sup>	5,295,442	-	-	1,300,000	6,595,442	0.37%	
CHEUNG Ping Chuen Vicky (appointment effective from 1 April 2020) <sup>(4)</sup>	31,514,956	-	-	-	31,514,956	1.75%	
NG Kin Hang <sup>(5)</sup>	318,384	-	-	-	318,384	0.02%	
WONG Yu Pok Marina <sup>(6)</sup>	200,000	-	-	-	200,000	0.01%	
YEO Philip Liat Kok <sup>(7)</sup>	200,000	_	_	_	200,000	0.01%	

- (1) All interests in Ordinary Shares in the Company were as at 31 December 2020.
- (2) Mr Kuok is interested in (i) 301,000 Ordinary Shares as beneficial owner; (ii) options granted under the Pre-IPO Share Option Scheme to subscribe for 800,000 Ordinary Shares; and (iii) 3,018,492 Ordinary Shares held through discretionary trusts of which Mr Kuok is a discretionary beneficiary.
- (3) Mr Ma is interested in (i) 1,405,089 Ordinary Shares as beneficial owner; (ii) options granted under the Pre-IPO Share Option Scheme to subscribe for 3,000,000 Ordinary Shares; (iii) award granted under the Share Award Scheme conferring the conditional right upon vesting in the form of 890,353 Ordinary Shares; and (iv) 1,300,000 Ordinary Shares held through a discretionary trust of which Mr Ma is a discretionary beneficiary.
- (4) Mr Cheung is interested in 31,514,956 Ordinary Shares as beneficial owner.
- (5) Mr Ng is interested in (i) 19,295 Ordinary Shares as beneficial owner; (ii) options granted under the Pre-IPO Share Option Scheme to subscribe for 120,000 Ordinary Shares; and (iii) award granted under the Share Award Scheme conferring the conditional right upon vesting in the form of 179,089 Ordinary Shares.
- (6) Ms Wong is interested in the options granted under the Pre-IPO Share Option Scheme to subscribe for 200,000 Ordinary Shares.
- (7) Mr Yeo is interested in the options granted under the Pre-IPO Share Option Scheme to subscribe for 200,000 Ordinary Shares.

#### (II) ASSOCIATED CORPORATIONS

#### Kerry Group Limited(1)

_			
()rc	inary c	hares in	K(II
-	III IAI V 3	Hal C3 III	

		Oraniai y sinc	ares in ree			
		Family				
	Personal	interests	Corporate			
	interests	(interests	interests			<b>Approximate</b>
	(held as	of spouse	(interests of			percentage
	beneficial	and child	controlled	Other	Total	of issued
Directors	owner)	under 18)	corporations)	interests	interests	share capital
KUOK Khoon Hua <sup>(2)</sup>	2,000,000	-	-	226,968,573	228,968,573	15.11%
MAWing Kai William <sup>(3)</sup>	1,810,620	-	-	-	1,810,620	0.12%
TONG Shao Ming <sup>(4)</sup>	1,000,000	_	-	-	1,000,000	0.07%

#### Notes:

- (1) All interests in ordinary shares in KGL were as at 31 December 2020.
- (2) Mr Kuok is interested in (i) 5,000 ordinary shares in KGL as beneficial owner; (ii) options granted under the share option scheme of KGL to subscribe for 1,995,000 ordinary shares in KGL; and (iii) 226,968,573 ordinary shares in KGL held through discretionary trusts of which Mr Kuok is a discretionary beneficiary.
- (3) Mr Ma is interested in (i) 1,310,620 ordinary shares in KGL as beneficial owner; and (ii) options granted under the share option scheme of KGL to subscribe for 500,000 ordinary shares in KGL.
- (4) Ms Tong is interested in 1,000,000 ordinary shares in KGL as beneficial owner.

#### Kerry Properties Limited(1)

#### Ordinary shares in KPL

		Ordinal y 31	ares ii i Ki L			
		Family				
	Personal	interests	Corporate			
	interests	(interests	interests			<b>Approximate</b>
	(held as	of spouse	(interests of			percentage
	beneficial	and child	controlled	Other	Total	of issued
Directors	owner)	under 18)	corporations)	interests	interests	share capital
KUOK Khoon Hua <sup>(2)</sup>	2,199,413	-	_	3,297,763	5,497,176	0.38%
MAWing Kai William <sup>(3)</sup>	841,020	-	-	50,000	891,020	0.06%

- (1) All interests in ordinary shares in KPL were as at 31 December 2020.
- (2) Mr Kuok is interested in (i) 2,199,413 ordinary shares in KPL as beneficial owner; and (ii) 3,297,763 ordinary shares in KPL held through discretionary trusts of which Mr Kuok is a discretionary beneficiary.
- (3) Mr Ma is interested in (i) 341,020 ordinary shares in KPL as beneficial owner; (ii) options granted under the share option scheme of KPL to subscribe for 500,000 ordinary shares in KPL; and (iii) 50,000 ordinary shares in KPL held through a discretionary trust of which Mr Ma is a discretionary beneficiary.

#### Kerry Express (Thailand) Public Company Limited(1)

#### Ordinary shares in Kerry Express Thailand

	Ordinary shares in Nerry Express mailand					
		Family				
	Personal	interests	Corporate			
	interests	(interests	interests			<b>Approximate</b>
	(held as	of spouse	(interests of			percentage
	beneficial	and child	controlled	Other	Total	of issued
Directors	owner)	under 18)	corporations)	interests	interests	share capital
MAWing Kai William <sup>(2)</sup>	18,401,900	-	-	-	18,401,900	1.06%
NG Kin Hang <sup>(3)</sup>	25,482,400	-	_	-	25,482,400	1.46%

#### Notes:

- (1) All interests in ordinary shares in Kerry Express Thailand were as at 31 December 2020.
- (2) Mr Ma is interested in 18,401,900 ordinary shares in Kerry Express Thailand as beneficial owner.
- (3) Mr Ng is interested in (i) 24,482,400 ordinary shares in Kerry Express Thailand as beneficial owner; and (ii) warrants granted under the employee stock options plan of Kerry Express Thailand to subscribe for 1,000,000 ordinary shares in Kerry Express Thailand.

#### Hopemore Ventures Limited(1)

#### Ordinary shares in Hopemore

	Ordinary shares in nopembre						
		Family					
	Personal	interests	Corporate				
	interests	(interests	interests			<b>Approximate</b>	
	(held as	of spouse	(interests of			percentage	
	beneficial	and child	controlled	Other	Total	of issued	
Director	owner)	under 18)	corporations)	interests	interests	share capital	
KUOK Khoon Hua	50(2)	-	-	-	50	3.57%	

- (1) All interests in ordinary shares in Hopemore were as at 31 December 2020.
- (2) Mr Kuok is interested in 50 ordinary shares in Hopemore as beneficial owner.

#### Kerry Mining (Mongolia) Limited(1)

Ordinary	shares in	Kerry I	Mining
----------	-----------	---------	--------

	Ordinally shares in recitly in ining						
		Family					
	Personal	interests	Corporate				
	interests	(interests	interests			<b>Approximate</b>	
	(held as	of spouse	(interests of			percentage	
	beneficial	and child	controlled	Other	Total	of issued	
Director	owner)	under 18)	corporations)	interests	interests	share capital	
1/11/01/1/1				F00(2)	500	0.4404	
KUOK Khoon Hua	-	-	-	500(2)	500	0.46%	

#### Notes:

- All interests in ordinary shares in Kerry Mining were as at 31 December 2020.
   Mr Kuok is interested in 500 ordinary shares in Kerry Mining held through a discretionary trust of which Mr Kuok is a discretionary beneficiary.

#### Majestic Tulip Limited(1)

Ordinar	v shares	in M	1a	iesti	c

	Ordinally shares in Majesuc					
		Family				
	Personal	interests	Corporate			
	interests	(interests	interests			<b>Approximate</b>
	(held as	of spouse	(interests of			percentage
	beneficial	and child	controlled	Other	Total	of issued
Director	owner)	under 18)	corporations)	interests	interests	share capital
KUOK Khoon Hua	10(2)	-	-	-	10	3.33%

- All interests in ordinary shares in Majestic were as at 31 December 2020.
   Mr Kuok is interested in 10 ordinary shares in Majestic as beneficial owner.

#### Medallion Corporate Limited(1)

Ordinar	, chauca i	- N	ممثالماما
Ordinary	/ snares i	nı∨	iedaillon

		Ordinary shares in Medalilon					
		Family					
	Personal	interests	Corporate				
	interests	(interests	interests			<b>Approximate</b>	
	(held as	of spouse	(interests of			percentage	
	beneficial	and child	controlled	Other	Total	of issued	
Director	owner)	under 18)	corporations)	interests	interests	share capital	
KUOK Khoon Hua	48(2)	-	-	-	48	4.80%	

#### Notes:

- (1) All interests in ordinary shares in Medallion were as at 31 December 2020.
- (2) Mr Kuok is interested in 48 ordinary shares in Medallion as beneficial owner.

#### Ocean Fortune Enterprises Limited(1)

#### Ordinary shares in Ocean Fortune

Family	
Personal interests Corporate	
interests (interests interests A	Approximate
(held as of spouse (interests of	percentage
beneficial and child controlled Other Total	of issued
Director owner) under 18) corporations) interests interests s	share capital
KUOK Khoon Hua 1,000 <sup>(2)</sup> 1,000	6.67%

- (1) All interests in ordinary shares in Ocean Fortune were as at 31 December 2020.
- (2) Mr Kuok is interested in 1,000 ordinary shares in Ocean Fortune as beneficial owner.

#### Rubyhill Global Limited(1)

#### Ordinary shares in Rubyhill **Family** Personal interests Corporate interests (interests interests **Approximate** percentage (held as of spouse (interests of beneficial and child controlled Other **Total** of issued Director owner) under 18) corporations) interests interests share capital

1

10.00%

#### Notes:

- (1) All interests in ordinary shares in Rubyhill were as at 31 December 2020.
- (2) Mr Kuok is interested in 1 ordinary share in Rubyhill as beneficial owner.

#### United Beauty Limited(1)

KUOK Khoon Hua

	Or	Ordinary shares in United Beauty				
Director	Personal interests (held as beneficial owner)	Family interests (interests of spouse and child under 18)	Corporate interests (interests of controlled corporations)	Other interests	Total interests	Approximate percentage of issued share capital
KUOK Khoon Hua	-	-	-	15 <sup>(2)</sup>	15	15.00%

- (1) All interests in ordinary shares in United Beauty were as at 31 December 2020.
- (2) Mr Kuok is interested in 15 ordinary shares in United Beauty held through discretionary trusts of which Mr Kuok is a discretionary beneficiary.

#### Vencedor Investments Limited(1)

		Ordinary shares in Vencedor				
	Personal interests (held as beneficial	Family interests (interests of spouse and child	Corporate interests (interests of controlled	Other	Total	Approximate percentage of issued
Director	owner)	under 18)	corporations)	interests	interests	share capital
KUOK Khoon Hua	5 <sup>(2)</sup>	-	-	-	5	5.00%

#### Notes:

- (1) All interests in ordinary shares in Vencedor were as at 31 December 2020.
- (2) Mr Kuok is interested in 5 ordinary shares in Vencedor as beneficial owner.

Save as disclosed above, as at 31 December 2020, the Company is not aware of any other Director or the chief executive of the Company who has or is deemed to have any interests or short positions in the Shares, underlying Shares or debentures of the Company or any of its associated corporations.

## SUBSTANTIAL SHAREHOLDERS' INTERESTS AND SHORT POSITIONS IN SHARES AND UNDERLYING SHARES

As at 31 December 2020, the following are the persons, other than the Directors or the chief executive of the Company, who had interests or short positions in the Shares and underlying Shares as recorded in the register of interests required to be kept by the Company pursuant to Section 336 of Part XV of the SFO:

Name	Capacity/nature of interest	Number of Ordinary Shares	Approximate percentage of shareholding in the total issued share capital
Kerry Group Limited	Interest of controlled corporations	1,136,477,551 <sup>(1)</sup>	63.24%
Kerry Holdings Limited	Interest of controlled corporations	1,090,744,073(1)	60.69%
Kerry Properties Limited	Beneficial owner	718,340,998(1)	39.97%
Caninco Investments Limited	Beneficial owner	156,124,097(1)	8.69%
Darmex Holdings Limited	Beneficial owner	128,449,630(1)	7.15%

#### Note:

Save as disclosed above, as at 31 December 2020, the Company is not aware of any other person (other than the Directors or the chief executive of the Company) who had an interest or short position in the Shares or underlying Shares as recorded in the register required to be kept by the Company pursuant to Section 336 of the SFO.

105

<sup>(1)</sup> KPL is a subsidiary of KHL. Caninco and Darmex are wholly-owned subsidiaries of KHL. KHL is a wholly-owned subsidiary of KGL. Accordingly, KHL is deemed to be interested in the shareholding interest of each of KPL, Caninco and Darmex in the Company and KGL is deemed to be interested in the shareholding interest of each of KHL, KPL, Caninco and Darmex in the Company pursuant to the disclosure requirements under the SFO.

## DIRECTORS' RIGHTS TO ACQUIRE SHARES OR DEBENTURES

Save as disclosed in the section headed "Directors' and Chief Executive's Interests and Short Positions in Shares, Underlying Shares and Debentures" above, at no time during the year ended 31 December 2020 was the Company or any of its subsidiaries or holding company or any subsidiary of the Company's holding company, a party to any arrangement that would enable the Directors to acquire benefits by means of acquisition of shares in, or debentures of, the Company or any other body corporate, and none of the Directors or any of their spouses or children under the age of 18 were granted any right to subscribe for the equity or debt securities of the Company or any other body corporate or had exercised any such right.

## DIRECTORS' AND CONTROLLING SHAREHOLDERS' INTERESTS IN COMPETING BUSINESS

Save for their respective interests in the Group, none of the Directors and Controlling Shareholders of the Company was interested in any business which competes or is likely to compete with the businesses of the Group for the year ended 31 December 2020 and up to the date of this annual report.

## SIGNIFICANT ACQUISITION/DISPOSAL AND DISCLOSEABLE AND CONNECTED TRANSACTIONS

The following acquisition/disposal each constitutes a discloseable transaction for the Company.

## 1 ACQUISITION OF REMAINING SHARES IN TARGET GROUP

Pursuant to the acquisition agreement dated 13 March 2016, Kerry US purchased the entire issued and outstanding membership interests of KLN Investment, which held 51% interest in the Target Group, from the key sellers at a consideration of approximately US\$88,000,000 and Kerry Europe agreed to guarantee the

performance and payment of Kerry US's obligations under the acquisition agreement.

Pursuant to the announcement of the Company dated 13 March 2016, KLN Investment and the sellers will enter into the option agreements at the completion of such acquisition, in which KLN Investment agrees to grant the sellers the put options, and the sellers agree to grant KLN Investment the call options in respect of the remaining shares of the Target Group. On 31 May 2016, Kerry Europe, KLN Investment and the sellers entered into the option agreements. As at the date of this annual report, no options under the option agreements were being exercised.

On 22 January 2020, the Board has announced that the Company and the sellers entered into the binding term sheet in relation to the Proposed Acquisition. The terms and conditions of the Proposed Acquisition are subject to further negotiations between the Company and the sellers. On 24 February 2020, the Board has announced that the stock sale and purchase agreement has been entered into, inter alia, among KLN Investment, the sellers and the Target Group in relation to the Proposed Acquisition. Pursuant to the stock sale and purchase agreement, KLN Investment agreed to purchase the remaining shares of the Target Group from the sellers at a consideration of US\$176,132,511 to be satisfied as to 30% in cash of approximately US\$52,840,000 and the remaining 70% by issuing 76,445,430 new Shares to the sellers at the issue price of HK\$12.58 per Share. Upon completion of the Proposed Acquisition, each of the entities forming the Target Group will become an indirect wholly-owned subsidiary of the Company. On 31 March 2020, the Board has announced that the Proposed Acquisition has been completed.

Two of the sellers, Mr CHEUNG Ping Chuen Vicky and Ms CHEUNG Lai Lena, are the directors of each of the entities in the Target Group and, thus, connected persons of the Company as defined under Chapter 14A of the Listing Rules. As more than one of the applicable percentage ratios calculated pursuant to Rule 14.07 of the Listing Rules in respect of the Proposed Acquisition are more than 5% but all applicable percentage ratios are less than 25%, the Proposed Acquisition constitutes a discloseable and connected transaction of the Company, which is subject to the reporting, announcement and the independent shareholders' approval requirements under Chapter 14 and Chapter 14A of the Listing Rules. Please refer to the announcements of the Company dated 22 January 2020, 24 February 2020, 28 February 2020 and 31 March 2020 and the circular of the Company dated 16 March 2020 for details.

#### 2 PROPOSED SPIN-OFF AND SEPARATE LISTING OF A NON WHOLLY-OWNED SUBSIDIARY

On 28 February 2020, Kerry Express Thailand submitted the application for the issuance and offering of ordinary shares to The Securities and Exchange Commission of Thailand in respect of the Proposed Spin-off. On 24 December 2020, the Board announced that the Proposed Spin-off has been completed.

Following the Proposed Spin-off, the Company's deemed interests, through its non wholly-owned subsidiary, in the issued share capital of Kerry Express Thailand will be reduced to approximately 52.14%. Kerry Express Thailand will remain as a subsidiary of the Company immediately after completion of the Proposed Spin-off and the Company will continue to consolidate the results of Kerry Express Thailand into the consolidated financial statements of the Group.

The Proposed Spin-off constitutes a deemed disposal of the interest in a subsidiary of the Company under Rule 14.29 of the Listing Rules and all of the applicable percentage ratios in respect of the Proposed Spin-off were expected to be below 5%. As such, the Proposed Spin-off does not constitute a discloseable transaction of the Company under the Listing Rules. Please refer to the announcements of the Company dated 18 March 2019, 28 February 2020, 25 August 2020, 1 December 2020 and 24 December 2020 and the circular of the Company dated 16 May 2019 for details.

# 3 PRE-CONDITIONAL VOLUNTARY PARTIAL CASH OFFER AND OPTION OFFER TO ACQUIRE SHARES IN THE CAPITAL OF THE COMPANY

As set out in the Joint Announcement, J.P. Morgan Securities (Asia Pacific) Limited (acting on behalf of the Offeror) will make a preconditional voluntary partial cash offer (the "Partial Offer") to acquire 931,209,117 Shares (representing approximately 51.8% of the Shares in issue as at the date thereof and approximately 51.5% of the Shares in issue as at the date thereof on a fully-diluted basis (i.e. assuming all the outstanding share options have been exercised in full)) at the offer price of HK\$18.80 in cash per offer share, subject to the satisfaction or waiver (as applicable) of certain pre-conditions and conditions of the Partial Offer set out in the Joint Announcement. The Offeror will extend an appropriate partial offer to holders of share options to cancel such number of share options representing 51.8% of the outstanding share options as at the Final Closing Date (as defined in the Joint Announcement) at the cancellation price of HK\$8.60 in cash per share option, pursuant to Rule 13 of the Hong Kong Code on Takeovers and Mergers.

In addition to the offer price and subject to certain conditions (including the completion of the Warehouses Sale (as defined in the Joint Announcement), the requisite Shareholders' approvals having been obtained and the Partial Offer becoming or being declared unconditional in all respects), the Company will declare a special dividend of HK\$7.28 per Share. Therefore, the offer price plus special dividend received by a Shareholder for every Share in respect of which that Shareholder validly accepts the Partial Offer and which is taken up by the Offeror under the Partial Offer would amount to HK\$26.08.

It is intended that following closing of the Partial Offer and the option offer, the Company will maintain its listing on the Stock Exchange.

Please refer to the section headed "Management Discussion and Analysis – Proposed Strategic Investment from S.F. Holding" of this annual report and the Joint Announcement for details.

### CONTINUING CONNECTED TRANSACTIONS

Among the related party transactions disclosed in note 37 to the Financial Statements, the following framework agreements with KPL constitute continuing connected transactions for the Company and is required to be disclosed in this annual report in accordance with Chapter 14A of the Listing Rules.

On 28 July 2014, the Company entered into a framework agreement with KPL (the "2014 Framework Agreement") pursuant to which (i) the Group agreed to provide services including delivery, local courier, freight, freight agency, insurance brokerage and related services, and services relating to management and operation of warehouse facilities to KPL and its subsidiaries; and (ii) KPL and its subsidiaries agreed to lease certain properties to the Group (the "KPL Transactions"). KPL is a substantial Shareholder and a Controlling Shareholder and is therefore a connected person of the Company under the Listing Rules. As such, the transactions contemplated under the KPL Transactions constitute continuing connected transactions of the Company under Chapter 14A of the Listing Rules. The 2014 Framework Agreement commenced on 1 August 2014 and expired on 31 December 2016. The 2014 Framework Agreement can be extended for a further term of three years with the mutual written agreement of the Company and KPL.

The Company renewed the 2014 Framework Agreement by entering into a new framework agreement with KPL on 9 December 2016 (the "2016 Framework Agreement") for a fixed term of three years, and to set new annual caps for the KPL Transactions for the three years ended 31 December 2017, 2018 and 2019.

The original annual caps payable by the Group under the KPL Transactions for the three years ended 31 December 2017, 2018 and 2019 are HK\$11.6 million, HK\$12.0 million and HK\$12.4 million, respectively. During the two years ended 31 December 2017 and 2018, the KPL Transactions payable amounted to HK\$8.7 million and HK\$8.6 million respectively. Simultaneously, the original annual caps receivable by the Group under the KPL Transactions for the three years ended 31 December 2017, 2018 and 2019 are HK\$9.9 million, HK\$10.5 million and HK\$11.5 million, respectively. During the two years ended 31 December 2017 and 2018, the KPL Transactions receivable amounted to HK\$7.7 million and HK\$8.7 million, respectively.

Due to inclusion of more leased premises and the disposals of the two warehouses in Chai Wan and Shatin by the Group pursuant to the Disposals that transformed the transactions originally between the Company's subsidiaries into continuing connected transactions between KPL and the Company, the transaction amounts for the year ended 31 December 2019 were expected to be higher than the amount as envisaged at the time of entering into the 2016 Framework Agreement. On 29 August 2019, the Company entered into the supplemental agreement (the "Supplemental Agreement") with KPL to amend and supplement the 2016 Framework Agreement and to revise the transaction amounts for the year ended 31 December 2019. Pursuant to the Supplemental Agreement, the maximum aggregate values payable by the Group to the KPL Group per annum and receivable by the Group from the KPL Group per annum in connection with the KPL Transactions for the year ended 31 December 2019 have been amended to be HK\$75.0 million and HK\$20.0 million, respectively. Save for the revision of the annual cap for the year ended 31 December 2019, all other terms and conditions under the 2016 Framework Agreement remain the same.

The 2016 Framework Agreement and the annual caps of the transactions under the 2016 Framework Agreement have expired on 31 December 2019. On 29 August 2019, the Company entered into the framework agreement (the "2019 Framework Agreement") with KPL for a fixed term of three years, and to set new annual caps for the KPL Transactions for the three years ending 31 December 2020, 2021 and 2022. Pursuant to the 2019 Framework Agreement, the new annual caps payable by the Group under the KPL Transactions for the three years ending 31 December 2020, 2021 and 2022 are HK\$100.0 million, HK\$120.0 million and HK\$140.0 million, respectively, and the new annual caps receivable by the Group under the KPL Transactions for the three years ending 31 December 2020, 2021 and 2022 are HK\$35.0 million, HK\$50.0 million and HK\$55.0 million, respectively. Please refer to the announcement of the Company dated 29 August 2019 for details.

During the two years ended 31 December 2019 and 2020, the KPL Transactions payable amounted to HK\$55.3 million and HK\$18.5 million and the KPL Transactions receivable amounted to HK\$13.1 million and HK\$16.6 million, respectively.

The Independent Non-executive Directors, having considered the summary of continuing connected transactions of the Group as recorded during the year, have confirmed that the above continuing connected transactions for the year ended 31 December 2020 were entered into by the Group: (i) in the ordinary and usual course of its business; (ii) on normal commercial terms or better; and (iii) in accordance with the relevant agreements governing them and on terms that were fair and reasonable and in the interests of the Company and the Shareholders as a whole.

Our management has assigned the finance team of the Company to monitor the continuing connected transactions. They regularly communicate with the heads of all stations of the Group regarding the terms and pricing policies of the continuing connected transactions prepared in accordance with the Listing Rules and relevant guidances and collect monthly financial data together with underlying agreements for analysis. The finance team of the Company is also responsible for preparing monthly financial reports in order to monitor the annual caps of the continuing connected transactions. Policies and procedures have also been set up to ensure that the internal controls in relation to the above continuing connected transactions for the year ended 31 December 2020 were adequate and effective.

The auditor of the Company has issued its unqualified letter containing its findings and conclusions in respect of the abovementioned continuing connected transactions in accordance with Rule 14A.56 of the Listing Rules, confirming that (i) nothing has come to their attention that causes the auditor to believe that the abovementioned continuing connected transactions have not been approved by the Board, (ii) for transactions involving the provision of goods or services by the Group, nothing has come to their attention that causes the auditor to believe that the transactions were not, in all material respects, in accordance with the pricing policies of the

Group, (iii) nothing has come to their attention that causes the auditor to believe that the transactions were not entered into, in all material respects, in accordance with the terms of the relevant agreements governing such transactions, and (iv) with respect to the aggregate amount of each of the KPL Transactions, nothing has come to their attention that causes the auditor to believe that the amounts have exceeded the maximum aggregate annual values disclosed in the announcement dated 29 August 2019 respectively. A copy of the auditor's letter has been provided by the Company to the Stock Exchange.

In addition, certain transactions disclosed in note 37 to the Financial Statements also constitute continuing connected transactions under the Listing Rules. The applicable percentage ratios (except profits ratio) for the transactions are under 0.1% and therefore such transactions are exempt from the reporting, annual review, announcement and independent shareholders' approval requirements under Rule 14A.76(1) of the Listing Rules.

Save for the above, during the year ended 31 December 2020, the Company has not entered into any connected transaction or continuing connected transaction which should be disclosed pursuant to the Rules 14A.49 and 14A.71 of the Listing Rules. The Company confirmed that it has complied with the disclosure requirements in relation to each of the KPL Transactions in accordance with Chapter 14A of the Listing Rules.

# DIRECTORS' INTERESTS IN TRANSACTIONS, ARRANGEMENTS OR CONTRACTS OF SIGNIFICANCE

Save as disclosed in the section headed "Significant Acquisition/Disposal and Discloseable and Connected Transactions" in this Report of Directors, none of the Directors or entities connected with the Directors is or was materially interested, either directly or indirectly, in any transaction, arrangement or contract which is significant in relation to the business of the Group to which the Company, its holding company, or any of its subsidiaries or fellow subsidiaries was a party during the year ended 31 December 2020 and up to the date of this annual report.

## CONTRACT OF SIGNIFICANCE WITH CONTROLLING SHAREHOLDERS

Save as disclosed in this annual report, during the year ended 31 December 2020, there is no other contract of significance entered into between the Group and our Controlling Shareholders or their respective subsidiaries.

#### MANAGEMENT CONTRACTS

No contracts other than the service contracts concerning the management and administration of the whole or any substantial part of the business of the Company were entered into or existed during the year ended 31 December 2020 and up to the date of this annual report.

#### **DIRECTORS' REMUNERATION**

The Group offers competitive remuneration packages to the Directors, and the Directors' fees are subject to the Shareholders' approval at general meeting. Other emoluments are determined by the Board with reference to Directors' duties, responsibilities and performance and the results of the Group.

Details of the Directors' remuneration during the year ended 31 December 2020 are set out in note 12 to the Financial Statements.

# DIRECTORS' PERMITTED INDEMNITY PROVISION

Pursuant to the Bye-laws, every Director or other officer of the Company shall be indemnified and secured harmless out of the assets of the Company from and against all actions, costs, charges, liabilities, losses, damages and expenses which they or any of them may sustain or incur in connection with their duties or the exercise of their powers. The Company has arranged appropriate directors' and officers' liability insurance coverage for the Directors and officers of the Group during the year ended 31 December 2020.

#### PRE-IPO SHARE OPTION SCHEME

The Company has adopted the Pre-IPO Share Option Scheme by a resolution of its Shareholder on 25 November 2013 and an ordinary resolution of the shareholders of KPL on 1 November 2013. No further options will be granted under the Pre-IPO Share Option Scheme.

On 2 December 2013, pursuant to the Pre-IPO Share Option Scheme, the Company had granted options to subscribe for 42,770,000 Shares to directors, executives and employees of the Group, representing 2.58% of the issued share capital as at 19 December 2013.

As at 31 December 2020, a total of 10,973,000 options granted under the Pre-IPO Share Option Scheme were outstanding.

Movement of the options, which were granted under the Pre-IPO Share Option Scheme, during the year ended 31 December 2020 are listed below in accordance with Rule 17.07 of the Listing Rules:

				Number of options					
Category		Date of grant (Note c) Tranche		Outstanding as at 01/01/2020	Exercised (Notes a and b)	(Notes		Exercise price HK\$	Exercise period
1.	Directors								
	KUOK Khoon Hua	02/12/2013	1	400,000	-	-	400,000	10.20	19/12/2013-01/12/2023
		02/12/2013	II	400,000	-	-	400,000	10.20	02/12/2014-01/12/2023
	MA Wing Kai William	02/12/2013	I	1,500,000	-	-	1,500,000	10.20	19/12/2013-01/12/2023
		02/12/2013	II	1,500,000	-	-	1,500,000	10.20	02/12/2014-01/12/2023
	NG Kin Hang	02/12/2013	1	60,000	_	_	60,000	10.20	19/12/2013-01/12/2023
		02/12/2013	II	60,000	-	-	60,000	10.20	02/12/2014-01/12/2023
	WONG Yu Pok Marina	02/12/2013	1	100,000	_	_	100,000	10.20	19/12/2013-01/12/2023
		02/12/2013	II	100,000	-	-	100,000	10.20	02/12/2014-01/12/2023
	YEO Philip Liat Kok	02/12/2013	I	100,000	-	-	100,000	10.20	19/12/2013-01/12/2023
		02/12/2013	II	100,000	-	-	100,000	10.20	02/12/2014-01/12/2023
2.	Continuous Contract	02/12/2013	I	4,485,000	(2,873,500)	-	1,611,500	10.20	19/12/2013-01/12/2023
	Employees	02/12/2013	II	8,553,500	(3,512,000)	-	5,041,500	10.20	02/12/2014-01/12/2023
	Total:			17,358,500	(6,385,500)	-	10,973,000		

#### Notes:

For further details of the Pre-IPO Share Option Scheme, please refer to note 36 to the Financial Statements.

The weighted average closing price of the Ordinary Shares of the Company immediately before the dates on which the options were exercised was HK\$14.71.

During the year, no option was granted/granted for adjustment, transferred from/to other category or cancelled under the Pre-IPO Share Option Scheme.

The vesting period of the options is from the date of grant until the commencement of the exercise period. b.

There are no participants with options granted in excess of the individual limit and no grants to suppliers of goods and services.

#### POST-IPO SHARE OPTION SCHEME

The Company has approved and adopted the Post-IPO Share Option Scheme by a resolution of its Shareholder on 25 November 2013 and an ordinary resolution of the shareholders of KPL on 1 November 2013. The Post-IPO Share Option Scheme is subject to the requirements under Chapter 17 of the Listing Rules.

On 9 January 2015, a total of 4,350,000 options were granted under the Post-IPO Share Option Scheme. As at 31 December 2020, no option granted under the Post-IPO Share Option Scheme was outstanding.

Movement of the options, which were granted under the Post-IPO Share Option Scheme, during the year ended 31 December 2020 are listed below in accordance with Rule 17.07 of the Listing Rules:

					Number of c				
Category		Date of grant (Note c)	Tranche	Outstanding as at 01/01/2020	Exercised (Notes a and b)	Lapsed	Outstanding as at 31/12/2020	Exercise price HK\$	Exercise period
1.	Directors								
	KUOK Khoon Hua	09/01/2015	1	100,000	(100,000)	-	-	12.26	09/01/2015-08/01/2020
		09/01/2015	II	100,000	(100,000)	-	-	12.26	09/01/2016-08/01/2020
	MA Wing Kai William	09/01/2015	1	500,000	(500,000)	-	-	12.26	09/01/2015-08/01/2020
		09/01/2015	II	500,000	(405,000)	(95,000)	-	12.26	09/01/2016-08/01/2020
	Total:			1,200,000	(1,105,000)	(95,000)	-		

#### Notes:

For further details of the Post-IPO Share Option Scheme, please refer to note 36 to the Financial Statements.

a. The weighted average closing price of the Ordinary Shares of the Company immediately before the dates on which the options were exercised was HK\$13.42.

b. During the year, no option was granted/granted for adjustment, transferred from/to other category, lapsed or cancelled under the Post-IPO Share Option Scheme.

c. The vesting period of the options is from the date of grant until the commencement of the exercise period.

 $d. \qquad \textit{There are no participants with options granted in excess of the individual limit and no grants to suppliers of goods and services.}$ 

#### SUMMARY OF THE SHARE OPTION SCHEMES

#### **Details**

#### Pre-IPO Share Option Scheme

#### Post-IPO Share Option Scheme

1. Purpose

To motivate eligible persons to optimise their future contributions to the Group and/or to reward them for their past contributions, to attract and retain or otherwise maintain ongoing relationships with participants who are significant to and/or whose contributions are or will be beneficial to the performance, growth or success of the Group

2. Participants

Eligible persons include (i) any executive director of, manager of, or other employee holding an executive, managerial, supervisory or similar position in, any member of the Group (an "Employee"), any proposed Employee, any full-time or part-time Employee, or a person for the time being seconded to work full-time or part-time for any member of the Group; (ii) a director or proposed director (including an independent non-executive director) of any member of the Group; (iii) a consultant, business or joint venture partner, franchisee, contractor, agent or representative of any member of the Group; (iv) a person or entity that provides research, development or other technological support or any advisory, consultancy, professional or other services to any member of the Group; (v) an associate (as defined under the Listing Rules) of any of the foregoing persons

Maximum number of Shares As at 31 December 2020, a total of 10,973,000 options granted under the Pre-IPO Share Option Scheme were outstanding, representing approximately 0.61% and 0.61% of the issued share capital of the Company as at 31 December 2020 and the date of this annual report, respectively. No further option could be granted under the Pre-IPO Share Option Scheme

As at 31 December 2020, no option granted under the Post-IPO Share Option Scheme was outstanding

The maximum number of Shares in respect of which options may be granted under the Post-IPO Share Option Scheme is 122,966,411 Shares, representing approximately 6.84% and 6.84% of the issued share capital of the Company as at 31 December 2020 and the date of this annual report, respectively

The maximum number of the Shares which may be issued upon exercise of all outstanding options granted and yet to be exercised under the Post-IPO Share Option Scheme and any other scheme of the Company must not in aggregate exceed 30% of the total number of Shares in issue from time to time

De	tails	Pre-IPO Share Option Scheme	Post-IPO Share Option Scheme				
4.	Maximum entitlement of each participant	1% of the issued share capital of the Compar period up to the date of the latest grant	ny from time to time within any 12-month				
5.	Option period		The option period is determined by the Board provided that it is not longer than 10 years commencing on the date of grant. There is no minimum period for which an option must be held before it can be exercised				
		The Board may in its absolute discretion specific including continuing eligibility criteria, conditionachievement of performance, operating or fingrantee, the satisfactory performance or maintor obligations or the time or period when the rigsome of the Shares to which the option relates	ns, restrictions or limitations relating to the ancial targets by the Company and/or the enance by the grantee of certain conditions				
6.	Acceptance of offer	Options granted must be accepted within the upon payment of HK\$1.0 per grant	e period as stated in the offer of the grant,				
7.	Exercise price	Exercise price is HK\$10.2, the offer price of the Shares for the Global Offering	The exercise price of the 4,350,000 options granted on 9 January 2015 is HK\$12.26				
			Exercise price shall be at least the highest of (i) the nominal value of Share; (ii) the closing price of the Shares as stated in the daily quotations sheet of the Stock Exchange on the date of the grant; and (iii) the average closing price of the Shares as stated in the daily quotations sheet of the Stock Exchange for the five trading days immediately preceding the date of the grant				
8.	Remaining life of the scheme	It expired on 19 December 2013	It shall be valid and effective for a period of ten years commencing on 19 December 2013				

#### SHARE AWARD SCHEME

The Company has adopted the Share Award Scheme by a resolution of the Board on 25 January 2019. The Share Award Scheme is not subject to the provisions of Chapter 17 of the Listing Rules as the Share Award Scheme does not involve the grant of options by the Company to subscribe for new Shares.

The purpose of the Share Award Scheme is to support the long-term growth of the Group and enhance its reputation as an employer-of-choice in the industry, to attract and incentivise suitable personnel for the further development of the Group, to recognise contributions by participants, to retain talent and to help align the interests of the Directors and senior management of the Group with the Group's long-term performance.

During the year, 1,582,242 awarded Shares were granted under the Share Award Scheme. Since the date of adoption and up to 31 December 2020, a total of 2,678,931 awarded Shares have been granted under the Share Award Scheme (representing approximately 0.15% and 0.15% of the issued share capital of the Company as at 31 December 2020 and the date of this annual report, respectively), of which 448,836 have vested and 2,230,095 remain unvested.

The maximum number of the Shares which can be awarded under the Share Award Scheme is 10% of the total number of Shares in issue from time to time.

#### MAJOR CUSTOMERS AND SUPPLIERS

During the year ended 31 December 2020, the aggregate sales attributable to the Group's five largest customers accounted for less than 30% of the Group's total sales, and the aggregate purchases attributable to the Group's five largest suppliers accounted for less than 30% of the Group's total purchases.

None of the Directors or any of their associates or any Shareholders (which to the best knowledge of the Directors owned more than 5% of the Company's issued share capital) had a material interest in the Group's five largest customers and suppliers.

#### **PROPERTY INTERESTS**

Details of the revaluation and movements of the investment properties of the Group during the year are set out in note 14 to the Financial Statements. As at 31 December 2020, the Group had two properties (namely Kerry Cargo Centre and Kerry Warehouse (Tsuen Wan)) held for investments where one or more of the percentage ratios (as defined under Rule 14.04(9) of the Listing Rules) exceed 5%. Such two properties are held on medium term leases, and the details of which are set out in the section headed "Logistics Facilities".

#### **EQUITY-LINKED AGREEMENT**

Save as disclosed in this annual report, there was no equity-linked agreement entered into by the Company during the year ended 31 December 2020.

#### PURCHASE. SALE OR REDEMPTION OF THE COMPANY'S LISTED SECURITIES

During the year ended 31 December 2020, the Company repurchased a total of 2,939,000 Shares at prices ranging from HK\$10.12 to HK\$11.50 on the Stock Exchange at an aggregate consideration of HK\$32,388,460. Such share repurchase was made for the enhancement of Shareholders' value. Details of the share repurchase are as follows:

	Number of Shares ——	Price paid per Share				
Month	repurchased	Highest HK\$	Lowest HK\$	Aggregate consideration HK\$		
June 2020	900,000	10.40	10.12	9,276,460		
July 2020	2,039,000	11.50	10.98	23,112,000		
Total	2,939,000			32,388,460		

All 2,939,000 Shares repurchased were subsequently cancelled. Save as disclosed above, neither the Company nor any of its subsidiaries purchased, sold or redeemed any of the Company's listed securities during the year ended 31 December 2020.

#### COMPLIANCE WITH THE CG CODE

The Company has applied the principles and code provisions as set out in the CG Code. During the year ended 31 December 2020, the Company has complied with the code provisions as set out in the CG Code.

#### **AUDITOR**

The Financial Statements of the Group for the year ended 31 December 2020 have been audited by PricewaterhouseCoopers, certified public accountants and registered PIE auditor.

PricewaterhouseCoopers shall retire and being eligible, offer itself for re-appointment, and a resolution to this effect shall be proposed at the forthcoming AGM.

#### **CLOSURE OF REGISTERS OF MEMBERS**

The Registers of Members will be closed from Friday, 21 May 2021 to Wednesday, 26 May 2021 and on Tuesday, 1 June 2021 during which periods no transfer of shares will be registered. In order to qualify for attending and voting at the forthcoming AGM, unregistered Shareholders shall lodge share transfer documents with the Company's Hong Kong branch share registrar and transfer office, Tricor Investor Services Limited, at Level 54, Hopewell Centre, 183 Queen's Road East, Hong Kong for registration before 4:30 p.m. on Thursday, 20 May 2021. In order to qualify for the proposed final dividend (subject to the approval by the Shareholders at the forthcoming AGM), unregistered holders of shares of the Company shall lodge share transfer documents with Tricor Investor Services Limited at the above mentioned address for registration before 4:30 p.m. on Monday, 31 May 2021.

By Order of the Board KUOK Khoon Hua Chairman

Hong Kong, 25 March 2021

# INDEPENDENT AUDITOR'S REPORT



羅兵咸永道

TO THE SHAREHOLDERS OF KERRY LOGISTICS NETWORK LIMITED

(incorporated in British Virgin Islands and continued into Bermuda as an exempted company with limited liability)

#### **OPINION**

#### WHAT WE HAVE AUDITED

The consolidated financial statements of Kerry Logistics Network Limited (the "Company") and its subsidiaries (the "Group") set out on pages 126 to 221, which comprise:

- the consolidated statement of financial position as at 31 December 2020;
- the consolidated income statement for the year then ended;
- the consolidated statement of comprehensive income for the year then ended;
- the consolidated statement of cash flows for the year then ended;
- the consolidated statement of changes in equity for the year then ended; and
- the notes to the consolidated financial statements, which include a summary of significant accounting policies.

#### **OUR OPINION**

In our opinion, the consolidated financial statements give a true and fair view of the consolidated financial position of the Group as at 31 December 2020, and of its consolidated financial performance and its consolidated cash flows for the year then ended in accordance with Hong Kong Financial Reporting Standards ("HKFRS") issued by the Hong Kong Institute of Certified Public Accountants ("HKICPA") and have been properly prepared in compliance with the disclosure requirements of the Hong Kong Companies Ordinance.

#### **BASIS FOR OPINION**

We conducted our audit in accordance with Hong Kong Standards on Auditing ("HKSAs") issued by the HKICPA. Our responsibilities under those standards are further described in the Auditor's Responsibilities for the Audit of the Consolidated Financial Statements section of our report.

We believe that the audit evidence we have obtained is sufficient and appropriate to provide a basis for our opinion.

PricewaterhouseCoopers, 22/F, Prince's Building, Central, Hong Kong T: (852) 2289 8888, F: (852) 2810 9888, www.pwchk.com

#### **INDEPENDENCE**

We are independent of the Group in accordance with the HKICPA's Code of Ethics for Professional Accountants ("the Code"), and we have fulfilled our other ethical responsibilities in accordance with the Code.

#### **KEY AUDIT MATTERS**

Key audit matters are those matters that, in our professional judgement, were of most significance in our audit of the consolidated financial statements of the current period. These matters were addressed in the context of our audit of the consolidated financial statements as a whole, and in forming our opinion thereon, and we do not provide a separate opinion on these matters.

Key audit matters identified in our audit are summarised as follows:

- Impairment assessment of the carrying value of goodwill
- Valuation of investment properties
- Impairment assessment of accounts receivable

#### **KEY AUDIT MATTER**

#### HOW OUR AUDIT ADDRESSED THE KEY AUDIT MATTER

### IMPAIRMENT ASSESSMENT OF THE CARRYING VALUE OF GOODWILL

### Refer to notes 2(g), 4(a)(III) and 13 to the consolidated financial statements

As at 31 December 2020, the Group had a carrying value of goodwill of HK\$4,021 million. Goodwill are subject to impairment assessment annually and when there is an indication of impairment.

Management considered there is no impairment of goodwill as at the year end based on the impairment assessments performed.

In carrying out the impairment assessment, significant estimates and judgements are involved in determining the recoverable amounts of cash generating units ("CGUs"), which are based on value-in-use calculations or fair value less costs of disposal. The value-in-use calculations take into consideration the cash flow projections of respective CGUs based on financial budgets approved by management and a number of estimates and assumptions made by management, including revenue growth rates and profit margins used in the cash flow projections and the discount rates applied to bring the future cash flows back to their present values. The fair value less costs of disposal requires the selection of appropriate available market information by management.

The impairment assessment of the carrying value of goodwill is our area of focus as significant estimates and judgements are involved in the determination of recoverable amounts.

We performed the following procedures in relation to management's assessment of impairment of goodwill:

 understood management's controls and processes for determining the recoverable amounts of CGUs and assessed the inherent risk of material misstatement by considering the degree of estimation uncertainty and the subjectivity involved in determining assumptions to be applied;

For the value-in-use calculations:

- agreed the input data used by management to supporting evidence such as actual results and financial budgets approved by management;
- compared the current year actual results with the prior year's financial forecasts to assess the reasonableness of management financial budgets;
- involved our internal valuation experts on certain selected CGUs to evaluate the valuation methodologies and assessed the reasonableness of the discount rates by benchmarking to other comparable companies in the same industry;
- assessed the reasonableness of key estimates and assumptions applied in the financial budgets including revenue growth rates and profit margins applied by management by comparing them with economic and industry forecasts; and
- performed sensitivity analyses on the key assumptions including growth rates and discount rates to consider reasonable possible changes on the recoverable amounts.

For fair value less costs of disposal:

 compared the fair value adopted by management in the fair value less costs of disposal to available market information, including the quoted share prices in active market.

Based on the procedures performed above, we considered that the key estimates and assumptions used in the impairment assessment by management are supported by the evidence obtained.

#### **KEY AUDIT MATTER**

#### HOW OUR AUDIT ADDRESSED THE KEY AUDIT MATTER

#### **VALUATION OF INVESTMENT PROPERTIES**

### Refer to notes 2(f), 4(a)(I) and 14 to the consolidated financial statements

As at 31 December 2020, the investment properties of the Group were carried at fair value at HK\$11,503 million with a revaluation gain of HK\$1,069 million recognised in the consolidated income statement for the year ended 31 December 2020.

Management engaged an independent external valuer to assist them in performing the valuation of investment properties using mainly the income approach to estimate the fair value of the Group's investment properties. The valuation involves significant estimates and assumptions including capitalisation rates and prevailing market rents used by the external valuer and management.

The valuation of investment properties is an area of our audit focus as the estimation of fair value is subject to estimation uncertainty and subjectivity.

We performed the following procedures in relation to the valuation of investment properties:

- understood management's controls and processes for determining the valuation of investment properties and assessed the inherent risk of material misstatement by considering the degree of estimation uncertainty and the subjectivity involved in determining assumptions to be applied;
- assessed the competence, capabilities and objectivity of management's external valuer;
- obtained the valuation reports and discussed with the external valuer the methodologies and key assumptions used;
- involved our internal valuation experts on certain selected investment properties to evaluate the methodologies used and assess reasonableness of the key assumptions used by the external valuer and management, particularly assessing the capitalisation rates and comparing prevailing market rents adopted by the valuer to the recent lettings of the underlying investment properties or other comparable properties; and
- tested, on a sample basis, the accuracy of the input data used by the external valuer by agreeing the input data such as rental income and lease terms to the relevant contracts and correspondences.

Based on the procedures performed above, we considered that the key assumptions used by management in the valuation of investment properties are supported by the evidence obtained.

#### **KEY AUDIT MATTER**

#### HOW OUR AUDIT ADDRESSED THE KEY AUDIT MATTER

### IMPAIRMENT ASSESSMENT OF ACCOUNTS RECEIVABLE

### Refer to notes 2(i)(IV), 4(a)(IX) and 22 to the consolidated financial statements

As at 31 December 2020, the Group had a carrying value of accounts receivable of HK\$9,831 million. A provision of HK\$293 million for accounts receivable has been made as at the year end.

In conducting the impairment assessment of accounts receivable, management applied the simplified approach to measure the lifetime expected loss allowance for accounts receivable of the Group. Management used judgement in making the assumptions about the risk of default and expected credit loss rate with reference to the historical loss rates, existing market conditions and forward-looking estimates on macroeconomic factors.

The impairment assessment of accounts receivable is our area of focus given it is subject to estimation uncertainties and the significant amount of the related balances.

We performed the following procedures in relation to the management assessment on the recoverability of accounts receivable:

- understood, evaluated and validated management's controls and processes over customer's credit controls and collection of accounts receivable, the assessment of recoverability and the estimation of provision for impairment for accounts receivable;
- obtained management's assessment on the provision of impairment of accounts receivable and assessed reasonableness of assumptions with reference to the historical loss rates, existing market conditions and forward-looking estimates on macroeconomic factors, and corroborated management's explanation to underlying documentations and external market data on market conditions:
- tested, on a sample basis, the accuracy of the ageing profile of accounts receivable at year end to invoices; and
- tested, on a sample basis, post-year end settlements of accounts receivable against cash receipts or other supporting documents.

Based on the procedures above, we considered that the key estimates and assumptions used by management in their impairment assessment of accounts receivable is supported by the evidence obtained.

#### OTHER INFORMATION

The directors of the Company are responsible for the other information. The other information comprises all of the information included in the annual report other than the consolidated financial statements and our auditor's report thereon.

Our opinion on the consolidated financial statements does not cover the other information and we do not express any form of assurance conclusion thereon.

In connection with our audit of the consolidated financial statements, our responsibility is to read the other information and, in doing so, consider whether the other information is materially inconsistent with the consolidated financial statements or our knowledge obtained in the audit or otherwise appears to be materially misstated.

If, based on the work we have performed, we conclude that there is a material misstatement of this other information, we are required to report that fact. We have nothing to report in this regard.

# RESPONSIBILITIES OF DIRECTORS AND THE AUDIT AND COMPLIANCE COMMITTEE FOR THE CONSOLIDATED FINANCIAL STATEMENTS

The directors of the Company are responsible for the preparation of the consolidated financial statements that give a true and fair view in accordance with HKFRS issued by the HKICPA and the disclosure requirements of the Hong Kong Companies Ordinance, and for such internal control as the directors determine is necessary to enable the preparation of consolidated financial statements that are free from material misstatement, whether due to fraud or error.

In preparing the consolidated financial statements, the directors are responsible for assessing the Group's ability to continue as a going concern, disclosing, as applicable, matters related to going concern and using the going concern basis of accounting unless the directors either intend to liquidate the Group or to cease operations, or have no realistic alternative but to do so.

The Audit and Compliance Committee is responsible for overseeing the Group's financial reporting process.

# AUDITOR'S RESPONSIBILITIES FOR THE AUDIT OF THE CONSOLIDATED FINANCIAL STATEMENTS

Our objectives are to obtain reasonable assurance about whether the consolidated financial statements as a whole are free from material misstatement. whether due to fraud or error, and to issue an auditor's report that includes our opinion. We report our opinion solely to you, as a body, in accordance with Section 90 of the Companies Act 1981 of Bermuda and for no other purpose. We do not assume responsibility towards or accept liability to any other person for the contents of this report. Reasonable assurance is a high level of assurance, but is not a guarantee that an audit conducted in accordance with HKSAs will always detect a material misstatement when it exists. Misstatements can arise from fraud or error and are considered material if. individually or in the aggregate, they could reasonably be expected to influence the economic decisions of users taken on the basis of these consolidated financial statements.

#### AUDITOR'S RESPONSIBILITIES FOR THE AUDIT OF THE CONSOLIDATED FINANCIAL STATEMENTS (CONTINUED)

As part of an audit in accordance with HKSAs, we exercise professional judgement and maintain professional scepticism throughout the audit. We also:

- Identify and assess the risks of material misstatement of the consolidated financial statements, whether due to fraud or error, design and perform audit procedures responsive to those risks, and obtain audit evidence that is sufficient and appropriate to provide a basis for our opinion. The risk of not detecting a material misstatement resulting from fraud is higher than for one resulting from error, as fraud may involve collusion, forgery, intentional omissions, misrepresentations, or the override of internal control.
- Obtain an understanding of internal control relevant to the audit in order to design audit procedures that are appropriate in the circumstances, but not for the purpose of expressing an opinion on the effectiveness of the Group's internal control.
- Evaluate the appropriateness of accounting policies used and the reasonableness of accounting estimates and related disclosures made by the directors.

- Conclude on the appropriateness of the directors' use of the going concern basis of accounting and, based on the audit evidence obtained, whether a material uncertainty exists related to events or conditions that may cast significant doubt on the Group's ability to continue as a going concern. If we conclude that a material uncertainty exists, we are required to draw attention in our auditor's report to the related disclosures in the consolidated financial statements or, if such disclosures are inadequate, to modify our opinion. Our conclusions are based on the audit evidence obtained up to the date of our auditor's report. However, future events or conditions may cause the Group to cease to continue as a going concern.
- Evaluate the overall presentation, structure and content of the consolidated financial statements, including the disclosures, and whether the consolidated financial statements represent the underlying transactions and events in a manner that achieves fair presentation.
- Obtain sufficient appropriate audit evidence regarding the financial information of the entities or business activities within the Group to express an opinion on the consolidated financial statements. We are responsible for the direction, supervision and performance of the group audit. We remain solely responsible for our audit opinion.

#### AUDITOR'S RESPONSIBILITIES FOR THE AUDIT OF THE CONSOLIDATED FINANCIAL STATEMENTS (CONTINUED)

We communicate with the Audit and Compliance Committee regarding, among other matters, the planned scope and timing of the audit and significant audit findings, including any significant deficiencies in internal control that we identify during our audit.

We also provide the Audit and Compliance Committee with a statement that we have complied with relevant ethical requirements regarding independence, and to communicate with them all relationships and other matters that may reasonably be thought to bear on our independence, and where applicable, actions taken to eliminate threats or safeguards applied.

From the matters communicated with the Audit and Compliance Committee, we determine those matters that were of most significance in the audit of the consolidated financial statements of the current period and are therefore the key audit matters. We describe these matters in our auditor's report unless law or regulation precludes public disclosure about the matter or when, in extremely rare circumstances, we determine that a matter should not be communicated in our report because the adverse consequences of doing so would reasonably be expected to outweigh the public interest benefits of such communication.

The engagement partner on the audit resulting in this independent auditor's report is Cho Kin Lun.

PricewaterhouseCoopers Certified Public Accountants

Hong Kong, 25 March 2021

# STATEMENT OF ACCOUNTS

### **CONSOLIDATED INCOME STATEMENT**

For the year ended 31 December 2020

	Note	<b>2020</b> HK\$'000	<b>2019</b> HK\$'000
Revenue	5	53,360,540	41,139,102
Direct operating expenses	7	(47,187,538)	(35,736,601)
Gross profit		6,173,002	5,402,501
Other income and net gains	6	257,573	199,801
Administrative expenses	7	(3,072,541)	(2,841,723)
Operating profit before gain on disposal of warehouses and fair value change of investment properties		3,358,034	2,760,579
Gain on disposal of warehouses	37(c)	-	1,957,540
Change in fair value of investment properties	14	1,069,162	482,873
Operating profit		4,427,196	5,200,992
Finance costs	8	(303,095)	(358,171)
Share of results of associates and joint ventures	17(b)	118,164	85,530
Profit before taxation		4,242,265	4,928,351
Taxation	9	(772,746)	(588,951)
Profit for the year		3,469,519	4,339,400
Profit attributable to:			
Company's shareholders		2,895,757	3,788,323
Non-controlling interests		573,762	551,077
		3,469,519	4,339,400
Earnings per share	11		
- Basic		HK\$1.63	HK\$2.21
- Diluted		HK\$1.63	HK\$2.21

# CONSOLIDATED STATEMENT OF COMPREHENSIVE INCOME

For the year ended 31 December 2020

	2020	2019
	HK\$'000	HK\$'000
Profit for the year	3,469,519	4,339,400
Other comprehensive income		
Items that will not be reclassified subsequently to consolidated income statement		
Defined benefit pension plans		
- Actuarial losses	(3,549)	(11,277)
- Deferred income tax	2,208	1,365
Fair value change on financial assets at fair value through other comprehensive income	(9,340)	15,785
Item that may be reclassified to consolidated income statement		
Net translation differences on foreign operations	665,366	117,031
Other comprehensive income for the year (net of tax)	654,685	122,904
Total comprehensive income for the year	4,124,204	4,462,304
Total comprehensive income attributable to:		
Company's shareholders	3,396,454	3,877,802
Non-controlling interests	727,750	584,502
	4,124,204	4,462,304

# CONSOLIDATED STATEMENT OF FINANCIAL POSITION

As at 31 December 2020

	Note	<b>2020</b> HK\$'000	2019
		HK\$UUU	HK\$'000
ASSETS AND LIABILITIES			
Non-current assets			
Intangible assets	13	4,771,897	4,764,904
Investment properties	14	11,503,215	10,308,139
Property, plant and equipment	16	11,693,226	11,343,539
Right-of-use assets	15	4,766,030	3,985,642
Associates and joint ventures	17	1,970,719	1,386,733
Financial assets at fair value through other comprehensive income	18	359,189	150,843
Investment in convertible bonds	19	5,875	191,789
Deferred taxation	30	98,476	73,878
		35,168,627	32,205,467
Current assets			
Financial assets at fair value through profit or loss	21	122,244	119,731
Investment in convertible bonds	19	347,507	349,194
Inventories	20	404,879	504,671
Accounts receivable, prepayments and deposits	22	12,358,582	10,148,966
Tax recoverable		10,205	24,849
Amounts due from fellow subsidiaries	23	3,017	5,223
Restricted and pledged bank deposits	24(a)	14,143	20,622
Cash and bank balances	24(b)	8,470,843	5,825,246
		21,731,420	16,998,502
Current liabilities			
Lease liabilities	15	1,012,901	961,585
Accounts payable, deposits received and accrued charges	25	9,269,189	7,387,785
Amounts due to fellow subsidiaries	23	4,366	9,788
Amounts due to related companies	23	23,757	28,729
Taxation		435,719	411,331
Short-term bank loans and current portion of long-term bank loans	29	3,941,835	1,947,820
Bankoverdrafts	24(b)	220,865	233,750
		14,908,632	10,980,788

	Note	2020	2019
		HK\$'000	HK\$'000
Non-current liabilities			
Loans from non-controlling interests	28	233,654	223,805
Long-term bank loans	29	5,069,439	6,173,790
Lease liabilities	15	3,178,122	2,545,880
Deferred taxation	30	744,467	656,212
Retirement benefit obligations	31	143,419	124,389
Other non-current liabilities	25	142,379	1,424,610
		9,511,480	11,148,686
ASSETS LESS LIABILITIES		32,479,935	27,074,495
EQUITY			
${\it Capital and reserves attributable\ to\ the\ Company's\ shareholders}$			
Share capital	26	898,600	858,102
Share premium and other reserves	27	4,158,329	2,992,215
Retained profits		22,430,563	20,325,662
		27,487,492	24,175,979
Put options written on non-controlling interests		(4,593)	(1,162,630)
		27,482,899	23,013,349
Non-controlling interests		4,997,036	4,061,146
TOTAL EQUITY		32,479,935	27,074,495

On behalf of the Board

KUOK Khoon Hua MA Wing Kai William

Director Director

# CONSOLIDATED STATEMENT OF CASH FLOWS

For the year ended 31 December 2020

	Note	2020	2019
		HK\$'000	HK\$'000
On writing out this			
Operating activities			
Net cash generated from operations	32(a)	5,218,164	4,051,842
Interest paid	8	(192,838)	(245,888)
Income tax paid		(699,142)	(602,220)
Net cash generated from operating activities		4,326,184	3,203,734
Investing activities			
Additions of property, plant and equipment	16	(1,266,276)	(1,681,392)
Additions of investment properties	14	(41,021)	(9,352)
Additions of right-of-use assets – leasehold land and land use rights		(32,299)	(23,071)
Reduction of capital of financial assets at fair value through other comprehensive income		345	-
Purchase of financial assets at fair value through other comprehensive income		(23,405)	(60,494)
$ Disposal \ of \ financial \ assets \ at \ fair \ value \ through \ other \ comprehensive \ income$		15,602	70,168
Purchase of financial assets at fair value through profit or loss		-	(3,188)
Disposal of financial assets at fair value through profit or loss		19,600	198,056
Proceeds from sale of property, plant and equipment		90,667	191,444
Proceeds from sale of subsidiaries, net of cash and cash equivalents disposed of	32(c)	90,610	3,650,628
Proceeds from sale of associates		3,743	20,154
Dividend income from financial assets at fair value through other comprehensive income		6,052	13,188
Dividends received from associates and joint ventures		169,770	75,958
Net decrease in balances with associates and joint ventures		3,525	96,266
Interest received		53,071	61,790
Acquisition of subsidiaries, net of cash and cash equivalent acquired	32(b)	(126,777)	(637,845)
Acquisition of associates and joint ventures		(550,860)	(4,208)
Increase in investments in an associate and joint ventures		_	(37,595)
Capital reduction in investments in associates and joint ventures		_	7,017
Decrease/(increase) in restricted and pledged bank deposits		6,479	(474)
Net cash (used in)/from investing activities		(1,581,174)	1,927,050

	Note	<b>2020</b> HK\$'000	<b>2019</b> HK\$'000
Financing activities			
Repayment of bank loans		(6,120,234)	(9,317,330)
Drawdown of bank loans		6,833,566	7,859,013
Dividends of subsidiaries paid to non-controlling interests		(538,143)	(421,948)
Capital injection from non-controlling interests		95,795	33,497
Reduction of capital to non-controlling interests		(26,459)	(793)
Drawdown of loans from non-controlling interests		23,670	46,559
Repayments of loans from non-controlling interests		(12,229)	(509)
Payments of lease liabilities		(1,207,917)	(975,706)
Net cash consideration received from/(paid to) non-controlling interests without change of control	32(d)	1,417,989	(5,257)
Decrease in put options written on non-controlling interests		-	(8,171)
Dividends paid		(768,057)	(1,028,244)
Proceeds from exercise of pre-/post-IPO share option scheme allotments		78,679	117,644
Shares buy back		(32,505)	-
Net cash used in financing activities		(255,845)	(3,701,245)
Increase in cash and cash equivalents		2,489,165	1,429,539
Effect of exchange rate changes		169,317	49,084
Cash and cash equivalents at beginning of the year		5,591,496	4,112,873
Cash and cash equivalents at end of the year	24(b)	8,249,978	5,591,496

# CONSOLIDATED STATEMENT OF CHANGES IN EQUITY

898,600

3,962,825

195,504

22,002,829

427,734

(4,593)

27,482,899

4,997,036

32,479,935

For the year ended 31 December 2020

For the year ended 31 D	)ecemb	er 2020								
				Attributable to	shareholders	of the Compa	nv			
				7	0.10.10.10.10.10.10.10.10.10.10.10.10.10	<u> </u>	Put options			
	Note	Share capital HK\$'000	Share premium HK\$'000	Other reserves HK\$'000	Retained profits HK\$'000	Proposed final dividend HK\$'000	written on non- controlling interests HK\$000	Total HK\$'000	Non- controlling interests HK\$'000	Total equity HK\$'000
Balance at 1 January 2020		858,102	3,236,063	(243,848)	20,016,745	308,917	(1,162,630)	23,013,349	4,061,146	27,074,495
Profit for the year  Defined benefit pension plans		-	-	-	2,895,757	-	-	2,895,757	573,762	3,469,519
- Actuarial losses		-	-	-	(597)	-	-	(597)	(2,952)	(3,549)
- Deferred taxation		-	-	-	1,197	-	-	1,197	1,011	2,208
Net translation differences on foreign operations	27	-	-	504,736	-	-	-	504,736	160,630	665,366
Fair value change on financial assets at fair value through other comprehensive income	27	-	-	(4,639)	-	-	-	(4,639)	(4,701)	(9,340)
Total comprehensive income for the year		-	-	500,097	2,896,357	-	-	3,396,454	727,750	4,124,204
Dividends of subsidiaries paid to non-controlling interests		-	_	_			_		(538,143)	(538,143)
2019 final dividend paid		-	_	-	(14,000)	(308,917)	-	(322,917)	-	(322,917)
2020 interim dividend paid		-	-	-	(197,126)	-	-	(197,126)	-	(197,126)
2020 special dividend paid		-	-	-	(248,014)	-	-	(248,014)	-	(248,014)
2020 proposed final dividend		-	-	-	(427,734)	427,734	-	-	-	-
Transfers	27	-	-	26,494	(26,494)	-	-	-	-	-
Acquisition of subsidiaries	33	-	-	-	-	-	-	-	2,330	2,330
Disposal of subsidiaries		-	-	-	-	-	-	-	(32,908)	(32,908)
Disposal of financial assets at fair value through other comprehensive income		-	-	-	2,911	-	-	2,911	2,949	5,860
Capital injection from non-controlling interests		-	-	-	-	-	-	-	95,795	95,795
Reduction of capital to non-controlling interest		-	-	-	-	-	-	-	(26,459)	(26,459)
Changes in ownership of interests in subsidiaries without change of control	32(d)	38,223	673,102	(77,294)	-	-	1,130,000	1,764,031	704,576	2,468,607
Lapse of put options written on non- controlling Interests		-	-	-	-	-	28,037	28,037	-	28,037
Exercise of pre-IPO share option scheme allotment	27	3,193	69,545	(7,606)	-	-	-	65,132	-	65,132
Exercise of post-IPO share option scheme allotment	27	552	15,150	(2,155)	-	-	-	13,547	-	13,547
Share option lapsed	27	-	-	(184)	184	-	-	-	-	-
Shares buy back	27	(1,470)	(31,035)	-	-	-	-	(32,505)	-	(32,505)
Total transactions with owners		40,498	726,762	(60,745)	(910,273)	118,817	1,158,037	1,073,096	208,140	1,281,236

Balance at 31 December 2020

#### Attributable to shareholders of the Company

							Put options written on			
		CI.	CI.	0.1	B	Proposed	non-		Non-	<b>+</b>
	Note	Share capital	Share premium	Other reserves	Retained profits	final dividend	controlling interests	Total	controlling interests	Total equity
		HK\$'000	HK\$'000	HK\$'000	HK\$'000	HK\$'000	HK\$'000	HK\$'000	HK\$'000	HK\$'000
Balance at 1 January 2019		852,632	3,108,610	31,573	16,948,417	272,842	(1,170,801)	20,043,273	3,624,275	23,667,548
Profit for the year		-	-	-	3,788,323	-	-	3,788,323	551,077	4,339,400
Defined benefit pension plans										
- Actuarial losses		-	-	-	(6,587)	-	-	(6,587)	(4,690)	(11,277)
- Deferred taxation		-	-	-	678	-	-	678	687	1,365
Net translation differences on foreign operations	27	-	-	83,796	-	-	-	83,796	33,235	117,031
Fair value change on financial assets at fair value through other comprehensive income	27	_	_	11,592				11,592	4,193	15,785
	21	_		11,572				11,572	4,173	15,765
Total comprehensive income for the year		-	-	95,388	3,782,414	-	-	3,877,802	584,502	4,462,304
Dividends of subsidiaries paid to non-controlling interests		-	-	-	-	-	_	_	(421,948)	(421,948)
2018 final dividend paid		-	-	-	(1,112)	(272,842)	-	(273,954)	-	(273,954)
2019 interim dividend paid		-	-	-	(154,326)	-	-	(154,326)	-	(154,326)
2019 special dividend paid		-	-	-	(599,964)	-	-	(599,964)	-	(599,964)
2019 proposed final dividend		-	-	-	(308,917)	308,917	-	-	-	-
Transfers	27	-	-	(349,959)	349,959	-	-	-	-	-
Acquisition of subsidiaries		-	-	-	-	-	-	-	245,145	245,145
Capital injection from non-controlling interests		-	-	-	-	-	-	-	33,497	33,497
Reduction of capital to non-controlling interest		-	-	-	-	-	-	-	(793)	(793)
Changes in ownership of interests in subsidiaries without change of control		_	_	(5,297)	_	_	8,171	2,874	(3,532)	(658)
Exercise of pre-IPO share option scheme allotment	27	4,000	87,146	(9,546)	_	_	- 0,1,1	81,600	(0,502)	81,600
Exercise of post-IPO share	۷.	7,000	07,170	(7,540)				01,000		01,000
option scheme allotment	27	1,470	40,307	(5,733)	-	-	-	36,044	-	36,044
Share option lapsed	27	-	-	(274)	274	-	-	-	-	-
T ( 1) (2) (2)		F 470	407.450	(070.000)	(74.4.00.4)	0 / 075	0.474	(00770.0	(4.77.404)	/4 OFF OFT)
Total transactions with owners		5,470	127,453	(370,809)	(714,086)	36,075	8,171	(907,726)	(147,631)	(1,055,357)
Balance at 31 December 2019		858,102	3,236,063	(243,848)	20,016,745	308,917	(1,162,630)	23,013,349	4,061,146	27,074,495

# NOTES TO THE FINANCIAL STATEMENTS

#### 1 GENERAL INFORMATION

Kerry Logistics Network Limited was incorporated in the British Virgin Islands in 1991 and migrated to Bermuda to become an exempted company with limited liability in 2000. The address of its registered office is Victoria Place, 5th Floor, 31 Victoria Street, Hamilton HM 10. Bermuda.

The Company is an investment holding company and its subsidiaries are principally engaged in the provision of logistics, freight and warehouse leasing and operations services. The Company's shares are listed on The Stock Exchange of Hong Kong Limited.

Kerry Group Limited, a private company incorporated in the Cook Islands, is the ultimate holding company.

The consolidated financial statements are presented in thousands of Hong Kong dollars (HK\$'000), unless otherwise stated. These financial statements have been approved for issue by the Board of Directors on 25 March 2021.

### 2 SUMMARY OF SIGNIFICANT ACCOUNTING POLICIES

The significant accounting policies applied in the preparation of the consolidated financial statements are set out below. Except as described below, these policies have been consistently applied to all the years presented, unless otherwise stated.

#### (a) BASIS OF PREPARATION

The significant accounting policies applied in the preparation of the consolidated financial statements which are in accordance with HKFRS issued by HKICPA are set out below. The financial statements have been prepared under the historical cost convention, as modified by the revaluation of financial assets at fair value through other comprehensive income, financial assets at fair value through profit or loss, investment properties and put options written on non-controlling interests, which are carried at fair value.

The preparation of financial statements in conformity with HKFRS requires the use of certain critical accounting estimates. It also requires management to exercise its judgement in the process of applying the accounting policies of the Group. The areas involving a higher degree of judgement or complexity, or areas where assumptions and estimates are significant to the consolidated financial statements, are disclosed in note 4.

- (a) BASIS OF PREPARATION (CONTINUED)
- (I) ADOPTION OF NEW AMENDMENTS TO EXISTING STANDARDS

The Group has applied the accounting policy on "Government Grants" during the year ended 31 December 2020 as follows:

Grants from governments are recognised at fair value when there is a reasonable assurance that the grant will be received and that the Group will comply with all attached conditions.

Government grants relating to costs are deferred and recognised in the consolidated income statement over the period necessary to match them with costs that are intended to compensate and offset with related expenses.

The following new amendments to existing standards have been published that are effective for the Group's accounting period beginning on 1 January 2020:

 Amendments to HKAS 1 and HKAS 8, 'Presentation of Financial Statements'

- Amendments to HKFRS 3, 'Definition of Business'
- Amendments to HKFRS 7, HKFRS 9 and HKAS 39, 'Interest Rate Benchmark Reform'

The Group has early adopted amendments to HKFRS 16, "COVID-19-Related Rent Concessions" which is mandatory and effective for annual accounting period on or after 1 June 2020, and applied the practical expedient to recognise all its COVID-19-related rent concessions in the profit and loss, rather than to spread the impact over the remaining lease terms.

In the current year, the Group has applied, for the first time, the above new amendments to existing standards issued by the HKICPA. The adoption of the above amendments to existing standards had no material impact on the Group's accounting policies and did not require retrospective adjustments.

- (a) BASIS OF PREPARATION (CONTINUED)
- (II) NEW STANDARDS AND AMENDMENTS TO EXISTING STANDARDS WHICH ARE NOT YET EFFECTIVE

The following new standards and amendments to existing standards have been published and are mandatory for the Group's accounting periods beginning on or after 1 January 2021, but the Group has not early adopted them:

Applicable for accounting periods beginning on/after

Amendments to HKFRS 4, HKFRS 7, HKFRS 9, HKFRS 16 and HKAS 39, 'Interest Rate Benchmark Reform – Phase 2'	1 January 2021
Amendments to HKAS 1, 'Classification of Liabilities as Current or Non-current'	1 January 2022
Amendments to HKAS 16, 'Property, Plant and Equipment: Proceeds before Intended Use'	1 January 2022
Amendments to HKAS 37, 'Onerous Contracts – Cost of Fulfilling a Contract'	1 January 2022
Amendments to HKFRS 3, 'Reference to the Conceptual Framework'	1 January 2022
Annual Improvements to HKFRS Standards 2018–2020	1 January 2022
HKFRS 17, 'Insurance Contract'	1 January 2023
Amendments to HKAS 28 (2011) and HKFRS 10, 'Sales or Contribution of Assets between an Investor and its Associate or Joint Venture'	To be determined
Juli It Veriture	10 be determined

The Group will adopt the above new standards and amendments to existing standards as and when they become effective. None of the above is expected to have a significant effect on the consolidated financial statements of the Group.

#### (b) CONSOLIDATION

#### (I) SUBSIDIARIES

A subsidiary is an entity (including a structured entity) over which the Group has control. The Group controls an entity when the Group is exposed to, or has rights to, variable returns from its involvement with the entity and has the ability to affect those returns through its power over the entity. Subsidiaries are consolidated from the date on which control is transferred to the Group. They are deconsolidated from the date that control ceases.

The Group uses the acquisition method of accounting to account for business combinations. The consideration transferred for the acquisition of a subsidiary is the fair values of the assets transferred, the liabilities incurred and the equity interests issued by the Group. The consideration transferred includes the fair value of any asset or liability resulting from a contingent consideration arrangement. Acquisition related costs are expensed as incurred. Identifiable assets acquired and liabilities and contingent liabilities assumed in a business combination are measured initially at their fair values at the acquisition date. The Group recognises any non-controlling interest in the acquiree on an acquisition-by-acquisition basis. Noncontrolling interests in the acquiree that are present ownership interests and entitle their holders to a proportionate share of the entity's net assets in the event of liquidation are measured at either fair value or the present ownership interests' proportionate share in the acquiree's identifiable net assets. All other components of non-controlling interests are measured at their acquisition date fair value, unless another measurement basis is required by HKFRS.

#### (b) CONSOLIDATION (CONTINUED)

#### (I) SUBSIDIARIES (CONTINUED)

Investments in subsidiaries are accounted for at cost less impairment. Cost is adjusted to reflect changes in consideration arising from contingent consideration amendments. Cost also includes direct attributable costs of investment.

The excess of the consideration transferred, the amount of any non-controlling interest in the acquiree and the acquisition-date fair value of any previous equity interest in the acquiree over the fair value of the identifiable net assets acquired is recorded as goodwill. If this is less than the fair value of the net assets of the subsidiary acquired in the case of a bargain purchase, the difference is recognised directly in the consolidated income statement.

Intercompany transactions, balances and unrealised gains on transactions between Group companies are eliminated. Unrealised losses are also eliminated unless the transaction provides evidence of an impairment of the asset transferred. Accounting policies of subsidiaries have been changed where necessary to ensure consistency with the policies adopted by the Group.

In the Company's statement of financial position, the investments in subsidiaries are stated at cost less provision for impairment losses. The results of subsidiaries are accounted for by the Company on the basis of dividends received and receivable.

#### (II) TRANSACTIONS WITH NON-CONTROLLING **INTERESTS**

Transactions with non-controlling interests that do not result in a loss of control are accounted for as equity transactions - that is, as transactions with the owners of the subsidiary in their capacity as owners. The difference between fair value of any consideration paid and the relevant share acquired of the carrying amount of net assets of the subsidiary is recorded in equity. Gains or losses on disposals to non-controlling interests are also recorded in equity.

The potential cash payments related to put options issued by the Group over the equity of a subsidiary are accounted for as financial liabilities when such options may only be settled other than by exchange of a fixed amount of cash or another financial asset for a fixed number of shares in the subsidiary. The amount that may become payable under the option on exercise is initially recognised at fair value as a written put option liability with a corresponding charge directly to equity. A written put option liability is subsequently remeasured at fair value as a result of the change in the expected performance at each balance sheet date, with any resulting gain or loss recognised in the consolidated income statement. In the event that the option is expired or unexercised, the written put option liability is derecognised with a corresponding adjustment to equity.

137

#### (b) CONSOLIDATION (CONTINUED)

#### (III) PARTIAL DISPOSAL

When the Group ceases to have control or significant influence, any retained interest in the entity is re-measured to its fair value, with the change in carrying amount recognised in profit or loss. The fair value is the initial carrying amount for the purposes of subsequently accounting for the retained interest as an associate, joint venture or financial asset. In addition, any amounts previously recognised in other comprehensive income in respect of that entity are accounted for as if the Group had directly disposed of the related assets or liabilities. This may mean that amounts previously recognised in other comprehensive income are reclassified to profit or loss.

#### (c) ASSOCIATES

Associates are all entities over which the Group has significant influence but not control, generally accompanying a shareholding of between 20% and 50% of the voting rights or when significant influence is obtained by the Group through participation in the board of directors of the entity. Investments in associates are accounted for using the equity method of accounting and are initially recognised at cost. The Group's investments in associates include goodwill identified on acquisition, net of any accumulated impairment loss.

If the ownership interest in an associate is reduced but significant influence is retained, only a proportionate share of the amounts previously recognised in other comprehensive income are reclassified to profit or loss where appropriate.

The Group's share of its associates post-acquisition profits or losses is recognised in the consolidated income statement, and its share of post-acquisition movements in other comprehensive income is recognised in other comprehensive income. The cumulative post-acquisition movements are adjusted against the carrying amount of the investment. When the Group's share of losses in an associate equals or exceeds its interest in the associate, including any other unsecured receivables, the Group does not recognise further losses, unless it has incurred obligations or made payments on behalf of the associate.

The Group determines at each reporting date whether there is any objective evidence that the investment in the associate is impaired. If this is the case, the Group calculates the amount of impairment as the difference between the recoverable amount of the associate and its carrying value and recognises the impairment loss in the income statement.

Unrealised gains on transactions between the Group and its associates are eliminated to the extent of the Group's interest in the associates. Unrealised losses are also eliminated unless the transaction provides evidence of an impairment of the asset transferred. Accounting policies of associates have been changed where necessary to ensure consistency with the policies adopted by the Group.

Dilution gains and losses arising in investments in associates are recognised in the consolidated income statement.

#### (d) FOREIGN CURRENCY TRANSLATION

#### (I) FUNCTIONAL AND PRESENTATION CURRENCY

Items included in the financial statements of each of the Group's entities are measured using the currency of the primary economic environment in which the entity operates (the "functional currency"). The financial statements are presented in Hong Kong dollars (HK\$), which are the Company's functional and the Group's presentation currency.

#### (II) TRANSACTIONS AND BALANCES

Foreign currency transactions are translated into the functional currency using the exchange rates prevailing at the dates of the transactions or valuation where items are re-measured. Foreign exchange gains and losses resulting from the settlement of such transactions and from the translation at year-end exchange rates of monetary assets and liabilities denominated in foreign currencies are recognised in the consolidated income statement.

Changes in the fair value of monetary securities denominated in foreign currency classified as available-for-sale are analysed between translation differences resulting from changes in the amortised cost of the security, and other changes in the carrying amount of the security. Translation differences related to changes in amortised cost are recognised in profit or loss and other changes in carrying amount are recognised in other comprehensive income.

Translation differences on non-monetary financial assets such as equities classified as available-for-sale are included in the other comprehensive income.

#### (III) GROUP COMPANIES

The results and financial position of all the Group entities (none of which has the currency of a hyperinflationary economy) that have a functional currency different from the presentation currency are translated into the presentation currency as follows:

- assets and liabilities for each statement of financial position of the Group's entities are translated at the closing rate at the end of the reporting period;
- income and expenses for each income statement of the Group's entities are translated at average exchange rates (unless this average is not a reasonable approximation of the cumulative effect of the rates prevailing on the transaction dates, in which case income and expenses are translated at the dates of the transactions); and
- all resulting exchange differences are recognised in other comprehensive income.

On consolidation, exchange differences arising from the translation of the net investment in foreign operations are taken to other comprehensive income. When a foreign operation is partially disposed of or sold, exchange differences that were recorded in equity are recognised in the consolidated income statement as part of the gain or loss on sale.

Goodwill and fair value adjustments arising on the acquisition of a foreign entity are treated as assets and liabilities of the foreign entity and translated at the closing rate.

#### (e) PROPERTY, PLANT AND EQUIPMENT

Construction in progress represents logistics centres and warehouses under construction and is stated at cost less impairment losses. It will be reclassified to the relevant property, plant and equipment category upon completion and depreciation begins when the relevant assets are available for use.

Properties comprise mainly warehouses and logistics centres (including leasehold land classified as right-of-use assets), staff quarters, freehold land and buildings and port facilities. All property, plant and equipment are stated at historical cost less aggregate depreciation and accumulated impairment losses. Historical cost includes expenditure that is directly attributable to the acquisition of the items.

Subsequent costs are included in the asset's carrying amount or recognised as a separate asset, as appropriate, only when it is probable that future economic benefits associated with the item will flow to the Group and the cost of the item can be measured reliably. The carrying amount of the replaced part is derecognised. All other repairs and maintenance costs are expensed in the consolidated income statement during the financial period in which they are incurred.

Depreciation of property, plant and equipment is calculated using the straight-line method to allocate their cost less their residual values over their estimated useful lives as follows:

Port facilities 2.5% to 3.6%

Properties Shorter of remaining lease term

of 20 to 50 years or useful lives

Leasehold improvements 5% to 33.33%

Warehouse operating equipment

5% to 25%

Motor vehicles, furniture.

fixtures and office equipment

5% to 50%

No amortisation is provided for freehold land.

The assets' residual values and useful lives are reviewed, and adjusted if appropriate, at the end of each reporting period.

An asset's carrying amount is written down immediately to its recoverable amount if the asset's carrying amount is greater than its estimated recoverable amount.

The gain or loss on disposal of all property, plant and equipment is the difference between the net sales proceeds and the carrying amount of the relevant assets and is recognised in the consolidated income statement.

#### (f) INVESTMENT PROPERTIES

Property that is held for long-term rental yields or for capital appreciation or both, and that is not occupied by the companies in the Group, is classified as investment property.

Investment property comprises land held under operating leases, warehouse and office held for long-term rental yields.

Land held under operating leases are classified and accounted for as investment property when the rest of the definition of investment property is met. The operating lease is accounted for as if it was a finance lease.

Investment property is measured initially at cost, including related transaction costs and borrowing costs.

After initial recognition, investment property is carried at fair value. Fair value is based on valuations carried out by professional valuer. Investment property that is being redeveloped for continuing use as investment property, or for which the market has become less active, continues to be measured at fair value.

The fair value of investment property reflects, among other things, rental income from current leases and assumptions about rental income from future leases in the light of current market conditions.

Subsequent expenditure is capitalised to the asset's carrying amount only when it is probable that future economic benefits associated with the item will flow to the Group and the cost of the item can be measured reliably. All other repairs and maintenance costs are expensed in the consolidated income statement during the financial period in which they are incurred.

Changes in fair values of investment property are recognised in the consolidated income statement. Investment properties are derecognised either when they have been disposed of or when the investment property is permanently withdrawn from use and no future economic benefit is expected from its disposal.

If an investment property becomes owner-occupied, it is reclassified as property, plant and equipment, except that the land portion is reclassified as right-of-use assets if it is operating lease in nature, and its fair value at the date of reclassification becomes its cost for accounting purposes.

If an item of owner-occupied property becomes an investment property because its use has changed, any increase from the carrying amount to the fair value of this item at the date of transfer is recognised in equity as a revaluation reserve of property, plant and equipment under HKAS 16, except any increase which reverses a previous impairment loss is recognised in the income statement. Any decrease in the carrying amount of the property is charged to the consolidated income statement. Upon the subsequent disposal of the investment property, any revaluation reserve balance of the property is transferred to retained profits and is shown as a movement in equity.

141

#### (g) INTANGIBLE ASSETS

#### (I) GOODWILL

Goodwill represents the excess of the cost of an acquisition over the fair value of the Group's share of the net identifiable assets of the acquired subsidiary or associate at the date of acquisition. Goodwill on acquisitions of subsidiaries is recognised separately as a non-current asset. Goodwill on acquisitions of associates is included in investments in associates and is tested for impairment as part of the overall balance. Separately recognised goodwill on acquisitions of subsidiaries is tested for impairment annually or more frequently if events or changes in circumstances indicate a potential impairment, and carried at cost less accumulated impairment losses. The carrying value of the CGU containing the goodwill is compared to the recoverable amount, which is the higher of value in use and the fair value less costs of disposal. Any impairment is recognised immediately and as expense and is not subsequently reversed. Gains and losses on the disposal of an entity include the carrying amount of goodwill relating to the entity sold.

Goodwill is allocated to cash-generating units for the purpose of impairment testing. The allocation is made to those cash-generating units or groups of cash-generating units that are expected to benefit from the business combination in which the goodwill arose.

#### (II) CUSTOMER RELATIONSHIPS

Customer relationships acquired in a business combination are recognised at fair value at the acquisition date. The customer relationships have a finite useful life and are carried at cost less accumulated amortisation. Amortisation is calculated using the straight-line method to allocate its cost over the expected life of the customer relationships, which range from five to ten years.

#### (III) NON-COMPETE AGREEMENTS

Non-compete agreements acquired in a business combination are recognised at fair value at the acquisition date. The non-compete agreements have a finite useful life and are carried at cost less accumulated amortisation. Amortisation is calculated using the straight-line method to allocate its cost over the term of the agreements, which range from three to ten years.

#### (IV) TRADEMARKS

Separately acquired trademarks are shown at historical cost. Trademarks acquired in a business combination are recognised at fair value at the acquisition date. Trademarks have a finite useful life and are carried at cost less accumulated amortisation. Amortisation is calculated using the straight-line method to allocate the cost of trademarks over their estimated useful lives of five to eight years.

# (h) IMPAIRMENT OF INVESTMENTS IN SUBSIDIARIES AND NON-FINANCIAL ASSETS

Assets that have an indefinite useful life - for example, goodwill or intangible assets not ready to use - are not subject to amortisation and are tested annually for impairment. Assets are reviewed for impairment whenever events or changes in circumstances indicate that the carrying amount may not be recoverable. An impairment loss is recognised for the amount by which the asset's carrying amount exceeds its recoverable amount. The recoverable amount is the higher of an asset's fair value less costs of disposal and value in use. For the purposes of assessing impairment, assets are grouped at the lowest levels for which there are separately identifiable cash flows (cash-generating unit). Non-financial assets other than goodwill that suffered an impairment are reviewed for possible reversal of the impairment at each reporting date.

Impairment testing of the investments in subsidiaries is required upon receiving dividends from these investments if the dividend exceeds the total comprehensive income of the subsidiary in the year the dividend is declared or if the carrying amount of the investment in the separate financial statements exceeds the carrying amount in the consolidated financial statements of the investee's net assets including goodwill.

#### (i) FINANCIAL ASSETS

### (I) CLASSIFICATION

The Group classifies its financial assets in the following measurement categories:

- those to be measured subsequently at fair value (either through OCI or through profit or loss), and
- those to be measured at amortised cost.

The classification depends on the entity's business model for managing the financial assets and the contractual terms of the cash flows.

For assets measured at fair value, gains and losses will either be recorded in profit or loss or OCI. For investments in equity instruments that are not held for trading, this will depend on whether the Group has made an irrevocable election at the time of initial recognition to account for the equity investment at fair value through other comprehensive income (FVOCI).

The Group reclassifies debt investments when and only when its business model for managing those assets change.

#### (II) RECOGNITION AND DERECOGNITION

Regular way purchases and sales of financial assets are recognised on trade-date, the date on which the group commits to purchase or sell the asset. Financial assets are derecognised when the rights to receive cash flows from the financial assets have expired or have been transferred and the group has transferred substantially all the risks and rewards of ownership.

### (i) FINANCIAL ASSETS (CONTINUED)

### (III) MEASUREMENT

At initial recognition, the Group measures a financial asset at its fair value plus, in the case of a financial asset not at fair value through profit or loss (FVPL), transaction costs that are directly attributable to the acquisition of the financial asset. Transaction costs of financial assets carried at FVPL are expensed in profit or loss.

Financial assets with embedded derivatives are considered in their entirety when determining whether their cash flows are solely payment of principal and interest.

#### **DEBT INSTRUMENTS**

Subsequent measurement of debt instruments depends on the group's business model for managing the asset and the cash flow characteristics of the asset. There are three measurement categories into which the group classifies its debt instruments:

Amortised cost: Assets that are held for collection
 of contractual cash flows where those cash
 flows represent solely payments of principal and
 interest are measured at amortised cost. Interest
 income from these financial assets is included in
 finance income using the effective interest rate
 method. Any gain or loss arising on derecognition
 is recognised directly in profit or loss and
 presented in other gains/(losses) together with
 foreign exchange gains and losses. Impairment
 losses are recognised in the consolidated income
 statement.

- FVOCI: Assets that are held for collection of contractual cash flows and for selling the financial assets, where the assets' cash flows represent solely payments of principal and interest, are measured at FVOCI. Movements in the carrying amount are taken through OCI, except for the recognition of impairment gains or losses, interest income and foreign exchange gains and losses which are recognised in profit or loss. When the financial asset is derecognised, the cumulative gain or loss previously recognised in OCI is reclassified from equity to profit or loss and recognised in other gains/(losses). Interest income from these financial assets is included in finance income using the effective interest rate method. Foreign exchange gains and losses are presented in other gains/(losses) and impairment expenses are recognised in the consolidated income statement.
- FVPL: Assets that do not meet the criteria for amortised cost or FVOCI are measured at FVPL. A gain or loss on a debt investment that is subsequently measured at FVPL is recognised in profit or loss and presented net within other gains/(losses) in the period in which it arises.

Investment in convertible bonds are required to be held as fair value through profit or loss under HKFRS 9.

### (i) FINANCIAL ASSETS (CONTINUED)

### (III) MEASUREMENT (CONTINUED)

### **EQUITY INSTRUMENTS**

The Group subsequently measures all equity investments at fair value. Where the Group's management has elected to present fair value gains and losses on equity investments in OCI, there is no subsequent reclassification of fair value gains and losses to profit or loss following the derecognition of the investment. Dividends from such investments continue to be recognised in profit or loss as other income when the Group's right to receive payments is established.

Changes in the fair value of financial assets at FVPL are recognised in other gains/(losses) in the statement of profit or loss as applicable. Impairment losses (and reversal of impairment losses) on equity investments measured at FVOCI are not reported separately from other changes in fair value.

#### (IV) IMPAIRMENT

The Group assesses on a forward looking basis the expected credit losses associated with its debt instruments carried at amortised cost and FVOCI. The impairment methodology applied depends on whether there has been a significant increase in credit risk.

For accounts receivable, the Group applies the simplified approach permitted by HKFRS 9, which requires expected lifetime losses to be recognised from initial recognition of the receivables, see note 2(k) for further details.

#### (i) INVENTORIES

Inventories of finished goods are stated at the lower of cost and net realisable value. Cost is determined using the first-in, first-out (FIFO) method. Net realisable value is the estimated selling price in the ordinary course of business, less applicable variable selling expenses.

### (k) ACCOUNTS RECEIVABLE

Accounts receivable are amounts due from customers for goods sold or services performed in the ordinary course of business. They are generally due for settlement within normal operating cycle and therefore are all classified as current.

Accounts receivable are recognised initially at the amount of consideration that is unconditional unless they contain significant financing components, when they are recognised at fair value. The Group holds the accounts receivable with the objective to collect the contractual cash flows and therefore measures them subsequently at amortised cost using the effective interest method. See note 2(i)(IV) for a description of the Group's impairment policies.

### (I) CASH AND CASH EQUIVALENTS

Cash and cash equivalents includes cash in hand, deposits held at call with banks, other short-term highly liquid investments with original maturities of three months or less, and bank overdrafts. Bank overdrafts are shown as a separate current liability in the consolidated statement of financial position.

Restricted and pledged bank deposits are not included in cash and cash equivalents.

### (m) ACCOUNTS PAYABLE

Accounts payable are obligations to pay for goods or services that have been acquired in the ordinary course of business from suppliers. Accounts payable are classified as current liabilities if payment is due within one year or less (or in the normal operating cycle of the business if longer). If not, they are presented as non-current liabilities.

Accounts payable are recognised initially at fair value and subsequently measured at amortised cost using the effective interest method.

### (n) BORROWINGS

Borrowings are recognised initially at fair value, net of transaction costs incurred. Borrowings are subsequently stated at amortised cost; any difference between the proceeds (net of transaction costs) and the redemption value is recognised in the consolidated income statement over the period of the borrowings using the effective interest method.

Borrowings are classified as current liabilities unless the Group has an unconditional right to defer settlement of the liability for at least 12 months after the end of the reporting period.

#### (o) CURRENT AND DEFERRED INCOME TAX

The current income tax charge is calculated on the basis of the tax laws enacted or substantively enacted at the end of the reporting period in the countries where the Company and its subsidiaries and associates operate and generate taxable income. Management periodically evaluates positions taken in tax returns with respect to situations in which applicable tax regulation is subject to interpretation and establishes provisions where appropriate on the basis of amounts expected to be paid to the tax authorities.

Deferred income tax is recognised, using the liability method, on temporary differences arising between the tax bases of assets and liabilities and their carrying amounts. However, deferred income tax is not accounted for if it arises from initial recognition of an asset or liability in a transaction other than a business combination that at the time of the transaction affects neither accounting nor taxable profit or loss. Deferred income tax is determined using tax rates (and laws) that have been enacted or substantively enacted by the end of the reporting period and are expected to apply when the related deferred income tax asset is realised or the deferred income tax liability is settled.

Deferred income tax assets are recognised to the extent that it is probable that future taxable profit will be available against which the temporary differences can be utilised.

Deferred income tax is provided on temporary difference arising on investments in subsidiaries and associates, except for deferred income tax liability where the timing of the reversal of the temporary difference is controlled by the Group and it is probable that the temporary difference will not reverse in the foreseeable future.

Deferred income tax assets and liabilities are offset when there is a legally enforceable right to offset current tax assets against current tax liabilities and when the deferred income taxes assets and liabilities relate to income taxes levied by the same taxation authority.

### (p) PROVISIONS

Provisions are recognised when the Group has a present legal or constructive obligation as a result of past events; it is probable that an outflow of resources will be required to settle the obligation; and the amount has been reliably estimated. Provisions are not recognised for future operating losses.

Where there are a number of similar obligations, the likelihood that an outflow will be required in settlement is determined by considering the class of obligations as a whole. A provision is recognised even if the likelihood of an outflow with respect to any one item included in the same class of obligations may be small.

Provisions are measured at the present value of the expenditures expected to be required to settle the obligation using a pre-tax rate that reflects current market assessments of the time value of money and the risks specific to the obligation. The increase in the provision due to passage of time is recognised as interest expense.

### (q) FINANCIAL GUARANTEES

A financial guarantee contract is a contract that requires the issuer to make specified payments to reimburse the holder for a loss it incurs because a specified debtor fails to make payments when due, in accordance with the original or modified terms of a debt instrument. The Group does not recognise liabilities for financial guarantees at inception, but perform a liability adequacy test at each reporting date by comparing its carrying amount of the net liability regarding the financial guarantee with its present legal or constructive obligation amount. If the carrying amount of the net liability is less than its present legal or constructive obligation amount, the entire difference is recognised in the consolidated income statement immediately.

#### (r) LEASES

### (I) THE GROUP IS THE LESSEE

Leases are recognised as a right-of-use asset and a corresponding liability at the date at which the leased asset is available for use by the Group.

Assets and liabilities arising from a lease are initially measured on a present value basis. Lease liabilities include the net present value of the following lease payments:

- fixed payments (including in-substance fixed payments), less any lease incentives receivable
- variable lease payment that are based on an index or a rate, initially measured using the index or rate as at the commencement date
- amounts expected to be payable by the Group under residual value guarantees
- the exercise price of a purchase option if the Group is reasonably certain to exercise that option, and
- payments of penalties for terminating the lease, if the lease term reflects the Group exercising that option.

- (r) LEASES (CONTINUED)
- (I) THE GROUP IS THE LESSEE (CONTINUED)

Lease payments to be made under reasonably certain extension options are also included in the measurement of the liability.

The lease payments are discounted using the interest rate implicit in the lease. If that rate cannot be readily determined, which is generally the case for leases in the Group, the lessee's incremental borrowing rate is used, being the rate that the individual lessee would have to pay to borrow the funds necessary to obtain an asset of similar value to the right-of-use asset in a similar economic environment with similar terms, security and conditions.

To determine the incremental borrowing rate, the Group:

- where possible, uses recent third-party financing received by the individual lessee as a starting point, adjusted to reflect changes in financing conditions since third party financing was received; and
- makes adjustments specific to the lease, eg term, country, currency and security.

The Group is exposed to potential future increases in variable lease payments based on an index or rate, which are not included in the lease liability until they take effect. When adjustments to lease payments based on an index or rate take effect, the lease liability is reassessed and adjusted against the right-of-use asset.

Lease payments are allocated between principal and finance cost. The finance cost is charged to profit or loss over the lease period so as to produce a constant periodic rate of interest on the remaining balance of the liability for each period.

Right-of-use assets are measured at cost comprising the following:

- the amount of the initial measurement of lease liability
- any lease payments made at or before the commencement date less any lease incentives received
- any initial direct costs, and
- restoration costs.

### (r) LEASES (CONTINUED)

### (I) THE GROUP IS THE LESSEE (CONTINUED)

Right-of-use assets are generally depreciated over the shorter of the asset's useful life and the lease term on a straight-line basis. If the Group is reasonably certain to exercise a purchase option, the right-of-use asset is depreciated over the underlying asset's useful life.

Payments associated with short-term leases of equipment and vehicles and all leases of low-value assets are recognised on a straight-line basis as an expense in profit or loss. Short-term leases are leases with a lease term of 12 months or less.

### (II) THE GROUP IS THE LESSOR

Lease income from operating leases where the Group is a lessor is recognised in income on a straight-line basis over the lease term (note 14). Initial direct costs incurred in obtaining an operating lease are added to the carrying amount of the underlying asset and recognised as expense over the lease term on the same basis as lease income. The respective leased assets are included in the consolidated statement of financial position based on their nature.

#### (s) EMPLOYEE BENEFITS

#### (I) EMPLOYEE LEAVE ENTITLEMENTS

Employee entitlements to annual leave are recognised when they accrue to employees. A provision is made for the estimated liability for annual leave as a result of services rendered by employees up to the end of the reporting period.

Employee entitlements to sick leave and maternity leave are not recognised until the time of leave.

#### (II) DEFINED CONTRIBUTION PLAN

A defined contribution plan is a pension plan which the Group pays contributions to publicly or privately administered pension insurance plans on a mandatory, contractual or voluntary basis. The Group has no further payment obligations once the contributions have been paid. The contributions are recognised as employee benefit expenses when they are due. Prepaid contributions are recognised as an asset to the extent that a cash refund or a reduction in the future payments is available.

### (s) EMPLOYEE BENEFITS (CONTINUED)

#### (III) DEFINED BENEFIT PLAN

A defined benefit plan is a pension plan that is not a defined contribution plan. Typically defined benefit plans define an amount of pension benefit that an employee will receive on retirement, usually dependent on one or more factors such as age, years of service and compensation.

The liability recognised in the consolidated statement of financial position in respect of defined benefit pension plans is the present value of the defined benefit obligation at the end of the reporting period less the fair value of plan assets. The defined benefit obligation is calculated annually by independent actuaries using the projected unit credit method. When there is significant change to the plan and key assumptions, the defined benefit obligation will be recalculated by independent actuaries. The present value of the defined benefit obligation is determined by discounting the estimated future cash outflows using government bonds yield that are denominated in the currency in which the benefits will be paid, and that have terms to maturity approximating to the terms of the related pension obligation.

Remeasurements arising from experience adjustments and changes in actuarial assumptions are charged or credited to other comprehensive income and immediately recognised in retained profits in the year in which they arise.

The current service cost of the defined benefit plan, recognised in the income statement in employee benefit expense, except where included in the cost of an asset, reflects the increase in the defined benefit obligation results from employee service in the current year, benefit changes, curtailments and settlements.

Past-service costs are recognised immediately in income statements.

The net interest cost is calculated by applying the discount rate to the net balance of the defined benefit obligation and the fair value of plan assets. This cost is included in employee benefit expense in the income statement.

### (IV) SHARE-BASED COMPENSATION

KPL operates an equity-settled, share-based compensation plan. Prior to the Global Offering, the fair value of the employee services received by the Group in exchange for the grant of the options is recharged by KPL and is recognised as an expense in the consolidated income statement of the Group.

Pursuant to the Global Offering, the Group has outstanding options granted under its pre-IPO share option schemes. The fair value of the employee services received in exchange for the grant of the options is recognised as an expense. The total amount to be expensed over the vesting period is determined by reference to the fair value of the options granted, excluding the impact of any service and non-market performance vesting conditions (for example, profitability and sales growth targets). Non-market vesting conditions are included in assumptions about the number of options that are expected to vest. At the end of each reporting period, the Group revises its estimates of the number of options that are expected to vest. It recognises the impact of the revision of original estimates, if any, in the consolidated income statement with a corresponding adjustment to equity.

When the options are exercised, the Company issues new shares, the proceeds received net of any directly attributable transaction costs are credited to share capital (nominal value) and share premium.

### (s) EMPLOYEE BENEFITS (CONTINUED)

#### (V) TERMINATION BENEFITS

Termination benefits are payable when employment is terminated by the Group before the normal retirement date, or whenever an employee accepts voluntary redundancy in exchange for these benefits. The Group recognises termination benefits at the earlier of the following dates: (a) when the Group can no longer withdraw the offer of those benefits; and (b) when the entity recognises costs for a restructuring that is within the scope of HKAS 37 and involves the payment of termination benefits. In the case of an offer made to encourage voluntary redundancy, the termination benefits are measured based on the number of employees expected to accept the offer. Benefits falling due more than 12 months after the end of the reporting period are discounted to present value.

#### (VI) BONUS PLANS

The Group recognises a liability and an expense for bonuses when the Group has a present legal or constructive obligation as a result of services rendered by employees and a reliable estimate of such obligation can be made.

#### (t) REVENUE RECOGNITION

Revenues are recognised when or as the control of the good or service is transferred to the customer. Depending on the terms of the contract and the laws that apply to the contract, control of the good or service may be transferred over time or at a point in time.

Control of the good or service is transferred over time if the Group's performance:

- provides all of the benefits received and consumed simultaneously by the customer;
- creates or enhances an asset that the customer controls as the Group performs; or
- does not create an asset with an alternative use to the Group and the Group has an enforceable right to payment for performance completed to date.

If control of the asset transfers over time, revenue is recognised over the period of the contract by reference to the progress towards complete satisfaction of that performance obligation. Otherwise, revenue is recognised at a point in time when the customer obtains control of the asset.

The progress towards complete satisfaction of the performance obligation is measured based on one of the following methods that best depict the Group's performance in satisfying the performance obligation:

- direct measurements of the value transferred by the Group to the customer; or
- the Group's efforts or inputs to the satisfaction of the performance obligation relative to the total expected efforts or inputs.

151

### (t) REVENUE RECOGNITION (CONTINUED)

Incremental costs incurred to obtain a contract, if recoverable, are capitalised as contract assets and subsequently amortised when the related revenue is recognised.

### LOGISTICS AND FREIGHT FORWARDING SERVICES

The Group provides logistics services, including freight forwarding services. Revenue from providing services is recognised in the accounting period in which the services are rendered.

Revenue is recognised over time when the Group transfers control of the services over time, based on the actual service provided to the end of the reporting period as a proportion of the total services to be provided, because the customer receives and uses the benefits simultaneously.

### GENERAL STORAGE AND OTHER ANCILLARY SERVICES

The Group provides general storage and other ancillary services to customers. Revenue from leased storage is recognised when general storage and other ancillary services are rendered according to the terms of the respective contracts.

#### SALES OF GOODS

Sales are recognised when control of the products has transferred, being when the products are delivered to the customer, the customer has full discretion over the channel and there is no unfulfilled obligation that could affect the customer's acceptance of the products.

Delivery occurs when the products have been shipped to the specific location, the risks of obsolescence and loss have been transferred to the customer, and either the customer has accepted the products in accordance with the sales contract or the Group has objective evidence that all criteria for acceptance have been satisfied.

Revenue from these sales is recognised based on the price specified in the contract. No element of financing is deemed present as the sales are made with the credit policies, which is consistent with market practice.

A receivable is recognised when the goods are delivered as this is the point in time that the consideration is unconditional because only the passage of time is required before the payment is due.

#### (u) DIRECT OPERATING EXPENSES

Direct operating expenses mainly represent the freight and transportation costs and direct labour costs directly attributable to the business operations of the Group, and are charged to the income statement in the year in which they are incurred.

#### (v) BORROWING COSTS

Borrowing costs are accounted for on the accrual basis and charged to the consolidated income statement in the year in which they are incurred, except for costs related to funding of construction or acquisition of qualifying assets which are capitalised as part of the cost of that asset during the construction period and up to the date of completion of construction. Qualifying assets are assets that necessarily take a substantial period of time to get ready for their intended use or sale.

#### (w) EARNINGS PER SHARE

### (I) BASIC EARNINGS PER SHARE

Basic earnings per share is calculated by dividing:

- the profit attributable to owners of the company, excluding any costs of servicing equity other than ordinary shares
- by the weighted average number of ordinary shares outstanding during the financial year, adjusted for bonus elements in ordinary shares issued during the year and excluding treasury shares.

#### (II) DILUTED EARNINGS PER SHARE

Diluted earnings per share adjusts the figures used in the determination of basic earnings per share to take into account:

- the after-income tax effect of interest and other financing costs associated with dilutive potential ordinary shares, and
- the weighted average number of additional ordinary shares that would have been outstanding assuming the conversion of all dilutive potential ordinary shares.

#### (x) DIVIDEND INCOME

Dividends are received from financial assets measured at fair value through profit or loss (FVPL) and at fair value through other comprehensive income (FVOCI). Dividends are recognised as other income in profit or loss when the right to receive payment is established. This applies even if they are paid out of pre-acquisition profits, unless the dividend clearly represents a recovery of part of the cost of an investment. In this case, the dividend is recognised in OCI if it relates to an investment measured at FVOCI. However, the investment may need to be tested for impairment as a consequence.

# (y) CONTINGENT LIABILITIES AND CONTINGENT ASSETS

A contingent liability is a possible obligation that arises from past events and whose existence will only be confirmed by the occurrence or non-occurrence of one or more uncertain future events not wholly within the control of the Group. It can also be a present obligation arising from past events that is not recognised because it is not probable that outflow of economic resource will be required or the amount of obligation cannot be measured reliably.

A contingent liability is not recognised but is disclosed in the notes to the financial statements. When a change in the probability of an outflow occurs so that outflow is probable and the amount can be reliably estimated, it will then be recognised as a provision.

153

# (y) CONTINGENT LIABILITIES AND CONTINGENT ASSETS (CONTINUED)

A contingent asset is a possible asset that arises from past events and whose existence will be confirmed only by the occurrence or non-occurrence of one or more uncertain events not wholly within the control of the Group.

Contingent assets are not recognised but are disclosed in the notes to the consolidated financial statements when an inflow of economic benefits is probable. When inflow is virtually certain, an asset is recognised.

### (z) SEGMENT REPORTING

Operating segments are reported in a manner consistent with the internal reporting provided to the chief operating decision-maker. The chief operating decision-maker, who is responsible for allocating resources and assessing performance of the operating segments, has been identified as the executive directors that makes strategic decisions.

#### (aa) DIVIDEND DISTRIBUTION

Dividend distribution to the Company's shareholders is recognised as a liability in the Group's consolidated financial statements in the year in which the dividends are declared by the Directors in the case of interim dividends or approved by the Company's shareholders in the case of final dividends.

### (ab) GOVERNMENT GRANT

Grants from the government are recognised at their fair value where there is a reasonable assurance that the grant will be received and the group will comply with all attached conditions.

Government grants relating to costs are deferred and recognised in the profit or loss over the period necessary to match them with the costs that they are intended to compensate.

#### 3 FINANCIAL RISK MANAGEMENT

#### (a) FINANCIAL RISK FACTORS

The Group's major financial instruments include financial assets at fair value through other comprehensive income, financial assets at fair value through profit or loss, accounts and other receivables, cash and bank balances, restricted and pledged bank deposits, accounts payable, put options written on non-controlling interests, bank overdrafts, bank loans, balances with group companies and related companies, balances with associates and joint ventures and loans from non-controlling interests. Details of these financial instruments are disclosed in respective notes.

The Group's activities expose it to a variety of financial risks: market risk (including foreign exchange risk and interest rate risk), credit risk and liquidity risk. The Group's overall risk management programme focuses on the unpredictability of financial markets and seeks to minimise potential adverse effects on the Group's financial performance.

Risk management is carried out by the Group's management under the supervision of the Board of Directors. The Group's management identifies, evaluates and manages significant financial risks in the Group's individual operating units. The Board of Directors provides guidance for overall risk management.

### (a) FINANCIAL RISK FACTORS (CONTINUED)

#### (I) MARKET RISK

#### (i) FOREIGN EXCHANGE RISK

Foreign exchange risk arises when future commercial transactions or recognised assets or liabilities are denominated in a currency that is not the Group entities' functional currency.

The Group has certain investments in foreign operations, whose net assets are exposed to foreign exchange risk. At 31 December 2020, if major currencies such as Renminbi. Taiwan dollar and Euro. to which the Group had exposure had strengthened/ weakened by 5% (2019: 5%) against HK dollar with all variables held constant, there would have insignificant impact on the Group's profit for the year. Income in foreign currencies are generated from the Group's investments outside Hong Kong and cash in these foreign currencies are maintained in the relevant foreign currencies for operational needs. The Group ensures that its exposure to fluctuations in foreign exchange rates is minimised. Accordingly, no sensitivity analysis is performed as the impact would not be significant to the profit for the year. Management monitors foreign exchange exposure and will consider hedging significant foreign currency exposure by using appropriate financial instruments when the need arises.

The aggregate net foreign exchange losses recognised in profit or loss were HK\$25,919,000 (2019: HK\$3,432,000).

### (ii) INTEREST RATE RISK

The Group is primarily exposed to cash flow interest rate risk due to the fluctuation of the prevailing market interest rate on bank deposits and bank borrowings which carry prevailing market interest rates. The Group has not entered into any interest rate swap contracts to hedge the exposure as the Board of Directors consider the risk is not significant.

### Interest rate sensitivity

For the year ended 31 December 2020, if interest rates had increased/decreased by 25 basis points and all other variables were held constant, the profit of the Group would have decreased/increased by approximately HK\$20,178,000 (2019: HK\$16,212,000) resulting from the change in interest income on bank deposits and borrowing costs of bank borrowings.

### (II) CREDIT RISK

The carrying amounts of cash and bank balances, restricted and pledged bank deposits, accounts receivable and amounts due from associates, joint ventures and fellow subsidiaries and financial assets at fair value through profit or loss represent the Group's maximum exposure to credit risk in relation to financial assets.

### CREDIT RISK OF CASH AND BANK BALANCES, RESTRICTED AND PLEDGED BANK DEPOSITS

To manage this risk arising from cash and cash equivalents and restricted bank balances, they are mainly placed with banks with high credit rating. There has been no recent history of default in relation to these financial institutions. The expected credit loss is minimal.

- (a) FINANCIAL RISK FACTORS (CONTINUED)
- (II) CREDIT RISK (CONTINUED)
  - CREDIT RISK OF ACCOUNTS AND OTHER RECEIVABLES

For accounts receivable, there is no concentration of credit risk with respect to accounts receivable from third party customers as the Group has a large number of customers which are internationally dispersed. In order to minimise the credit risk, management of the Company has delegated a team in each business unit responsible for determination of credit limits, credit approvals and other monitoring procedures to ensure that follow-up action is taken to recover overdue debts. In addition, the Group has closely monitored the credit qualities and the collectability of these receivables at the end of each reporting period to ensure that adequate impairment losses are made. In this regard, the Directors of the Company consider that the expected credit risks of them are adequately covered.

To assess whether there is a significant increase in credit risk in accounts and other receivables, the Group compares the risk of a default occurring on the assets at the end of each reporting period with the risk of default at the date of initial recognition. It considers available, reasonable, supportive forward-looking information. Especially, the following indicators are incorporated:

 external credit rating of the counterparty (as far as available);

- actual or expected significant adverse changes in business, financial or economic conditions that are expected to cause a significant change to the counterparty's ability to meet its obligations;
- actual or expected significant changes in the operating results of the counterparty; and
- significant expected changes in the performance and behaviour of the counterparty, including changes in the payment status of the counterparty and changes in the operating results of the counterparty.

A default on accounts and other receivables is when the counterparty fails to make contractual payments when they fall due.

Accounts and other receivables are written off when there is no reasonable expectation of recovery.

The Group provides for credit losses against accounts receivable to customers by geographical location and the lifetime expected credit loss rate ranged from 0.9%-7.8%.

- (a) FINANCIAL RISK FACTORS (CONTINUED)
- (II) CREDIT RISK (CONTINUED)
  - CREDIT RISK OF AMOUNTS DUE FROM ASSOCIATES AND JOINT VENTURES AND FELLOW SUBSIDIARIES

The directors of the Company consider the probability of default upon initial recognition of asset and whether there has been significant increase in credit risk on an ongoing basis during the reporting period. To assess whether there is a significant increase in credit risk, the Group compares risk of a default occurring on the assets as at the reporting date with the risk of default as at the date of initial recognition. Especially the following indicators are incorporated:

- actual or expected significant adverse changes in business, financial economic conditions that are expected to cause a significant change to the counterparty's ability to meet its obligations;
- (2) actual or expected significant changes in the operating results of the counterparty;
- (3) significant changes in the expected performance and behaviour of the counterparty, including changes in the payment status of the counterparty.

Over the term of the financial assets, the Group accounts for its credit risk by appropriately providing for expected credit losses on a timely basis. In calculating the expected credit loss rates, the Group considers historical loss rates, and adjusts for forward looking macroeconomic data. In addition, the Group monitors the exposure to credit risk in respect of financial assistance provided to associates through exercising influence over their financial and operating policy decisions and reviewing their financial positions on a regular basis. No significant changes to estimation techniques or assumptions were made during the reporting period.

Based on historical experiences, amounts due from associates, joint ventures and fellow subsidiaries were settled within 12 months after upon maturity hence the expected credit loss is minimal.

### (a) FINANCIAL RISK FACTORS (CONTINUED)

### (III) LIQUIDITY RISK

Liquidity risk is the risk that the Group is unable to meet its current obligations when they fall due.

The Group measures and monitors its liquidity through the maintenance of prudent ratio regarding to the liquidity structure of the overall assets, liabilities, loans and commitments of the Group.

Prudent liquidity risk management implies maintaining sufficient cash, the availability of funding through an adequate amount of committed credit facilities and the ability to close out market positions. The Group aims to maintain flexibility in funding by keeping committed credit lines available.

The following tables detail the contractual maturity of the Group for financial liabilities. The tables have been drawn up based on the undiscounted cash flows of financial liabilities based on the earliest date on which the Group can be required to pay.

		Between	Between			
	Less than	1 and	3 and	Over		Carrying
	1 year	2 years	5 years	5 years	Total	amount
	HK\$'000	HK\$'000	HK\$'000	HK\$'000	HK\$'000	HK\$'000
At 31 December 2020						
Bank loans	4,078,274	2,624,054	2,553,496	-	9,255,824	9,011,274
Accounts payable, deposits received and accrued charges	9,269,189	-	-	-	9,269,189	9,269,189
Bank overdrafts	220,865	-	-	-	220,865	220,865
Loans from non-controlling interests	-	233,654	-	-	233,654	233,654
Amounts due to related companies	23,757	-	-	-	23,757	23,757
Lease liabilities	1,105,851	679,852	1,488,942	1,567,543	4,842,188	4,191,023
Other non-current liabilities	-	90,623	51,756	-	142,379	142,379
At 31 December 2019						
Bank loans	2,160,632	3,142,412	3,249,467	122,081	8,674,592	8,121,610
Accounts payable, deposits received and accrued charges	7,387,785	-	-	-	7,387,785	7,387,785
Bank overdrafts	233,750	-	-	-	233,750	233,750
Loans from non-controlling interests	-	223,805	-	-	223,805	223,805
Amounts due to related companies	28,729	-	-	-	28,729	28,729
Lease liabilities	1,070,557	814,214	890,270	1,253,555	4,028,596	3,507,465
Other non-current liabilities	-	1,259,232	165,378	-	1,424,610	1,424,610

#### (b) CAPITAL RISK MANAGEMENT

The Group manages its capital to ensure that entities in the Group will be able to continue as a going concern while maximising the return to shareholders through the optimisation of the loan and equity balance.

The Directors of the Company regularly monitor the capital structure, which consists of the equity attributable to the Company's shareholders as disclosed in the statement of financial position. The Directors of the Company could balance its overall capital structure through the payment of dividends, new share issues as well as the issue of new debt or the redemption of existing debt.

The Group monitors capital by maintaining prudent gearing ratio based on prevailing market environment and economic condition. This ratio is calculated as total bank loans and overdrafts, divided by equity attributable to the Company's shareholders excluding put option written on non-controlling interests.

The gearing ratios at 31 December 2020 and 2019 were as follows:

	2020 HK\$ million	2019 HK\$ million
Bank loans and overdrafts	9,232	8,355
Equity attributable to the Company's shareholders excluding put option written on non-controlling interests	27,487	24,176
Gearingratio	33.6%	34.6%

The Group's overall strategy remains unchanged throughout the year. The decrease was mainly attributable to the settlement of bank loans using the proceeds resolved from sale of subsidiaries.

#### (c) FAIR VALUE ESTIMATION

The table below analyses financial instruments carried at fair value by valuation method. The different levels have been defined as follows:

- Quoted prices (unadjusted) in active markets for identical assets or liabilities (level 1).
- Inputs other than quoted prices included within level 1 that are observable for the asset or liability, either directly (that is, as prices) or indirectly (that is, derived from prices) (level 2).
- Inputs for the asset or liability that are not based on observable market data (that is, unobservable inputs) (level 3).

### (c) FAIR VALUE ESTIMATION (CONTINUED)

The following table presents the Group's financial investments that are measured at fair value as at 31 December 2020 and 2019:

At 31 December 2020	Level 1 HK\$'000	<b>Level 2</b> HK\$'000	<b>Level 3</b> HK\$'000	Total HK\$'000
Assets				
Investment in convertible bonds	-	-	353,382	353,382
Financial assets at fair value through other comprehensive income	-	-	359,189	359,189
Financial assets at fair value through profit or loss	-	122,244	-	122,244
Total assets	-	122,244	712,571	834,815
Liability				
Put options written on non-controlling interests	-	-	4,186	4,186
	Level 1	Level 2	Level 3	Total
At 31 December 2019	HK\$'000	HK\$'000	HK\$'000	HK\$'000
Assets				
Investment in convertible bonds	-	-	540,983	540,983
Financial assets at fair value through other comprehensive income	-	-	150,843	150,843
Financial assets at fair value through profit or loss	-	119,731	-	119,731
Total assets	-	119,731	691,826	811,557
Liability				
Put options written on non-controlling interests				

There were no transfers between levels during the year (2019: nil).

### (c) FAIR VALUE ESTIMATION (CONTINUED)

#### LEVEL 3 FINANCIAL INSTRUMENTS

The following table presents the changes in level 3 instruments.

	Financial assets		Put options
	at fair value		written on
	through other	Investment in	non-
	comprehensive	convertible	controlling
Asat	income	bonds	interests
31 December 2020	HK\$'000	HK\$'000	HK\$'000
At beginning of year	150,843	540,983	1,163,848
Transfer#	182,445	(182,445)	-
Fair value adjustment	(9,340)	-	-
Additions	23,405	-	-
Disposals	(9,742)	-	-
Capital reduction	(345)	-	-
Exchange adjustment	21,923	(5,156)	63
Lapse of unexercised option	-	-	(29,725)
Extinguishment	-	-	(1,130,000)
At end of year	359,189	353,382	4,186

# On 11 March 2020, Kerry Logistics (China) Investment Limited, a wholly owned subsidiary of the Company, subscribed 1.62% shareholdings of Yimidida Supply Chain Group Co., Ltd. and redeemed its investment in convertible bond of UC Logistics Company Limited.

	Financial assets		Put options
	at fair value		written on
	through other	Investment in	non-
	comprehensive	convertible	controlling
Asat	income	bonds	interests
31 December 2019	HK\$'000	HK\$'000	HK\$'000
At beginning of year	118,185	543,762	1,171,600
Fair value adjustment	(183)	-	-
Additions	60,494	-	-
Disposals	(29,141)	-	-
Exchange adjustment	1,488	(2,779)	419
Settlement	-	-	(8,171)
At end of year	150,843	540,983	1,163,848

The Group's policy is to recognise transfers into and transfers out of fair value hierarchy levels as of the date of the event or change in circumstances that caused the transfer.

There were no changes in valuation techniques during the year (2019: nil).

#### VALUATION PROCESSES OF THE GROUP

The Group's finance department includes a team that performs the valuation of financial assets required for financial reporting purposes, including level 2 and level 3 fair values. Discussions of valuation processes and results are held between the management and the valuation team at each reporting date. Reasons for the fair value movements are explained during the discussions.

The following summarise the major methods and assumptions used in estimating the fair values of the significant assets and liabilities classified as level 2 and 3 and the valuation process for assets and liabilities classified as level 2 and 3.

#### INVESTMENT IN CONVERTIBLE BONDS

The Group established fair value of investment in convertible bonds by using discounted cash flow model and market approach. The unobservable inputs of the valuation include fair value of the equity interest, historical volatility and effective discount rate by reference to other investments that are substantially the same.

### FINANCIAL ASSETS AT FAIR VALUE THROUGH OTHER COMPREHENSIVE INCOME

The Group established fair value of unlisted financial assets at fair value through other comprehensive income by using valuation techniques. These include the use of recent arm's length transactions, reference to other instruments that are substantially the same, discounted cash flow analysis and option pricing models, making maximum use of market inputs and relying as little as possible on entity-specific inputs.

### (c) FAIR VALUE ESTIMATION (CONTINUED)

### FINANCIAL ASSETS AT FAIR VALUE THROUGH PROFIT OR LOSS

The Group established fair value of financial assets at fair value through profit or loss by using valuation techniques. These valuation techniques maximise the use of observable market data including quoted prices where available, and rely as little as possible on entity-specific estimates.

### FAIR VALUE OF FINANCIAL ASSETS AND LIABILITIES MEASURED AT AMORTISED COST

The fair value of the following financial assets and liabilities approximate their carrying amount as at 31 December 2020 and 2019:

- Accounts receivable, deposits, other receivables and amounts due from fellow subsidiaries, associates and joint ventures
- Cash and bank balances
- Accounts payable, accrued charges and amounts due to fellow subsidiaries and related companies
- Bank loans and overdrafts

# 4 CRITICAL ACCOUNTING ESTIMATES AND JUDGEMENTS

Estimates and judgements are continually evaluated and are based on historical experience and other factors, including expectations of future events that are believed to be reasonable under the circumstances.

# (a) CRITICAL ACCOUNTING ESTIMATES AND ASSUMPTIONS

The Group makes estimates and assumptions concerning the future. The resulting accounting estimates will, by definition, seldom equal the related actual results. The estimates and assumptions that have a significant risk of causing a material adjustment to the carrying amounts of assets and liabilities within the next financial period are discussed below.

# (I) ESTIMATE OF FAIR VALUE OF INVESTMENT PROPERTIES

The valuation of investment properties is performed in accordance with "The HKIS Valuation Standards on Properties (2017 Edition)" published by the Hong Kong Institute of Surveyors and the "International Valuation Standards" published by the International Valuation Standards Committee. The valuation is performed by qualified valuer by adopting the income approach of valuation by considering the capitalised rental income derived from the existing tenancies with due provision for any reversionary income potential of the property interests at appropriate capitalisation rates or wherever appropriate the direct comparison approach by making reference to comparable sales evidence as available in the relevant market subject to suitable adjustments between the subject properties and the comparable properties including but not limited to location, time, size, age and maintenance standard etc.

### (a) CRITICAL ACCOUNTING ESTIMATES AND ASSUMPTIONS (CONTINUED)

# (I) ESTIMATE OF FAIR VALUE OF INVESTMENT PROPERTIES (CONTINUED)

For certain investment properties in Vietnam, due to the specific nature and restricted use of the buildings and structures, and absence of relevant market evidence, the qualified valuer has valued the property interests by reference to the Depreciated Replacement Cost ("DRC"). DRC is based on an estimate of the market value for the existing use of the land (which is by reference to relevant land sales comparables subject to appropriate adjustments including but not limited to location, time, size etc.), plus the current gross replacement (reproduction) costs of the improvements, less allowances for physical deterioration and all relevant forms of obsolescence and optimisation. The values are subject to service potential of the entity from the use of assets as a whole. The fair values of the investment properties are determined based on the conditions as of 31 December 2020 and the impact of any non-adjusting subsequent events (if any) will be considered in the valuation of these properties in 2021.

#### (II) INCOME TAXES

The Group is subject to income taxes in numerous jurisdictions. Significant judgement is required in determining the worldwide provision for income taxes. There are many transactions and calculations for which the ultimate tax determination is uncertain. The Group recognises liabilities for anticipated tax issues based on estimates of whether additional taxes will be due. Where the final tax outcome of these matters is different from the amounts that were initially recorded, such differences will impact the current and deferred income tax assets and liabilities in the year in which such determination is made.

Deferred tax assets relating to certain temporary differences and tax losses are recognised when management considers it probable that future taxable profit will be available against which the temporary differences or tax losses can be utilised. The outcome of their actual utilisation may be different.

#### (III) ESTIMATED IMPAIRMENT OF GOODWILL

The Group tests whether goodwill (note 13) has suffered any impairment, in accordance with the accounting policy stated in note 2(g)(I). The recoverable amounts of cash-generating units have been determined based on value-in-use calculations or fair value less costs of disposal. These calculations require the use of estimates. The key assumptions and sensitivity test was disclosed in note 13. The recoverable amounts of the relevant cash generating units were determined based on the conditions as of 31 December 2020 and the impact of any non-adjusting subsequent events (if any) will be considered in the goodwill impairment test to be performed in 2021.

# (IV) USEFUL LIVES OF PROPERTY, PLANT AND EQUIPMENT

The Group's management determines the estimated useful lives and related depreciation charges for its property, plant and equipment. This estimate is based on the historical experience of the actual useful lives of the property, plant and equipment of similar nature and functions. Management will change the depreciation charge where useful lives are different from the previously estimated lives. It will also write-off or write down technically obsolete or non-strategic assets that have been abandoned or sold.

### (a) CRITICAL ACCOUNTING ESTIMATES AND ASSUMPTIONS (CONTINUED)

### (V) IMPAIRMENT OF NON-FINANCIAL ASSETS

Management regularly reviews whether there are any indications of impairment and will recognise an impairment loss if the carrying amount of an asset, including property, plant and equipment, right-of-use assets, is lower than its recoverable amount which is the greater of its fair value less costs of disposal or its value in use. In determining the value in use, management assesses the present value of the estimated future cash flows expected to arise from the continuing use of the asset and from its disposal at the end of its useful life. Estimates and judgements are applied in determining these future cash flows and the discount rate. Management estimates the future cash flows based on certain assumptions, such as market competition and development and the expected growth in business.

### (VI) IMPAIRMENT OF INTANGIBLE ASSETS WITH A DEFINITE USEFUL LIFE

Intangible assets that are subject to amortisation are reviewed for impairment whenever events or changes in circumstances indicate that the carrying amount may not be recoverable. An impairment loss is recognised for the amount by which the asset's carrying amount exceeds its recoverable amount. The recoverable amount is the higher of an asset's fair value less costs of disposal and value in use. Intangible assets other than goodwill that suffered an impairment are reviewed for possible reversal of the impairment at each reporting date.

### (VII) IMPAIRMENT OF ASSOCIATES AND JOINT VENTURES

The Group determines whether an investment in associates and joint ventures is impaired by evaluating the duration and extent to which the recoverable amount of the investment is less than its carrying amount. This evaluation is subject to changes in factors, such as industry and sector performance and operational cash flows.

#### (VIII) RETIREMENT BENEFIT OBLIGATIONS

The present value of the retirement benefit obligations depends on a number of factors that are determined on an actuarial basis using a number of assumptions. The assumptions used in determining the net cost or income for pensions include the discount rate and future salary. Any changes in these assumptions will impact the carrying amount of retirement benefit obligations.

The Group determines the appropriate discount rate at the end of each reporting period. This is the interest rate that should be used to determine the present value of estimated future cash outflows expected to be required to settle the defined benefit obligations. In determining the appropriate discount rate, the Group considers the interest rates of government bonds that are denominated in the currency in which the benefits will be paid, and that have terms to maturity approximating the terms of the related retirement benefit liability.

#### (IX) IMPAIRMENT OF ACCOUNTS RECEIVABLE

The provision for impairment of accounts receivable are based on assumptions about risk of default and expected loss rates. The Group uses judgement in making these assumptions and selecting the inputs to the impairment calculation, based on the Group's past history, existing market conditions as well as forward looking estimates at the end of each reporting period. Details of the key assumptions and inputs used are disclosed in note 3(a)(II).

### (b) CRITICAL JUDGEMENTS IN APPLYING THE GROUP'S ACCOUNTING POLICIES

# (I) DISTINCTION BETWEEN INVESTMENT PROPERTIES AND OWNER-OCCUPIED PROPERTIES

The Group determines whether a property qualifies as investment property. In making its judgement, the Group considers whether the property generates cash flows largely independently of the other assets. Owner-occupied properties generate cash flows that are attributable to the property and other assets used in the production or supply process.

Some properties comprise a portion that is held to earn rentals or for capital appreciation and another portion that is held for use in the supply of goods or services or for administrative purposes. If these portions can be sold separately (or leased out separately under a finance lease), the Group accounts for the portions separately. If the portions cannot be sold separately, the property is accounted for as investment property only if an insignificant portion is held for use in the supply of goods or services or for administrative purposes. Judgement is applied in determining whether ancillary services are so significant that a property does not qualify as investment property. The Group considers each property separately in making its judgement at the end of each reporting period.

# (II) CONTROL OF KERRY TJ LOGISTICS COMPANY LIMITED ("KERRY TJ")

The Group has obtained de facto control over Kerry TJ since mid 2010 and the Group's effective interest in Kerry TJ as at 31 December 2020 (49.67%) is accounted for and consolidated into the consolidated financial statements of the Group as a subsidiary. Key judgements adopted in concluding the Group has obtained de facto control in Kerry TJ are as follows:

- The Group has consistently and regularly held a majority of the voting rights exercised at Kerry TJ's board of directors meetings.
- The shareholding of other non-controlling interests is dispersed, no other single shareholder directly or indirectly controls more than the Group and the chance of all other shareholders getting together to vote against the Group is remote.

### (III) DETERMINATION OF THE LEASE TERM

In determining the lease term, management considers all facts and circumstances that create an economic incentive to exercise an extension option, or not exercise a termination option. Extension options (or periods after termination options) are only included in the lease term if the lease is reasonably certain to be extended (or not terminated).

165

- (b) CRITICAL JUDGEMENTS IN APPLYING THE GROUP'S ACCOUNTING POLICIES (CONTINUED)
- (III) DETERMINATION OF THE LEASE TERM (CONTINUED)

For leases of equipment, buildings and motor vehicles, the following factors are normally the most relevant:

- If there are significant penalties to terminate (or not extend), the Group is typically reasonably certain to extend (or not terminate).
- If any leasehold improvements are expected to have a significant remaining value, the Group is typically reasonably certain to extend (or not terminate).
- Otherwise, the Group considers other factors including historical lease durations and the costs and business disruption required to replace the leased asset.

Most extension options in offices and vehicles leases have not been included in the lease liability, because the group could replace the assets without significant cost or business disruption. The lease term is reassessed if an option is actually exercised (or not exercised) or the Group becomes obliged to exercise (or not exercise) it. The assessment of reasonable certainty is only revised if a significant event or a significant change in circumstances occurs, which affects this assessment, and that is within the control of the lessee.

### 5 PRINCIPAL ACTIVITIES AND SEGMENTAL ANALYSIS OF OPERATIONS

(a) Revenue recognised during the year is as follows:

	<b>2020</b> HK\$'000	<b>2019</b> HK\$'000
Integrated Logistics		
Logistics Operations	21,074,186	19,243,537
Hong Kong Warehouse	205,873	268,279
International Freight Forwarding	32,080,481	21,627,286
	53,360,540	41,139,102

(b) An analysis of the Group's financial results by operating segment and geographical area for the year ended 31 December 2020, together with comparative figures for the year ended 31 December 2019, as reclassified, is as follows:

		1.1	11. 2.2.		roi ule year end	led 31 December				
	Locistico	Integrated		anahaa	_ International freight forwarding		Elimination		Consolidation	
		perations	Hong Kong							
	<b>2020</b> HK\$'000	2019 HK\$'000 (reclassified)	<b>2020</b> HK\$'000	2019 HK\$'000 (reclassified)	<b>2020</b> HK\$'000	2019 HK\$'000 (reclassified)	<b>2020</b> HK\$'000	2019 HK\$'000 (reclassified)	<b>2020</b> HK\$'000	2019 HK\$'000 (reclassified)
Revenue Revenue Inter-segment revenue	21,074,186 831,276	19,243,537 462,335	205,873 472,142	268,279 474,868	32,080,481 8,445,560	21,627,286 5,408,118	- (9,748,978)	- (6,345,321)	53,360,540	41,139,102
	21,905,462	19,705,872	678,015	743,147	40,526,041	27,035,404	(9,748,978)	(6,345,321)	53,360,540	41,139,102
Revenue by geographical area: Hong Kong Mainland China Taiwan Asia Americas EMEA Oceania	5,170,327 6,026,436 3,269,940 7,316,913	4,680,000 4,498,186 3,012,174 7,373,764 - 141,748	678,015 - - - - - -	743,147 - - - - - -	3,217,698 15,385,592 657,729 5,966,747 8,934,107 5,693,773 670,395	2,074,387 8,877,845 449,984 4,506,107 5,938,156 4,794,372 394,553	(1,920,185) (4,424,867) (300,031) (2,480,150) (273,129) (318,060) (32,556)	(1,819,654) (2,585,910) (195,953) (1,063,081) (484,631) (167,647) (28,445)	7,145,855 16,987,161 3,627,638 10,803,510 8,660,978 5,375,713 759,685	5,677,880 10,790,121 3,266,205 10,816,790 5,453,525 4,626,725 507,856
	21,905,462	19,705,872	678,015	743,147	40,526,041	27,035,404	(9,748,978)	(6,345,321)	53,360,540	41,139,102
Segment profit by geographical area: Hong Kong Mainland China Taiwan Asia Americas EMEA Oceania	532,027 265,893 572,626 711,860	389,670 264,644 480,876 713,063 - - 46,053	487,091 - - - - - -	540,971 - - - - -	215,314 270,844 43,717 157,910 257,019 20,336 52,076	50,165 207,209 20,482 133,066 191,224 (1,679) 21,623	- - - - -	-	1,234,432 536,737 616,343 869,770 257,019 20,336 64,889	980,806 471,853 501,358 846,129 191,224 (1,679) 67,676
	2,095,219	1,894,306	487,091	540,971	1,017,216	622,090	-	-	3,599,526	3,057,367
Less: Unallocated administrative expenses <sup>#</sup>									(279,784)	(292,380)
Core operating profit Finance income Finance costs Share of results of associates and									3,319,742 38,292 (303,095) 118,164	2,764,987 40,720 (358,171)
joint ventures  Profit before taxation*  Taxation*									3,173,103 (770,883)	85,530 2,533,066 (605,417)
Profit for the year* Non-controlling interests*									2,402,220 (573,778)	1,927,649 (553,551)
Core net profit Change infair value of investment									1,828,442	1,374,098
properties									1,069,162	482,873
Deferred tax on change in fair value of investment properties  Less: Non-controlling interests' share of									(1,863)	16,466
after-tax change in fair value of investment properties Gain on disposal of warehouses Goodwill impairment									16 - -	2,474 1,957,540 (45,128)
Profit attributable to the Company's shareholders									2,895,757	3,788,323
Normalised profit attributable to the Company's shareholders**									2,895,757	1,830,783
Depreciation and amortisation	1,756,844	1,574,404	44,514	50,476	347,614	296,423			2,148,972	1,921,303

<sup>\*</sup> Excluding the change in fair value of investment properties and its related deferred tax, gain on disposal of warehouses and goodwill impairment

<sup>\*\*</sup> Excluding the gain on disposal of warehouses in Hong Kong in 2019

<sup>#</sup> Certain of the net gain from settlement of put options written on non-controlling interests was included in unallocated administrative expenses

### (c) DISAGGREGATION OF REVENUE

In the following table, revenue of the Group from contracts with customers is disaggregated by timing of satisfaction of performance obligations. The table also includes a reconciliation to the segment information in respect of revenue of the Group that is disclosed in the operating segment note.

		20	20			20:	19	
By operating segment	Revenue recognised at a point in time HK\$'000 (note)	Revenue recognised over time HK\$'000	Rental income HK\$'000	Total HK\$'000	Revenue recognised at a point in time HK\$'000	Revenue recognised over time HK\$'000	Rental income HK\$'000	Total HK\$'000
Revenue from contracts with customers								
Integrated logistics								
- Logistics operations	1,429,478	19,517,210	127,498	21,074,186	1,836,605	17,298,245	108,687	19,243,537
- Hong Kong warehouse	-	21,334	184,539	205,873	-	23,028	245,251	268,279
International freight forwarding	-	32,080,481	-	32,080,481	-	21,627,286	-	21,627,286
	1,429,478	51,619,025	312,037	53,360,540	1,836,605	38,948,559	353,938	41,139,102

	2020			2019				
By geographical area	Revenue recognised at a point in time HK\$000	Revenue recognised over time HK\$'000	Rental income HK\$'000	Total HK\$'000	Revenue recognised at a point in time HK\$000	Revenue recognised over time HK\$'000 (reclassified)	Rental income HK\$'000	Total HK\$'000 (reclassified)
Revenue from contracts with customers								
Hong Kong	1,394,235	5,566,479	185,141	7,145,855	1,800,381	3,631,333	246,166	5,677,880
Mainland China	2,965	16,880,240	103,956	16,987,161	3,341	10,705,404	81,376	10,790,121
Taiwan	7,611	3,620,027	-	3,627,638	32,883	3,233,322	-	3,266,205
Asia	24,667	10,755,903	22,940	10,803,510	-	10,790,394	26,396	10,816,790
Americas	-	8,660,978	-	8,660,978	-	5,453,525	-	5,453,525
EMEA	-	5,375,713	-	5,375,713	-	4,626,725	-	4,626,725
Oceania	-	759,685	-	759,685	-	507,856	-	507,856
	1,429,478	51,619,025	312,037	53,360,540	1,836,605	38,948,559	353,938	41,139,102

Note:

Revenue recognised at a point in time is represented by the revenue from sales of goods for the year.

(d) Management has determined the operating segments based on the reports reviewed by the executive directors. The executive directors assess the performance of the three principal activities of the Group, namely logistics operations, Hong Kong warehouse and international freight forwarding, in each geographical area.

Logistics operations segment derives revenue from provision of logistics services, warehouse leasing and sales of goods.

Hong Kong warehouse segment derives revenue from provision of warehouse leasing, general storage and other ancillary services.

International freight forwarding segment derives revenue primarily from provision of freight forwarding services.

Segment revenue and profit derived from geographical areas are based on the geographical location of the operation.

The executive directors assess the performance of the operating segments by geographical area based on segment profit. The executive directors also assess the performance of the Group based on core operating profit, which is the profit before taxation excluding interest income, finance costs, share of results of associates and joint ventures, and also core net profit, which is the profit attributable to the Company's shareholders before the after-tax effect of change in fair value of investment properties, gain on disposal of warehouses and goodwill impairment.

In August 2019, the Group acquired a majority interest in Turkey's ASAV Logistics Services Inc. to further expand its global network and further consolidate the Group's network and capabilities in the Europe, Middle East and Africa ("EMEA") Region.

For segment presentation purpose, EMEA is presented as an operating division for the current segmental analysis of operations.

Prior period corresponding segment information that is presented for comparative purpose has been reclassified from geographical areas previously presented as Asia, Europe and others to conform the reclassification of operations in Asia, EMEA and Oceania segments adopted in current year. The reclassifications have no impact on the profit for the current and comparative year nor on the assets and liabilities of the Group as at 31 December 2020 and 31 December 2019.

### (d) (CONTINUED)

An analysis of the Group's non-current assets by geographical area is as follows:

	Segment			
	non-current assets#			
	2020 20			
	HK\$'000	HK\$'000		
		(reclassified)		
Hong Kong	11,576,408	10,363,487		
Mainland China	6,873,735	6,121,817		
Taiwan	5,418,544	4,989,208		
Asia	8,189,365	7,688,488		
Americas	1,016,005	1,070,729		
EMEA	1,436,507	1,376,073		
Oceania	194,523	179,155		
	34,705,087	31,788,957		

Other than financial assets at fair value through other comprehensive income, investment in convertible bonds and deferred taxation.

# (e) UNSATISFIED PERFORMANCE OBLIGATIONS

For general storage and other ancillary services, the Group has elected the practical expedient for not to disclose the remaining performance obligations for these type of contracts. The majority of the general storage and ancillary contracts do not have a fixed term. The Group has a right to consideration from a customer in an amount that corresponds directly with the value to the customer of the entity's performance completed to date.

For logistics and freight forwarding services, they are rendered in short period of time and within a year and the Group has elected the practical expedient for not to disclose the remaining performance obligations at the end of respective periods.

### (f) ASSETS RECOGNISED FROM INCREMENTAL COSTS TO OBTAIN A CONTRACT

There was no significant incremental costs to obtain a contract for the year ended 31 December 2020 (2019: Nil).

### 6 OTHER INCOME AND NET GAINS

	2020	2019
	HK\$'000	HK\$'000
Interest income from banks	34,690	35,230
Interest income from associates	3,602	5,490
Interest income from convertible bonds	14,779	21,069
Dividend income from financial assets at fair value through other comprehensive income	6,052	13,188
(Loss)/gain on disposal of property, plant and equipment	(7,819)	76,135
Gain on disposal of financial asset at fair value through profit or loss	-	39,673
Loss on disposal of associates	(1,314)	(2,004)
Gain on disposal of subsidiaries	68,391	43,870
Fair value change of financial assets at fair		
value through profit or loss	21,192	12,278
Impairment of associates	-	(3,276)
Goodwill impairment	-	(41,852)
Net gain from settlement of		
put options written on non-controlling interest (note)	118,000	-
	257,573	199,801

#### Note:

On 31 March 2020, the Group has completed the acquisition of the remaining 49% of Apex, with the consideration of U\$\$176,132,511 (approximately HK\$1,372,432,000), which was settled by cash of approximately HK\$409,555,000 and the Company's shares of 76,445,430 at HK\$12.58 each. The net gain was resulted from the settlement of put options liabilities with equity instruments issued and measured at fair value.

#### 7 EXPENSES BY NATURE

Expenses included in direct operating expenses and administrative expenses are analysed as follows:

	<b>2020</b> HK\$'000	<b>2019</b> HK\$'000
Auditors' remuneration	33,426	29,035
Business tax and other taxes	11,096	10,764
Cost of goods sold	1,210,716	1,600,362
Freight and transportation costs	38,994,068	27,381,206
Depreciation of property, plant and equipment (note 16)	893,235	820,292
Depreciation of right-of-use assets (note 15)	1,116,654	965,603
Amortisation of intangible assets (note 13)	139,083	135,408
Provision for impairment of receivables (note 22)	102,781	93,785
Reversal of provision for impairment of receivables (note 22)	(6,316)	(3,176)
Rental expenses on land and buildings	282,171	341,081
Employee benefit expenses (note 12)	6,331,372	6,226,329

Government grants amounting to HK\$157,512,000 have been recognised and deducted in employee benefit expenses for the year ended 31 December 2020.

#### **8 FINANCE COSTS**

	2020	2019
	HK\$'000	HK\$'000
Interest expenses on bank loans and overdrafts	192,838	245,888
Interest expenses on lease liabilities (note 15)	110,257	112,283
	303,095	358,171

### 9 TAXATION

#### HONG KONG AND OVERSEAS PROFITS TAX

Hong Kong profits tax has been provided at the rate of 16.5% (2019: 16.5%) for the year ended 31 December 2020 on the estimated assessable profit for the year. Income tax on the overseas profits has been calculated on the estimated assessable profit for the year at the rates of taxation prevailing in the overseas countries in which the Group operates.

#### PRC ENTERPRISE INCOME TAX

PRC enterprise income tax has been provided at the rate of 25% (2019: 25%) on the estimated assessable profit for the year.

171

### 9 TAXATION (CONTINUED)

### WITHHOLDING TAX ON DISTRIBUTED/ UNDISTRIBUTED PROFITS

Withholding tax in the Group's subsidiaries, associates and joint ventures is levied on profit distribution upon declaration/remittance and in respect of the undistributed earnings for the year at the rates of taxation prevailing in Mainland China and overseas countries.

	2020	2019
	HK\$'000	HK\$'000
Hong Kong profits tax		
- Current	194,551	153,241
- Under provision in prior years	2,547	1,908
- Deferred	11,584	(3,229)
	208,682	151,920
Mainland China taxation		
- Current	127,027	81,770
- Under provision in prior years	2,216	939
- Deferred	10,134	9,892
	139,377	92,601
Overseas taxation		
- Current	408,095	373,633
- Over provision in prior years	(33,294)	(4,177)
- Deferred	49,886	(25,026)
	424,687	344,430
	772,746	588,951

The Group's share of associates' and joint ventures' taxation for the year ended 31 December 2020 is HK\$42,562,000 (2019: HK\$17,635,000) and included in the share of results of associates and joint ventures in the consolidated income statement.

The taxation on the Group's profit before taxation differs from the theoretical amount that would arise using the taxation rate of Hong Kong as follows:

	<b>2020</b> HK\$'000	<b>2019</b> HK\$'000
Profit before taxation	4,242,265	4,928,351
Less: Share of results of associates and joint ventures	(118,164)	(85,530)
	4,124,101	4,842,821
Calculated at Hong Kong profits tax rate of 16.5% (2019: 16.5%)	680,477	799,065
Tax effect of different taxation rates in other countries	109,285	77,955
Income not subject to taxation	(237,740)	(417,791)
Expenses not deductible in determining taxable profit	135,089	81,839
Tax losses not recognised	34,949	33,797
Utilisation of previously unrecognised tax losses	(2,142)	(1,752)
Over provision in prior years	(28,531)	(1,330)
Withholding tax on undistributed profits	81,359	17,168
Taxation charge	772,746	588,951

10 DIVIDENDS 2020 2019

A final dividend in respect of the year ended 31 December 2020 of 23.8 HK cents per share, amounting to a total dividend of HK\$427,734,000 is to be proposed at the annual general meeting on Wednesday, 26 May 2021. These financial statements do not reflect this dividend payable.

	<b>2020</b> HK\$'000	<b>2019</b> HK\$'000
Interim dividend paid of 11 HK cents (2019: 9 HK cents) per ordinary share	197,126	154,326
Special dividend paid of 13.8 HK cents (2019: 35 HK cents) per ordinary share	248,014	599,964
Proposed final dividend of 23.8 HK cents (2019: 18 HK cents) per ordinary share	427,734	308,917
	872,874	1,063,207

The proposed final dividend for the year ended 31 December 2020, as referred to above, is calculated on the basis of 1,797,200,042 ordinary shares in issue as at 31 December 2020, and at a final dividend of 23.8 HK cents per ordinary share. The actual amount of final dividend payable in respect of the year ended 31 December 2020 will be subject to the actual number of ordinary shares in issue on the record date 1 June 2021.

### 11 EARNINGS PER SHARE

#### **BASIC**

Basic earnings per share is calculated by dividing the profit attributable to the Company's shareholders by the adjusted weighted average number of ordinary shares in issue during the year.

Adjusted weighted average number of ordinary shares in issue	1,775,280,157	1,711,917,478
Profit attributable to the Company's shareholders (HK\$'000)	2,895,757	3,788,323
Basic earnings per share (HK\$)	1.63	2.21

#### DILUTED

Diluted earnings per share is calculated by dividing the profit attributable to the Company's shareholders by the weighted average number of shares outstanding for the effects of all dilutive potential shares.

	2020	2019
Adjusted weighted average number of ordinary shares in issue	1,775,280,157	1,711,917,478
Adjustment for share options	3,777,583	4,500,235
Weighted average number of shares for the purpose of calculating diluted earnings per share	1,779,057,740	1,716,417,713
Profit attributable to the Company's shareholders (HK\$'000)	2,895,757	3,788,323
Diluted earnings per share (HK\$)	1.63	2.21

### 12 EMPLOYEE BENEFIT EXPENSES

	2020	2019
	HK\$'000	HK\$'000
Staff costs, including directors' emoluments	6,037,341	5,877,004
Pension costs		
- defined contribution plans	280,274	341,018
- defined benefit plans (note 31(b))	13,757	8,307
	6,331,372	6,226,329

Out of the total employee benefit expenses for the year ended 31 December 2020 of HK\$6,331,372,000 (2019: HK\$6,226,329,000), HK\$4,229,291,000 (2019: HK\$4,294,357,000) was included in direct operating expenses.

### (a) DIRECTORS' EMOLUMENTS

The remuneration of the Directors for the year ended 31 December 2020, excluding share option benefits, is set out below:

					Estimating	Employer's	
					money value	contribution to	
			Discretionary	Housing	of other	a retirement	
Name of Director	Fees	Salary	bonuses (i)	allowance	benefits	benefit scheme	Total
	HK\$'000	HK\$'000	HK\$'000	HK\$'000	HK\$'000	HK\$'000	HK\$'000
KUOK Khoon Hua	1,762	-	5,000	-	-	-	6,762
MA Wing Kai William	-	6,060	20,144	-	-	120	26,324
CHEUNG Ping Chuen Vicky (appointment effective from 1 April 2020)	_	3,360	1,710	_	586		5,656
	-					-	
NG Kin Hang	-	2,592	2,129	368	100	120	5,309
TONG Shao Ming	460	-	-	-	-	-	460
KHOO Shulamite N K	475	-	-	-	-	-	475
WONG Yu Pok Marina	595	-	-	-	-	-	595
YEO Philip Liat Kok	445	-	-	-	-	-	445
ZHANG Yi Kevin	530	-	-	-	-	-	530

### (a) DIRECTORS' EMOLUMENTS (CONTINUED)

The remuneration of the Directors for the year ended 31 December 2019, excluding share option benefits, is set out below:

			Discretionary	Housing	Estimating money value of other	Employer's contribution to a retirement	
Name of Director	Fees	Salary	bonuses (i)	allowance	benefits	benefit scheme	Total
	HK\$'000	HK\$'000	HK\$'000	HK\$'000	HK\$'000	HK\$'000	HK\$'000
Yeo George Yong-boon (retirement effective from 31 May 2019)		1,750	5,000	125	_	8	6,883
	4.550	,	ŕ				,
Kuok Khoon Hua	1,550	-	5,000	-	-	-	6,550
Ma Wing Kai William	-	5,880	17,830	-	-	120	23,830
NG Kin Hang (appointment effective from 1 January 2019)	-	2,400	1,825	369	100	120	4,814
TONG Shao Ming (appointment effective from 1 June 2019)	275	-	-	-	-	-	275
CHIN Siu Wa Alfred (retirement effective from 31 May 2019)	185	-	-	-	-	-	185
Wong Yu Pok Marina	595	-	-	-	-	-	595
Wan Kam To (retirement effective from 31 May 2019)	211	-	-	-	-	-	211
Yeo Philip Liat Kok	419	-	-	-	-	-	419
KHOO Shulamite N K	465	-	-	-	-	-	465
ZHANG Yi Kevin	515	-	-	-	-	-	515

Note:

<sup>(</sup>i) Discretionary bonuses are determined based on the overall performance of the individual and the Group.

### (b) SENIOR MANAGEMENT'S EMOLUMENTS

The Group considers a team of ten (2019: eleven) senior executives who report to the Board of Directors as senior management. The emoluments of the ten (2019: eleven) individuals, excluding share option benefits, are as follows:

2020	2019
HK\$'000 F	HK\$'000

Salaries and other short-term benefits	66,406	59,037
SHOLETHIDEHEIRS	00,400	37,037

# (c) SHARE OPTIONS GRANTED BY KPL TO THE DIRECTORS OF THE COMPANY

Certain directors of the Company held share options of KPL during the year presented as follows:

During the year ended 31 December 2020, no KPL share was issued to director of the Company pursuant to exercise of the share options (2019: Nil).

As at 31 December 2020, certain directors held the following share options to acquire shares of KPL:

No. of share options held	Exercise price	Exercise period
250,000	HK\$35.45	31/10/2012-29/04/2022
250,000	HK\$35.45	31/10/2013-29/04/2022

As at 31 December 2019, certain directors held the following share options to acquire shares of KPL:

No. of share options held	Exercise price	Exercise period
250,000	HK\$35.45	31/10/2012-29/04/2022
250,000	HK\$35.45	31/10/2013-29/04/2022

The closing market price of the KPL shares as at 31 December 2020 was HK\$19.64 (2019: HK\$24.75).

# (d) SHARE OPTIONS GRANTED BY THE COMPANY TO THE DIRECTORS OF THE COMPANY

Certain directors of the Company held pre-IPO share options of the Company and post-IPO share options of the Company during the year presented as follows:

During the year ended 31 December 2020, 1,105,000 Shares were issued to directors of the Company pursuant to exercise of the share options (2019: 3,300,000 Shares).

As at 31 December 2020, certain directors held the following share options to acquire shares of the Company:

### No. of share

options held	Exercise price	Exercise period
Pre-IPO share options		
2,160,000	HK\$10.20	19/12/2013-01/12/2023
2,160,000	HK\$10.20	02/12/2014-01/12/2023
Post-IPO share options		
-	HK\$12.26	09/01/2015-08/01/2020
-	HK\$12.26	09/01/2016-08/01/2020

As at 31 December 2019, certain directors held the following share options to acquire shares of the Company:

No. of share options held	Exercise price	Exercise period
Pre-IPO share options		
2,160,000	HK\$10.20	19/12/2013-01/12/2023
2,160,000	HK\$10.20	02/12/2014-01/12/2023
Post-IPO share options		
600,000	HK\$12.26	09/01/2015-08/01/2020
600,000	HK\$12.26	09/01/2016-08/01/2020

# (d) SHARE OPTIONS GRANTED BY THE COMPANY TO THE DIRECTORS OF THE COMPANY (CONTINUED)

The closing market price of the Company's shares as at 31 December 2020 was HK\$17.04 (2019: HK\$13.38).

### (e) FIVE HIGHEST PAID INDIVIDUALS

The five individuals whose emoluments were the highest in the Group for the year ended 31 December 2020 included one Director (2019: one). The emoluments payable to the remaining four (2019: four) highest paid individuals during the years are as follows:

	2020	2019
	HK\$'000	HK\$'000
Basic salaries, housing allowances, share options, other allowances		
and benefits in kind	17,664	17,028
Discretionary bonuses	17,399	14,610
Pension contributions	278	278
	35,341	31,916

The emoluments fell within the following bands:

	Number of individuals	
	2020	2019
HK\$6,500,001-HK\$7,000,000	1	1
HK\$7,000,001 - HK\$7,500,000	-	-
HK\$7,500,001 - HK\$8,000,000	-	-
HK\$8,000,001-HK\$8,500,000	-	2
HK\$8,500,001-HK\$9,000,000	1	1
HK\$9,000,001 - HK\$9,500,000	1	-
HK\$10,000,001 - HK\$10,500,000	1	-
	4	4

# (f) REMUNERATION PAYABLE TO SENIOR MANAGEMENT

The remuneration payable to the senior management during the year fell within the following bands:

	Number of	
	individuals	
	2020	2019
HK\$1,000,001 - HK\$1,500,000	-	-
HK\$1,500,001 - HK\$2,000,000	-	-
HK\$2,000,001 - HK\$2,500,000	-	-
HK\$2,500,001 - HK\$3,000,000	-	-
HK\$3,000,001 - HK\$3,500,000	-	2
HK\$3,500,001 - HK\$4,000,000	1	3
HK\$4,000,001 - HK\$4,500,000	-	-
HK\$4,500,001 - HK\$5,000,000	2	1
HK\$5,000,001 - HK\$5,500,000	1	1
HK\$5,500,001 - HK\$6,000,000	-	-
HK\$6,000,001 - HK\$6,500,000	2	-
HK\$6,500,001 - HK\$7,000,000	1	1
HK\$7,000,001 - HK\$7,500,000	-	-
HK\$7,500,001 - HK\$8,000,000	-	-
HK\$8,000,001 - HK\$8,500,000	-	2
HK\$8,500,001 - HK\$9,000,000	1	1
HK\$9,000,001 - HK\$9,500,000	1	-
HK\$10,000,001 - HK\$10,500,000	1	-
	10	11

# **13 INTANGIBLE ASSETS**

	Goodwill	Customer relationships	Non-compete agreements	Trademarks	Total
	HK\$'000	HK\$'000	HK\$'000	HK\$'000	HK\$'000
	НКФООО	HK\$000	ПКФООО	HK\$000	HK\$000
At 1 January 2019	3,506,568	643,646	56,543	44,120	4,250,877
Acquisition of subsidiaries	429,016	253,947	22,813	-	705,776
Amortisation (note 7)	-	(105,237)	(17,873)	(12,298)	(135,408)
Impairment	(41,852)	-	-	-	(41,852)
Exchange adjustment	(12,668)	(1,637)	(218)	34	(14,489)
At 31 December 2019	3,881,064	790,719	61,265	31,856	4,764,904
At 31 December 2019					
Cost	4,043,527	1,176,617	135,658	89,914	5,445,716
Accumulated amortisation and impairment	(162,463)	(385,898)	(74,393)	(58,058)	(680,812)
	3,881,064	790,719	61,265	31,856	4,764,904
At 1 January 2020	3,881,064	790,719	61,265	31,856	4,764,904
Acquisition of subsidiaries (note 33)	60,705	-	-	-	60,705
Disposal of subsidiaries (note 32(c))	(5,520)	-	-	-	(5,520)
Amortisation (note 7)	-	(108,801)	(18,608)	(11,674)	(139,083)
Exchange adjustment	85,153	5,294	414	30	90,891
At 31 December 2020	4,021,402	687,212	43,071	20,212	4,771,897
At 31 December 2020					
Cost	4,183,865	1,195,725	139,383	90,879	5,609,852
Accumulated amortisation and impairment	(162,463)	(508,513)	(96,312)	(70,667)	(837,955)
	4,021,402	687,212	43,071	20,212	4,771,897

The amortisation of intangible assets was charged to direct operating expenses.

### 13 INTANGIBLE ASSETS (CONTINUED)

# IMPAIRMENT TESTS FOR GOODWILL

Goodwill is allocated to the Group's cash-generating units (CGUs) that are expected to benefit from business combination and impairment testing is performed annually on goodwill allocated to their operating segments and CGUs.

A segment-level summary of the goodwill allocation based on geographical regions is presented below:

	2020	2019
	HK\$'000	HK\$'000
		(reclassified)
Logistics operations		
Hong Kong	237,238	176,533
Mainland China	329,129	317,268
Taiwan	417,730	394,127
Asia	99,235	105,073
Oceania	10,586	9,707
	1,093,918	1,002,708
International freight forwarding		
Hong Kong	84,533	84,533
Mainland China	578,496	553,579
Taiwan	107,323	103,626
Asia	518,310	523,356
EMEA	874,039	841,281
Americas	745,746	754,047
Oceania	19,037	17,934
	2,927,484	2,878,356
	4,021,402	3,881,064

The recoverable amount of a CGU is determined based on higher of its fair value less costs of disposal and value-in-use calculations. The recoverable amounts of all CGUs were determined based on value-in-use calculation except for Taiwan which was determined based on fair value less costs of disposal with reference to the market share price of the subsidiary which is listed in Taiwan. The value-in-use calculations use cash flow projections based on financial budgets approved by management covering five years.

### KEY ASSUMPTIONS USED FOR VALUE-IN-USE CALCULATIONS

For the year ended 31 December 2020

# **LOGISTICS OPERATIONS**

	Hong Kong	Mainland China	Asia
Profit margin	8%-10%	2%-4%	2%-23%
Revenue growth rate	3%-5%	5%-8%	3%-9%
Discount rate	12%	12%	11%-16%

### 13 INTANGIBLE ASSETS (CONTINUED)

# KEY ASSUMPTIONS USED FOR VALUE-IN-USE CALCULATIONS (CONTINUED)

For the year ended 31 December 2020

# INTERNATIONAL FREIGHT FORWARDING

		Mainland			
	Hong Kong	China	Asia	EMEA	Americas
Profit margin	3%-10%	2%-4%	2%-11%	3%-4%	3%-5%
Revenue growth rate	5%-6%	5%-8%	5%-24%	6%-23%	3%-9%
Discountrate	12%	12%	11%-16%	10%-14%	10%-13%

For the year ended 31 December 2019

# LOGISTICS OPERATIONS

		Mainland		
	Hong Kong	China	Asia	
Profit margin	8%-10%	5%	3%-13%	
Revenue growth rate	3%	3%	2%-5%	
Discount rate	12%	12%	11%-18%	

# INTERNATIONAL FREIGHT FORWARDING

		Mainland			
	Hong Kong	China	Asia	EMEA	Americas
Profit margin	3%-10%	5%	3%-7%	2%-4%	2%-5%
Revenue growth rate	5%	4%	5%-7%	4%-26%	1%-14%
Discount rate	12%	12%	11%-16%	10%-13%	10%-13%

Management determined budgeted profit margins and revenue growth rates based on past performance and its expectations of the market development. The discount rates used are pre-tax and reflect specific risks relating to the relevant segments. Assuming revenue growth rate decreased by 50 basis points and discount rate increased by 50 basis points, no impairment charge would be required for the goodwill at 31 December 2020 (2019: impairment charge of HK\$12,985,000 would be required for goodwill in Asia).

# 14 INVESTMENT PROPERTIES

	<b>2020</b> HK\$'000	<b>2019</b> HK\$'000
At beginning of year	10,308,139	11,039,020
Additions	41,021	9,352
Change in fair value	1,069,162	482,873
Disposals of subsidiaries	-	(1,625,710)
Transfer	3,035	416,895
Exchange adjustment	81,858	(14,291)
At end of year	11,503,215	10,308,139

(a) Investment properties were valued by independent professional valuer, namely Cushman & Wakefield Limited as at 31 December 2020 and 31 December 2019, by mainly adopting the income approach of valuation. (b) The Group's investment properties at their net book values are analysed as follows:

	<b>2020</b> HK\$'000	<b>2019</b> HK\$'000
In Hong Kong, held on: Leases of between 10 to 50 years	9,726,080	8,623,350
Outside Hong Kong, held on: Leases of between 10 to 50 years	1,777,135	1,684,789
	11,503,215	10,308,139

As at 31 December 2020, investment properties amounting to HK\$286,114,000 (2019: HK\$295,514,000) were pledged as securities for bank loan facilities and bank overdrafts granted to the Group (note 35).

(c) As at 31 December 2020, rental income of HK\$312,037,000 (2019: HK\$353,938,000) and direct operating expenses of HK\$199,525,000 (2019: HK\$155,031,000) (from property that generated rental income) are recognised in profit and loss for investment properties.

### 14 INVESTMENT PROPERTIES (CONTINUED)

# (d) VALUATION OF INVESTMENT PROPERTIES

### FAIR VALUE MEASUREMENT USING SIGNIFICANT INPUTS

		Mainland		
	Hong Kong	China	Overseas	Total
	HK\$'000	HK\$'000	HK\$'000	HK\$'000
At 1 January 2019	9,686,800	861,448	490,772	11,039,020
Change in fair value	552,908	(58,267)	(11,768)	482,873
Additions	9,352	-	-	9,352
Disposals of subsidiaries	(1,625,710)	-	-	(1,625,710)
Transfer	-	416,895	-	416,895
Exchange adjustment	-	(15,669)	1,378	(14,291)
At 31 December 2019	8,623,350	1,204,407	480,382	10,308,139
At 1 January 2020	8,623,350	1,204,407	480,382	10,308,139
Change in fair value	1,061,709	7,428	25	1,069,162
Additions	41,021	-	-	41,021
Transfer	-	3,035	-	3,035
Exchange adjustment	-	79,181	2,677	81,858
At 31 December 2020	9,726,080	1,294,051	483,084	11,503,215

The Group measures its investment properties at fair value. The investment properties were revalued by Cushman & Wakefield Limited, an independent qualified valuer not connected with the Group, who holds a recognised relevant professional qualification and has recent experience in the locations and segments of the investment properties valued at 31 December 2020. For all investment properties, their current use equates to the highest and best use.

The Group's finance department includes a team that review the valuations performed by the independent valuer for financial reporting purposes. This team reports directly to the senior management and the Audit and Compliance Committee. Discussions of valuation processes and results are held between the management and valuer at least once every six months, in line with the Group's interim and annual reporting dates.

At each financial year end, the finance department:

- verifies all major inputs to the independent valuation report;
- assesses property valuations movements when compared to the prior year valuation report; and
- holds discussions with the independent valuer.

### 14 INVESTMENT PROPERTIES (CONTINUED)

# (d) VALUATION OF INVESTMENT PROPERTIES (CONTINUED)

# **VALUATION TECHNIQUES**

Fair value of investment properties in Hong Kong, Mainland China and overseas are generally derived using the income approach and wherever appropriate, by direct comparison approach. Income approach is based on the capitalisation of the net income and reversionary income potential by adopting appropriate capitalisation rates, which are derived from analysis of sale transactions and valuer's interpretation of prevailing investor requirements or expectations. The prevailing market rents adopted in the valuation have reference to recent lettings, within the subject properties and other comparable properties. Direct comparison approach is based on comparing the property to be valued directly with other comparable properties, which have recently transacted. Fair value of certain investment properties in Vietnam are generally derived using the depreciated replacement costs approach.

# SIGNIFICANT UNOBSERVABLE INPUTS USED TO DETERMINE FAIR VALUE

Capitalisation rates are estimated by valuer based on the risk profile of the investment properties being valued. The higher the rates, the lower the fair value.

Prevailing market rents are estimated based on recent lettings for Hong Kong, Mainland China and overseas investment properties, within the subject properties and other comparable properties. The lower the rents, the lower the fair value.

The capitalisation rates used are as follows:

	2020	2019
Capitalisation rate	5.3% - 7.3%	5.5% - 8.8%

The following tables show the (decrease)/increase of the fair value of the investment properties if the capitalisation rate was to increase or decrease by 10%.

	<b>2020</b> HK\$'000	<b>2019</b> HK\$'000
Decrease of capitalisation rate	Τ ΙΙ Ψ Ο Ο Ο	Τ ΙΙ Ψ Ο Ο Ο
by 10%	1,130,263	1,018,894
Increase of capitalisation rate by 10%	(913,413)	(801,003)

The following tables show the increase/(decrease) of the fair value of the investment properties if the reversionary income was to increase or decrease by 10%.

	2020	2019	
	HK\$'000	HK\$'000	
Decrease of reversionary income by 10%	(887,411)	(622,543)	
Increase of reversionary income by 10%	928,951	812,055	

### 14 INVESTMENT PROPERTIES (CONTINUED)

# (e) LEASING ARRANGEMENTS:

The Group leases various offices and warehouses to tenants under non-cancellable operating lease agreements with rentals receivable monthly. The lease terms are mainly between 1 year and 5 years, and the majority of lease agreements are renewable at the end of the lease period at market rates. No contingent rents were recognised during the year (2019: nil).

Minimum lease payments receivable on leases of investment properties are as follows:

	<b>2020</b> HK\$'000	<b>2019</b> HK\$'000
Land and buildings:		
Within one year	359,694	324,839
In the second to fifth year, inclusive	593,523	594,978
Over five years	127,437	139,990
	1,080,654	1,059,807

### 15 LEASES

As at 31 December 2020, leasehold land and land use rights amounting to HK\$84,040,000 (2019: HK\$87,137,000) were pledged as securities for bank loan facilities and bank overdrafts granted to the Group (note 35).

This note provides information for leases where the Group is a lessee.

# (I) AMOUNTS RECOGNISED IN THE CONSOLIDATED STATEMENT OF FINANCIAL POSITION

	2020	2019
	HK\$'000	HK\$'000
Right-of-use assets		
Leasehold land and land use rights	628,805	502,629
Equipment	41,015	40,664
Buildings	3,060,861	2,725,108
Motor vehicles	1,035,349	717,241
	4,766,030	3,985,642
Lease liabilities		
Current	1,012,901	961,585
Non-current	3,178,122	2,545,880
	4,191,023	3,507,465

Additions and reallocation to the right-of-use assets during the year were HK\$2,414,232,000 (2019: HK\$4,086,519,000) and HK\$93,333,000 (2019: HK\$514,926,000).

### 15 LEASES (CONTINUED)

# (II) AMOUNTS RECOGNISED IN THE CONSOLIDATED INCOME STATEMENT

The consolidated income statement shows the following amounts relating to leases:

	Note	2020	2019
		HK\$'000	HK\$'000
Depreciation charge of right-of-use assets			
Leasehold land and land use rights		10,051	10,526
Equipment		20,123	14,486
Buildings		834,500	687,716
Motor vehicles		251,980	252,875
	7	1,116,654	965,603
Interest expense (included in finance cost) Expense relating to short-term	8	110,257	112,283
leases (included in direct operating expenses and administrative expenses)		349,090	422,193

The total cash outflow for leases in 2020 was HK\$1,557,007,000 (2019: HK\$1,397,899,000).

# (III) THE GROUP'S LEASING ACTIVITIES AND HOW THESE ARE ACCOUNTED FOR

The Group leases various equipment, buildings and motor vehicles. Rental contracts are typically made for fixed periods of 1 month to 53 years.

Lease terms are negotiated on an individual basis and contain a wide range of different terms and conditions. The lease agreements do not impose any covenants other than the security interests in the leased assets that are held by the lessor. Leased assets may not be used as security for borrowing purposes.

# 16 PROPERTY, PLANT AND EQUIPMENT

							Motor vehicles,		
	Warehouse						furniture,		
	and		Freehold			Warehouse	fixtures		
	logistics	Staff	land and	Port	Leasehold	operating	and office	Construction	
	centres	quarters	buildings	facilities	improvements	equipment	equipment	in progress	Total
	HK\$'000	HK\$'000	HK\$'000	HK\$'000	HK\$'000	HK\$'000	HK\$'000	HK\$'000	HK\$'000
Cost									
At 1 January 2020	2,197,780	617	4,761,284	894,864	1,133,235	3,714,982	1,733,539	797,260	15,233,561
Additions, at cost	39,869	-	8,655	258	153,170	354,768	275,864	433,692	1,266,276
Acquisition of subsidiaries (note 33)	-	-	-	_	-	73,662	1,021	-	74,683
Disposals	(2,186)	-	(25,086)	-	(41,543)	(229,036)	(85,101)	-	(382,952)
Disposal of subsidiaries (note 32(c))	(32,664)	-	-	-	(3,468)	(74,859)	(11,329)	-	(122,320)
Transfer/reclassification	236,381	-	18,358	-	68,917	18,624	(20,744)	(418,754)	(97,218)
Exchange adjustment	92,434	39	150,940	(12,647)	39,350	86,413	45,297	(40,763)	361,063
At 31 December 2020	2,531,614	656	4,914,151	882,475	1,349,661	3,944,554	1,938,547	771,435	16,333,093
Accumulated depreciation									
At 1 January 2020	466,084	323	493,749	183,567	585,875	1,323,904	836,520	-	3,890,022
Charge for the year (note 7)	60,499	14	82,699	16,133	135,580	335,399	262,911	-	893,235
Acquisition of subsidiaries (note 33)	-	-	-	-	-	28,903	497	-	29,400
Disposals	(699)	-	(21,647)	-	(18,143)	(175,721)	(68,256)	-	(284,466)
Disposal of subsidiaries (note 32(c))	(15,776)	-	-	-	(1,697)	(41,478)	(7,200)	-	(66,151)
Transfer/reclassification	(850)	-	-	-	2,225	3,751	(5,976)	-	(850)
Exchange adjustment	15,273	22	19,432	(1,915)	34,576	68,970	42,319	-	178,677
At 31 December 2020	524,531	359	574,233	197,785	738,416	1,543,728	1,060,815	-	4,639,867
Net book value									
As at 31 December 2020	2,007,083	297	4,339,918	684,690	611,245	2,400,826	877,732	771,435	11,693,226

# 16 PROPERTY, PLANT AND EQUIPMENT (CONTINUED)

							Motor		
							vehicles,		
	Warehouse		For elected			\\/	furniture,		
	and logistics	Staff	Freehold land and	Port	Leasehold	Warehouse	fixtures and office	Construction	
	centres	quarters	buildings	facilities	improvements	operating equipment	equipment	in progress	Total
	HK\$'000	HK\$'000	HK\$'000	HK\$'000	HK\$'000	HK\$'000	HK\$'000	HK\$'000	HK\$'000
	ΠΨΟΟΟ	ΠΨΟΟΟ	ΠΑΨΟΟΟ	ΠΑΨΟΟΟ	ПФООО	111000	ΠΨΟΟΟ	ΠΨΟΟΟ	ΠΨΟΟΟ
Cost									
At 1 January 2019	2,275,411	899	4,117,489	827,050	895,733	3,209,625	1,391,979	826,557	13,544,743
Additions, at cost	37,990	-	121,829	886	198,195	517,903	376,821	427,768	1,681,392
Acquisition of subsidiaries	-	-	365,356	-	783	22,780	6,785	1,010	396,714
Disposals	(711)	(281)	(86,634)	-	(24,205)	(113,696)	(79,659)	-	(305,186)
Disposal of subsidiaries	(61,997)	-	-	-	(4,313)	(8,581)	(5,546)	-	(80,437)
Transfer/reclassification	(25,882)	-	103,806	-	54,466	(39,171)	19,065	(455,190)	(342,906)
Exchange adjustment	(27,031)	(1)	139,438	66,928	12,576	126,122	24,094	(2,885)	339,241
At 31 December 2019	2,197,780	617	4,761,284	894,864	1,133,235	3,714,982	1,733,539	797,260	15,233,561
Accumulated depreciation									
At 1 January 2019	436,526	132	419,726	154,050	480,742	1,056,449	650,071	-	3,197,696
Charge for the year (note 7)	57,150	16	79,705	16,533	117,215	314,732	234,941	-	820,292
Disposals	(350)	-	(27,081)	-	(17,541)	(84,531)	(60,374)	-	(189,877)
Disposal of subsidiaries	(17,132)	-	-	-	(908)	(6,212)	(1,554)	-	(25,806)
Transfer/reclassification	(4,799)	-	-	-	(1,583)	(5,094)	9,943	-	(1,533)
Exchange adjustment	(5,311)	175	21,399	12,984	7,950	48,560	3,493	-	89,250
At 31 December 2019	466,084	323	493,749	183,567	585,875	1,323,904	836,520	-	3,890,022
Net book value									
As at 31 December 2019	1,731,696	294	4,267,535	711,297	547,360	2,391,078	897,019	797,260	11,343,539

# 16 PROPERTY, PLANT AND EQUIPMENT (CONTINUED)

(a) As at 31 December 2020 and 2019, certain freehold land and buildings, warehouse and logistics centres and port facilities were pledged as securities for bank loan facilities and bank overdrafts granted to the Group (note 35) with aggregate net book values as follows:

	<b>2020</b> HK\$'000	<b>2019</b> HK\$'000
Freehold land and buildings	1,542,919	1,700,175
Warehouse and logistics centres	58,555	72,542
Port facilities	684,690	711,297
	2,286,164	2,484,014

(b) The Group's freehold land and buildings and port facilities are located outside Hong Kong.

# 17 ASSOCIATES AND JOINT VENTURES

	<b>2020</b> HK\$'000	<b>2019</b> HK\$'000
Share of net assets (note (b))	1,879,220	1,291,709
Amounts due from associates and joint ventures (notes (c), (d))	91,499	95,024
	1,970,719	1,386,733

(a) The Group held interests in the following principal associates and joint ventures:

	Name	Place of incorporation/ establishment	Principal activities	Class of shares/registered capital	Interest hel	d indirectly
	. tanic		delivides	. ogistor ou cupitui	2020	2019
(4)(5)	Asia Airfreight Terminal Company Limited	Hong Kong	Air cargo terminal	Ordinary	15%	15%
(1)(2)	Beijing Bei Jian Tong Cheng International Logistics Co., Ltd	PRC	Logistics business	RMB1,235,450,000	24%	24%
(3)	Chiwan Container Terminal Co., Ltd.	PRC	Port operation	US\$95,300,000	25%	25%
	Giao Hang Tiet Kiem Joint Stock Company	Vietnam	Express business	Ordinary	42%	-
(5)	PT. Puninar Saranaraya	Indonesia	Logistics business	Ordinary	15%	15%

#### Notes:

<sup>(1)</sup> English translation of name only

<sup>(2)</sup> Foreign equity joint venture enterprise

<sup>(3)</sup> Sino-foreign equity joint venture enterprise

<sup>(4)</sup> Companies having a financial accounting period which is not conterminous with the Group

<sup>(5)</sup> Significant influence is obtained by the Group through participation in the board of directors of the associate

# 17 ASSOCIATES AND JOINT VENTURES (CONTINUED)

(b) The Group's share of results of its associates and joint ventures and its aggregate assets and liabilities are as follows:

	<b>2020</b> HK\$'000	<b>2019</b> HK\$'000
Aggregate attributable amounts of total assets	2,942,553	2,110,205
Aggregate attributable amounts of total liabilities	1,063,333	818,496
Aggregate attributable amounts of total revenue	1,046,538	1,089,211
Aggregate attributable amounts of net profit after tax	118,164	85,530

- (c) The amounts due from associates and joint ventures are unsecured, and not expected to be received within twelve months for the respective end of the reporting periods. Except for the amounts of HK\$83,184,000 (2019: HK\$80,658,000) which bear interests at 2%-4.35% per annum (2019: 2%-4.35% per annum), all the other amounts due from associates and joint ventures are interest-free.
- (d) The carrying amounts of the amounts due from associates and joint ventures are denominated in the following currencies:

	2020	2019
	HK\$'000	HK\$'000
Renminbi	83,448	78,842
Hong Kong dollar	7,981	16,182
Other currencies	70	-
	91,499	95,024

(e) There is no associate and joint venture that is individually significant to the Group.

# 18 FINANCIAL ASSETS AT FAIR VALUE THROUGH OTHER COMPREHENSIVE INCOME

	2020	2019
	HK\$'000	HK\$'000
Unlisted equity securities, at fair value	359,189	150,843

### 19 INVESTMENT IN CONVERTIBLE BONDS

On 16 January 2015, KLN (Singapore) Pte. Ltd. ("KLN Singapore"), a wholly owned subsidiary of the Company, entered into a convertible bond subscription deed with PT Puninar Saranaraya ("PT Puninar"), currently an associate to the Group and the ultimate beneficial owner of one of the shareholders of PT Puninar, whereby KLN Singapore has subscribed for the convertible bond with 6% coupon rate per annum due on 30 April 2017 ("Maturity Date") issued by the ultimate beneficial owner of one of the shareholders of PT Puninar in the amount of US\$45,000,000 (approximately HK\$349,194,000 ("Principal Amount"). The Maturity Date has been extended to 30 June 2021. KLN Singapore may at any time up to the date which is one month prior to 30 June 2021, convert all of the Principal Amount of the convertible bond it holds into issued shares in the ultimate beneficial owner of one of the shareholders of PT Puninar. Upon completion of the conversion of the convertible bond, KLN Singapore will own an aggregate of 40% indirect interest in the total issued share capital of PT Puninar, including the 15% indirect interest acquired in 2015 for a consideration of US\$16,000,000.

# 19 INVESTMENT IN CONVERTIBLE BONDS (CONTINUED)

The convertible bonds contain embedded derivatives which are not closely related to the host contract. The entire combined contract has been designated as financial assets at fair value through profit or loss on initial recognition which were determined by using discounted cash flow model and market approach. The fair value of the convertible bonds are determined by reference to the valuation carried out on 31 December 2020 by independent qualified professional valuers not connected with the Group and has appropriate qualifications and recent experience in the valuation of similar convertible bonds.

### **20 INVENTORIES**

	2020	2019
	HK\$'000	HK\$'000
Finished goods	404,879	504,671

The cost of inventories recognised as expenses and included in direct operating expenses for the year ended 31 December 2020 amounted to HK\$1,210,716,000 (2019: HK\$1,600,362,000).

# 21 FINANCIAL ASSETS AT FAIR VALUE THROUGH PROFIT OR LOSS

	2020	2019
	HK\$'000	HK\$'000
Unlisted equity securities, at fair value designated as financial assets at fair value through		
profit or loss	122,244	119,731

Changes in fair value of financial assets at fair value through profit or loss of HK\$21,192,000 (2019: HK\$12,278,000) are recorded in 'other income and net gains' in the consolidated income statement (note 6).

# 22 ACCOUNTS RECEIVABLE, PREPAYMENTS AND DEPOSITS

	2020	2019
	HK\$'000	HK\$'000
Accounts receivable	10,123,874	8,194,264
Less: Provision for impairment of		
receivable (note (c))	(292,712)	(218,080)
Accounts receivable - net	9,831,162	7,976,184
Prepayments (note (d))	728,784	435,127
Deposits (note (e))	425,231	363,722
Others (note (f))	1,373,405	1,373,933
	12,358,582	10,148,966

#### Notes:

(a) The ageing analysis of the accounts receivable based on date of the invoice and net of provision for impairment is as follows:

	<b>2020</b> HK\$'000	<b>2019</b> HK\$'000
Below 1 month Between 1 month and 3 months Over 3 months	6,357,161 2,875,869 598,132	4,706,129 2,631,011 639,044
	9,831,162	7,976,184

There is no concentration of credit risk with respect to accounts receivable, as the Group has a large number of customers.

(b) The Group applies the HKFRS 9 simplified approach to measuring expected credit losses which uses a lifetime expected loss allowance for all accounts receivable. The Group determines the provision for expected credit losses by grouping together accounts and other receivables with similar credit risk characteristics and collectively assessing them for likelihood of recovery, taking into account prevailing economic conditions.

(c) As of 31 December 2020, accounts receivable of HK\$292,712,000 (2019: HK\$218,080,000) were impaired and provided for.

Movements on the provision for impairment of receivables are as follows:

	<b>2020</b> HK\$'000	<b>2019</b> HK\$'000
At beginning of year	218,080	151,719
Provision for impairment of receivables (note 7) Reversal of provision (note 7) Receivables written off during the	102,781 (6,316)	93,785 (3,176)
year as uncollectible Exchange adjustment	(12,695) (9,138)	(20,638) (3,610)
At end of year	292,712	218,080

- (d) The balances of the Group mainly comprise prepaid rent and freight and transportation costs.
- e) The balances of the Group mainly comprise rental deposits and deposits to suppliers.
- (f) The balance of the Group mainly comprise accrued income from the customers.
- (g) The carrying amounts of the accounts receivable, prepayments and deposits are denominated in the following currencies:

	2020	2019
	HK\$'000	HK\$'000
Renminbi	3,573,704	3,370,447
Hong Kong dollar	945,664	1,089,597
Taiwan dollar	629,727	708,294
Thai Baht	763,977	871,467
United States dollar	3,887,745	1,395,421
Euro	718,097	1,105,677
Pound sterling	114,707	105,126
Indian Rupee	467,713	393,401
Malaysian Ringgit	180,938	177,919
United Arab Emirates Dirham	173,467	206,895
Australian dollar	122,291	79,365
Vietnamese Dong	122,719	73,729
Other currencies	657,833	571,628
	12,358,582	10,148,966

(h) The carrying amount of accounts receivable approximates the fair value of these balances. The provision and reversal of provision for impairment of receivables have been included in direct operating expenses in the consolidated income statement. Amounts charged to the allowance account are written off when there is no expectation of recovery.

The maximum exposure to credit risk at the reporting date is the fair value of each class of receivables mentioned above.

### 23 BALANCES WITH GROUP COMPANIES

The balances with group companies are unsecured, interest-free and have no fixed terms of repayment. They are denominated mainly in Hong Kong dollars.

The collection of receivables with group companies is closely monitored in order to minimise any credit risk associated with the receivables. All of these financial assets are considered to have low credit risk as they have a low risk of default and the counterparty has strong capability to meet its contractual cash flow obligations in the near term. Therefore, impairment provision was limited to twelve months expected losses and estimated to be minimal.

Note:

Amounts due to non-controlling interests of HK\$20,331,000 (2019: HK\$31,893,000) was included in the amounts due to related companies. The balance are denominated in United States dollar.

# 24 RESTRICTED AND PLEDGED BANK DEPOSITS AND CASH AND CASH EQUIVALENTS

#### (a) RESTRICTED AND PLEDGED BANK DEPOSITS

As at 31 December 2020, the Group's bank balances amounting to approximately HK\$14,143,000 (2019: HK\$20,622,000) represented deposits pledged to secure general banking facilities granted to the Group.

# (b) CASH AND CASH EQUIVALENTS

	<b>2020</b> HK\$'000	<b>2019</b> HK\$'000
Cash at bank and in hand	8,255,905	4,857,973
Short-term bank deposits	214,938	967,273
Cash and bank balances	8,470,843	5,825,246

Cash and cash equivalents include the following for the purposes of the consolidated statement of cash flows:

	2020	2019
	HK\$'000	HK\$'000
Cash and bank balances	8,470,843	5,825,246
Secured bank overdrafts	(26,969)	(50,076)
Unsecured bank overdrafts	(193,896)	(183,674)
	8,249,978	5,591,496

# 24 RESTRICTED AND PLEDGED BANK DEPOSITS AND CASH AND CASH EQUIVALENTS (CONTINUED)

# (b) CASH AND CASH EQUIVALENTS (CONTINUED)

Cash and cash equivalents are denominated in the following currencies:

	2020	2019
	HK\$'000	HK\$'000
Renminbi	2,306,520	1,712,343
Hong Kong dollar	784,389	1,041,675
United States dollar	837,683	947,690
Taiwan dollar	634,362	655,254
Pound sterling	95,582	71,182
Vietnamese Dong	81,869	88,310
Singapore dollar	316,369	132,285
Thailand baht	2,827,089	695,162
Other currencies	366,115	247,595
	8,249,978	5,591,496

For the Group's subsidiaries incorporated in Mainland China, conversion of RMB into foreign currencies is subject to the PRC's Foreign Exchange Control Regulations.

# 25 ACCOUNTS PAYABLE, DEPOSITS RECEIVED AND ACCRUED CHARGES

	2020	2019
	HK\$'000	HK\$'000
Accounts payables	5,062,805	3,960,554
Accrued charges (note (c))	1,404,968	1,302,757
Customer deposits	183,293	148,232
Consideration payable for business combinations	300,570	404,624
Others (note (d))	2,459,932	2,996,228
	9,411,568	8,812,395
Less: Non-current consideration payable for business combinations  Non-current written put	(138,193)	(290,487)
option liabilities (note (e))	(4,186)	(1,134,123)
	9,269,189	7,387,785

# 25 ACCOUNTS PAYABLE, DEPOSITS RECEIVED AND ACCRUED CHARGES (CONTINUED)

(a) The ageing analysis of accounts payable based on the date of the invoice of the Group is as follows:

	<b>2020</b> HK\$'000	<b>2019</b> HK\$'000
Below 1 month  Between 1 month and 3 months	3,377,540 1,028,065	2,482,882 1,012,311
Over 3 months	657,200 5,062,805	3,960,554

(b) The carrying amounts of the Group's accounts payable, deposits received and accrued charges are denominated in the following currencies:

	2020	2019
	HK\$'000	HK\$'000
Renminbi	3,026,204	2,394,822
Hong Kong dollar	1,687,011	945,566
Taiwan dollar	793,093	673,104
United States dollar	1,352,623	1,990,961
Euro	650,020	821,668
Pound sterling	170,680	125,811
Thai baht	730,273	1,088,357
Indian Rupee	148,898	154,584
Malaysian Ringgit	124,129	146,863
Other currencies	728,637	470,659
	9,411,568	8,812,395

- (c) The balances of the Group mainly comprise accrued employee benefit expenses and freight and transportation costs.
- (d) The balances of the Group mainly comprise written put option liabilities, freight charges received in advance and value added tax payables.
- (e) Pursuant to agreements entered into between the Group with Transpeed and Apex respectively in 2016, the Group has granted put options which entitle the non-controlling interests of Transpeed and Apex to sell the remaining interests to the Group. In addition, the Group has been granted call options to acquire the remaining interests in the acquired entities at the same exercise prices, (the "Transpeed options" and "Apex options" respectively). The exercise prices are determined by the estimated post-acquisition financial performance of the acquired entities. The Transpeed options were exercisable before 30 June 2020. As at 30 June 2020, the options remained unexercised and lapsed. The Apex options can be exercised by either party in 3 tranches in 30 June 2019, 2020 and 2021. The options that were exercisable in 2019 and 2020 have been extended to be exercised in 2021.

On 24 February 2020, the Group entered into a new agreement and committed with the non-controlling shareholders to acquire the remaining 49% of the equity interest of Apex US at a consideration of US\$176 million, which was satisfied by way of 30% in cash and the remaining 70% by issuing 76,445,430 shares at a price of HK\$12.58 of the Company. Pursuant to the new agreement, the Group was no longer required to settle both the put options and certain other agreements related to or entered into in connection with the acquisition of the interests entered into 2016 or parts thereof were terminated upon completion of the acquisition on 31 March 2020. The transaction was considered as a replacement of the agreement in 2016 and the net gain was resulted from the settlement of put option liabilities with equity instruments issued and measured at fair value (note 6).

195

# 26 SHARE CAPITAL

	<b>2020</b> HK\$'000	<b>2019</b> HK\$'000
Authorised, issued and fully paid:		
$1,797,200,042\ ordinary\ shares\ of\ HK\$0.5\ each\ (2019:1,716,203,112\ ordinary\ shares\ of\ HK\$0.5\ each)$	898,600	858,102

	2020		2019	
	No. of shares HK\$'000		No. of shares	HK\$'000
At 1 January	1,716,203,112	858,102	1,705,263,112	852,632
Exercise of pre-IPO share option scheme allotment	6,385,500	3,193	8,000,000	4,000
Exercise of post-IPO share option scheme allotment	1,105,000	552	2,940,000	1,470
Issuance of shares (note 6)	76,445,430	38,223	-	-
Shares buy back	(2,939,000)	(1,470)	-	-
At 31 December	1,797,200,042	898,600	1,716,203,112	858,102

# 27 SHARE PREMIUM AND OTHER RESERVES

	Share premium HK\$'000	Other properties revaluation reserve	Share options reserve	Capital reserve (note (a)) HK\$'000	expansion and general reserve funds (note (b)) HK\$'000	Exchange fluctuation reserve	Acquisition reserve (note (c)) HK\$'000	FVOCI reserve HK\$'000	Total HK\$'000
At 1 January 2020	3,236,063	142,934	23,000	180,875	192,797	(268,629)	(524,856)	10,031	2,992,215
Net translation differences on foreign operations	-	-	-	-	-	504,736	-	-	504,736
Exercise of pre-IPO share option scheme allotment	69,545	-	(7,606)	-	-	-	-	-	61,939
Exercise of post-IPO share option scheme allotment	15,150	-	(2,155)	-	-	-	-	-	12,995
Change in ownership of interests in subsidiaries without change of control	673,102	-	-	-	-	-	(77,294)	-	595,808
Transfers from retained profits	-	-	-	-	29,310	-	-	(2,816)	26,494
Fair value change on financial assets at fair value through other comprehensive income	-	-	-	-	-	-	-	(4,639)	(4,639)
Share option lapsed	-	-	(184)	-	-	-	-	-	(184)
Shares buy back (note (d))	(31,035)	-	-	-	-	-	-	-	(31,035)
At 31 December 2020	3,962,825	142,934	13,055	180,875	222,107	236,107	(602,150)	2,576	4,158,329

### 27 SHARE PREMIUM AND OTHER RESERVES (CONTINUED)

					Enterprise expansion				
		Other			and general				
	Share premium	properties revaluation reserve	Share options reserve	Capital reserve (note (a))	reserve funds (note (b))	Exchange fluctuation reserve	Acquisition reserve (note (c))	FVOCI reserve	Total
	HK\$'000	HK\$'000	HK\$'000	HK\$'000	HK\$'000	HK\$'000	HK\$'000	HK\$'000	HK\$'000
At 1 January 2019	3,108,610	142,934	38,553	577,746	144,724	(352,425)	(519,559)	(400)	3,140,183
Net translation differences on foreign operations	-	-	-	-	-	83,796	-	-	83,796
Exercise of pre-IPO share option scheme allotment	87,146	-	(9,546)	-	-	-	-	-	77,600
Exercise of post-IPO share option scheme allotment	40,307	-	(5,733)	-	-	-	-	-	34,574
Change in ownership of interests in subsidiaries without change of control	-	-	-	-	-	-	(5,297)	-	(5,297)
Transfers from retained profits	-	-	-	(396,871)	48,073	-	-	(1,161)	(349,959)
Fair value change on financial assets at fair value through other								44.500	44 500
comprehensive income	-	-	(274)	-	-	-	-	11,592	11,592
Share option lapsed	-	-	(274)	-	-	-	-	-	(274)
At 31 December 2019	3,236,063	142,934	23,000	180,875	192,797	(268,629)	(524,856)	10,031	2,992,215

#### Notes:

- (a) Capital reserve of the Group arose from the Group's reorganisation in preparation for the listing of Kerry Properties Limited, its fellow subsidiary, on the Stock Exchange of Hong Kong Limited in August 1996, adjusted by the excess or deficit of the fair values of the net assets of subsidiaries and associates subsequently acquired over the cost of investment at the date of acquisition before 1 January 2001.
- (b) Enterprise expansion and general reserve funds are set up by a subsidiary established and operating in Mainland China and Taiwan. According to the PRC Foreign Enterprise Accounting Standards, upon approval, the enterprise expansion reserve fund may be used for increasing capital while the general reserve fund may be used for making up losses and increasing capital.
- (c) The acquisition reserve arose from the acquisition of additional interest or disposal of interest in subsidiaries that do not result in a change of control by the Group, and represents any differences between the amount by which the non-controlling interests are adjusted (to reflect the changes in the interests in the subsidiaries) and the fair value of the consideration paid or received.
- (d) During the year ended 31 December 2020, the Company repurchased a total of 2,939,000 ordinary shares at an aggregate price plus transaction cost of approximately HK\$32,505,000. The highest price paid and the lowest price paid were HK\$11.50 and HK\$10.12 per share respectively. All the shares bought back were subsequently cancelled.

# 28 LOANS FROM NON-CONTROLLING INTERESTS

Loans from non-controlling interests of certain subsidiaries are unsecured, interest-free and not repayable within twelve months from the end of each reporting period.

The carrying amounts of the loans from non-controlling interests are denominated in the following currencies:

	2020	2019
	HK\$'000	HK\$'000
Renminbi	37,359	50,413
Hong Kong dollar	46,354	27,195
Other currencies	149,941	146,197
	233,654	223,805

# **29 BANK LOANS**

	<b>2020</b> HK\$'000	<b>2019</b> HK\$'000
Non-current	4 220 402	E 2/4 000
- unsecured - secured (note 35)	4,329,402 740,037	5,364,880
Current	5,069,439	6,173,790
<ul><li>unsecured</li><li>secured (note 35)</li></ul>	3,848,685 93,150	1,737,193 210,627
	3,941,835	1,947,820
Total bank loans	9,011,274	8,121,610

# (a) The maturity of bank loans is as follows:

	2020	2019
	HK\$'000	HK\$'000
Within 1 year	3,941,835	1,947,820
Between 1 and 2 years	2,566,987	2,981,607
Between 3 and 5 years	2,502,452	3,075,333
Repayable within 5 years	9,011,274	8,004,760
Over 5 years	-	116,850
	9,011,274	8,121,610

# 29 BANK LOANS (CONTINUED)

(b) The effective annual interest rates of the major bank borrowings at the end of the reporting period were as follows:

		2020					
	United States dollar	Hongkong dollar	Singapore dollar	Renminbi	Thai baht	Taiwan dollar	
Bank loans	1.18%	0.72%	1.00%	4.58%	2.12%	1.33%	
	2019						
	United States dollar	Hongkong dollar	Singapore dollar	Renminbi	Thai baht	Taiwan dollar	
Bank loans	3.41%	1.84%	3.13%	4.92%	2.35%	1.74%	

- (c) The carrying amounts of the bank loans approximate their fair values.
- (d) The carrying amounts of the bank loans are denominated in the following currencies:

	<b>2020</b> HK\$'000	<b>2019</b> HK\$'000
Hong Kong dollar	3,150,000	2,785,000
Taiwan dollar	2,914,134	3,004,868
United States dollar	1,261,057	512,842
Thai baht	311,010	665,616
Singapore dollar	367,131	490,052
Renminbi	868,953	526,863
Other currencies	138,989	136,369
	9,011,274	8,121,610

# 30 DEFERRED TAXATION

The analysis of deferred tax assets and deferred tax liabilities is as follows:

	2020	2019
	HK\$'000	HK\$'000
Deferred tax assets		
- Deferred tax asset to be recovered after more than 12 months	(98,476)	(73,878)
Deferred tax liabilities		
<ul> <li>Deferred tax liability to be settled after more than</li> </ul>		
12 months	744,467	656,212
Deferred tax liabilities (net)	645,991	582,334

# 30 DEFERRED TAXATION (CONTINUED)

The movement on the deferred income tax account is as follows:

	2020	2019
	HK\$'000	HK\$'000
At beginning of year	582,334	588,375
Acquisition of subsidiaries	-	57,089
Disposal of subsidiaries (note 32(c))	(1,522)	(19,232)
Deferred taxation charged/(credit) to income statement (note 9)	71,604	(18,363)
Deferred taxation credited to other comprehensive income	(2,208)	(1,365)
Transfer to current tax liabilities upon the distribution of dividends	(12.542)	(15.007)
ordividends	(13,562)	(15,987)
Exchange adjustment	9,345	(8,183)
At end of year	645,991	582,334

Deferred income tax assets are recognised for tax losses carried forward to the extent that the realisation of the related tax benefit through future taxable profits is probable. As at 31 December 2020, the Group has unrecognised tax losses of HK\$631,952,000 (2019: HK\$508,332,000). These tax losses have no expiry dates except for the tax losses of HK\$366,916,000 (2019: HK\$355,100,000) which can be carried forward up to a maximum period of 9 years.

As at 31 December 2020, the aggregate amount of unrecognised deferred tax liabilities associated with undistributed earnings in subsidiaries totalled approximately HK\$147,307,000 (2019: HK\$105,676,000), as the Directors consider that the timing of reversal of the related temporary differences can be controlled and the temporary differences will not reverse in the foreseeable future.

# 30 DEFERRED TAXATION (CONTINUED)

The movements in deferred tax (assets) and liabilities during the year were as follows:

	Group					
		Accelerated				
		depreciation			Withholding	
		allowances			tax on	
		and intangible			distributed	
		assets from			profits of	
	Pension	business			subsidiaries	
	obligations	combination	Revaluation	Tax losses	and associates	Total
	HK\$'000	HK\$'000	HK\$'000	HK\$'000	HK\$'000	HK\$'000
At 1 January 2019	(20,027)	408,825	292,245	(121,359)	28,691	588,375
Deferred taxation charged/(credited) to income statement	2,321	(19,600)	(24,237)	5,985	17,168	(18,363)
Deferred taxation credited to other comprehensive income	(1,365)	-	-	-	-	(1,365)
Acquisition of subsidiaries	-	57,089	-	-	-	57,089
Disposal of subsidiaries	-	(19,232)	-	-	-	(19,232)
Exchange adjustment	(1,756)	(6,427)	-	-	-	(8,183)
Transfer to current tax liabilities upon the distribution of dividends	-	-	-	-	(15,987)	(15,987)
At 31 December 2019	(20,827)	420,655	268,008	(115,374)	29,872	582,334
At 1 January 2020	(20,827)	420,655	268,008	(115,374)	29,872	582,334
Deferred taxation charged/(credited) to income statement	1,498	(10,680)	1,863	(2,436)	81,359	71,604
Deferred taxation credited to other comprehensive income	(2,208)	-	-	-	-	(2,208)
Disposal of subsidiaries (note 32(c))	-	(1,522)	-	-	-	(1,522)
Exchange adjustment	(5,656)	1,369	12,324	217	1,091	9,345
Transfer to current tax liabilities upon the distribution of dividends	-	-	-	-	(13,562)	(13,562)
At 31 December 2020	(27,193)	409,822	282,195	(117,593)	98,760	645,991

#### 31 RETIREMENT BENEFITS

The Group operates various pension schemes. The schemes are funded through payments to independent trustee-administered funds. The Group has both defined contribution and defined benefit plans during the year.

#### (a) DEFINED CONTRIBUTION PLANS

Pursuant to the Mandatory Provident Fund Schemes Ordinance (Chapter 485 of the Laws of Hong Kong) (the "MPF Ordinance"), companies within the Group in Hong Kong have enrolled all employees in Hong Kong aged between 18 and 65 into a mandatory provident fund scheme (the "MPF Scheme") from 1 December 2000.

The MPF Scheme is a master trust scheme established under a trust arrangement and is governed by Hong Kong law. The assets of the MPF Scheme are held separately from the assets of the employer, the trustees and other service providers. Contributions are made to the MPF Scheme by the employers at 5% of the employees' relevant income as defined in the MPF Ordinance up to a maximum of HK\$1,500 (prior to 1 June 2014: HK\$1,250) per employee per month (the "MPF Contribution"). The employees also contribute a corresponding amount to the MPF Scheme if their relevant income is HK\$7,100 (prior to 1 June 2014: HK\$6,500) per month or more. The MPF Contributions are fully and immediately vested in the employees as accrued benefits once they are paid to the approved trustees of the MPF Scheme. Investment income or profit derived from the investment of accrued benefits (after taking into account any loss arising from such investment) is also immediately vested in the employees.

Certain companies within the Group are also participants of the Kerry Trading Co. Limited – Provident Fund Scheme (the "Fund") which

is a defined contribution scheme as defined in the Occupational Retirement Schemes Ordinance (Chapter 426 of the Laws of Hong Kong). The Fund is for certain salaried persons (the "Fund Members") under the employment of the companies participating in the Fund. The assets of the Fund are managed by the trustees of the Fund. Contributions are made to the Fund by companies participating in the Fund at 10% of the Fund Members' monthly basic salaries up to a maximum of HK\$10,000 (2019: HK\$10,000) per Fund Member per month (the "Basic Contribution") less the MPF Contribution if the Basic Contribution is higher than the MPF Contribution. Fund Members are entitled to 100% of the employers' contributions to the Fund plus investment earnings upon leaving employment after completing ten years of service or more, or upon retirement after attaining the retirement age after any number of years of service, or upon retirement due to ill health. Fund Members are also entitled to the employers' contributions to the Fund plus investment earnings calculated at a reduced scale of between 20% and 90% after completing a period of service of at least two but less than ten years. The unvested benefits of employees terminating employment forfeited in accordance with the terms of the Fund can be utilised by the companies participating in the Fund to reduce future contributions. Such forfeited contributions utilised during the year as well as the unutilised forfeited contributions available at the year end to reduce future contributions are minimal.

The subsidiaries operating in Mainland China and overseas participate in the defined contribution retirement schemes as required by the relevant local government authorities. The Group is required to make contributions at a certain percentage of employees' salary in accordance with the schemes set up by Mainland China and overseas subsidiaries and/or under statutory requirements.

### 31 RETIREMENT BENEFITS (CONTINUED)

## (b) DEFINED BENEFIT PLANS

The Group operates defined benefit pension plans in Taiwan which are final salary defined benefit plans. The assets of the funded plans are held independently of the Group's assets. The contributions are placed with a government institution. The plans are valued by an independent qualified actuary, Hsu Mao-Chin Actuary (the Actuarial Institute of the Republic of China), annually using the projected unit credit method.

The Group operates a defined benefit pension plan for Kerry Express Thailand. The plan is valued by an independent qualified actuary, Mercer (Thailand) Limited, annually using the projected unit credit method.

The amounts recognised in the consolidated income statement were as follows:

	<b>2020</b> HK\$'000	<b>2019</b> HK\$'000
Current service cost Interest cost, net	11,880 1,877	6,603 1,704
Total, included in staff costs (note 12)	13,757	8,307

Out of the total charge, for the year ended 31 December 2020, HK\$11,324,000 (2019: HK\$6,662,000) were included in direct operating expenses, and HK\$2,433,000 (2019: HK\$1,645,000) were included in administrative expenses, respectively.

The amounts recognised in the consolidated statement of financial position are as follows:

	2020	2019
	HK\$'000	HK\$'000
Fair value of plan assets	134,094	141,820
Present value of funded obligations	(277,513)	(266,209)
Total pension liabilities	(143,419)	(124,389)

The movements in the fair value of plan assets for the vear are as follows:

	2020	2019
	HK\$'000	HK\$'000
At beginning of year	141,820	138,143
Interest income	1,224	1,770
Remeasurement	5,245	4,615
Employer contributions	16,074	23,757
Acquisition of subsidiaries	-	807
Benefits paid	(36,049)	(29,725)
Exchange adjustment	5,780	2,453
At end of year	134,094	141,820

The movements in the present value of defined benefit obligations recognised in the consolidated statement of financial position are as follows:

	2020	2019
	HK\$'000	HK\$'000
At beginning of year	266,209	251,064
Current service cost	11,880	6,603
Interest cost	3,101	3,474
Remeasurements	8,794	25,211
Acquisition of subsidiaries	-	5,470
Benefits paid	(36,049)	(29,725)
Exchange adjustment	23,578	4,112
At end of year	277,513	266,209
	2020	2019
	HK\$'000	HK\$'000
Actual return on plan assets in the year	5,245	4,615

203

# 31 RETIREMENT BENEFITS (CONTINUED)

# (b) DEFINED BENEFIT PLANS (CONTINUED)

The principal actuarial assumptions used are as follows:

	2020	2019
Discount rate applied to pension obligations	0.20%-1.91%	0.76%-1.80%
Future salary increases	1.00%-3.75%	1.00%-4.00%

The sensitivity of the defined benefit obligation to changes in the weighted principal assumptions is:

	Unfavourable change	
	2020 201	
	HK\$'000	HK\$'000
Discount rate applied to pension obligations decreases by 0.5%	64,967	38,944
Future salary increases by 0.5%	64,840	38,713

	Favourable change		
	2020	2019	
	HK\$'000	HK\$'000	
Discount rate applied to pension obligations increases by 0.5%	(53,782)	(33,875)	
Future salary decreases by 0.5%	(53,856)	(33,928)	

The fair value of plan assets comprised as follows.

	<b>2020</b> HK\$'000	<b>2019</b> HK\$'000
Cash and cash equivalents  Debt instruments	20,867 9,640	29,158 10,000
Equity instruments	103,587	102,662
	134,094	141,820

Expected employer contribution to the plans of the Group for the year ending 31 December 2021 is HK\$27,390,000.

# 32 NOTES TO THE CONSOLIDATED STATEMENT OF CASH FLOWS

(a) Reconciliation of profit before taxation to net cash generated from operations:

	2020	2019
	HK\$'000	HK\$'000
Profit before taxation	4,242,265	4,928,351
Share of results of associates and joint ventures	(118,164)	(85,530)
Interest income	(38,292)	(40,720)
Interest income from investment in convertible bonds	(14,779)	(21,069)
Dividend income from financial assets at fair value through other comprehensive income	(6,052)	(13,188)
Finance costs	303,095	358,171
Fair value change of financial assets at fair value through profit or loss	(21,192)	(12,278)
Change in fair value of investment properties	(1,069,162)	(482,873)
Loss on disposal of associates	1,314	2,004
Gain on disposal of subsidiaries	(68,391)	(43,870)
Gain on disposal of warehouses	-	(1,957,540)
Loss/(gain) on disposal of property, plant and equipment	7,819	(76,135)
Gain on disposal of financial assets at fair value through profit or loss	-	(39,673)
Provision for impairment of receivables	102,781	93,785
Reversal of provision for impairment of receivables	(6,316)	(3,176)
Amortisation of intangible assets	139,083	135,408
Depreciation of property, plant and equipment and right-of-use assets	2,009,889	1,785,895
Impairment of associates	-	3,276
Goodwill impairment	-	41,852
Net gain from settlement of put options written on non-controlling interest	(118,000)	-
Operating cash flow before working capital changes	5,345,898	4,572,690
Increase in inventories, accounts receivable, prepayments and deposits and balances with fellow subsidiaries	(2,219,583)	(677,004)
Increase in current liabilities, excluding taxation, bank loans and bank overdrafts	2,094,166	171,605
Change in net pension liabilities	(2,317)	(15,449)
Net cash generated from operations	5,218,164	4,051,842

(b) Analysis of the net cash outflow in respect of the acquisition of subsidiaries treated as business combinations:

	<b>2020</b> HK\$'000	<b>2019</b> HK\$'000
Cash consideration paid	(32,100)	(692,883)
Cash consideration paid for prior year's acquisitions	(96,728)	(72,890)
Cash and bank balances acquired	2,051	127,928
Net cash outflow in respect of the acquisition of subsidiaries	(126,777)	(637,845)
(c) Disposal of subsidiaries		
		HK\$'000
Net assets disposed		
Property, plant and equipment (note:	16)	56,169
Intangible assets (note 13)		
Right-of-use assets	Right-of-use assets	
Deferred tax liabilities (note 30)		(1,522)
Accounts payable, deposits received and accrued charges		(16,706)
Lease liabilities		(9,102)
Non-controlling interests	(32,908)	
Book value of net assets disposed (excluding cash and cash equivalents)		22,219
Cash and cash equivalents disposed		24,966
Book value of net assets disposed		47,185
Analysis of gain on disposal of subsidiaries		
		HK\$'000
Consideration net of expenses incurred		90,610
Less: Net assets disposed (excluding cash equivalents)	n and cash	(22,219)
		68,391

# 32 NOTES TO THE CONSOLIDATED STATEMENT OF CASH FLOWS (CONTINUED)

# (d) Transactions with non-controlling interests

During the year, the Group changed its ownership interests in certain subsidiaries without change of its control.

The effect of these transactions are summarised as follows:

HK\$'000

Net cash consideration received from non-controlling interests	1,417,989
Consideration to non-controlling interests by issuance of the Company's shares	(711,325)
Consideration to be paid	(79,382)
Total consideration	627,282
Net increase in non-controlling interests	(704,576)
Changes in equity attributable to the Company's shareholders arising from changes in ownership of interests in subsidiaries without change of control $\frac{1}{2}$	(77,294)

# (e) Reconciliation of liabilities arising from financing activities

			Loans from	
		n	on-controlling	
	Bank loans	Leases	interest	Total
	HK\$'000	HK\$'000	HK\$'000	HK\$'000
Balance as at 1 January 2019	(9,506,466)	_	(177,833)	(9,684,299)
Effect on adoption of HKFRS 16	-	(2,505,941)	-	(2,505,941)
	(9,506,466)	(2,505,941)	(177,833)	(12,190,240)
Net cash flows	1,458,317	975,706	(46,050)	2,387,973
Foreign exchange adjustments	(73,461)	1,355	78	(72,028)
Interests on lease liabilities	-	(112,283)	-	(112,283)
Increase in lease liabilities from entering into new contracts	-	(1,492,463)	-	(1,492,463)
Acquisition of subsidiaries	-	(373,839)	-	(373,839)
Balance as at 31 December 2019	(8,121,610)	(3,507,465)	(223,805)	(11,852,880)
Balance as at 1 January 2020	(8,121,610)	(3,507,465)	(223,805)	(11,852,880)
Netcashflows	(713,332)	1,207,917	(11,441)	483,144
Foreign exchange adjustments	(176,332)	591,613	1,592	416,873
Interest on lease liabilities	-	(110,257)	-	(110,257)
Increase in lease liabilities from entering into new contracts	-	(2,381,933)	-	(2,381,933)
Disposal of subsidiaries	-	9,102	-	9,102
Balance as at 31 December 2020	(9,011,274)	(4,191,023)	(233,654)	(13,435,951)

### 33 BUSINESS COMBINATIONS

In October 2020, the Group acquired 60% interest in Times Express Limited and Times Logistics SZ Limited, which are the local logistics services providers based in Hong Kong.

Aggregate consideration of the acquisition transactions is as follows:

HK\$,UUU

	1 11/4 000
Cash consideration paid	32,100
Consideration to be paid	32,100
	64,200

The recognised amounts of identifiable assets acquired and liabilities assumed as at the respective dates of such acquisitions are as follow:

	HK\$'000
Property, plant and equipment (note 16)	45,283
Accounts receivable, prepayments and deposits	72,725
Cash and bank balances	2,051
Inventories	1,496
Accounts payable, deposits received and accrued charges	(115,730)
acci ded ci iai ges	(113,730)
Total identifiable net assets	5,825
Goodwill (note 13)	60,705
Non-controlling interests	(2,330)
Total	64,200

The goodwill of HK\$60,705,000 arising from these acquisitions is attributable to the future profitability of the acquired businesses.

The acquired businesses contributed revenue of HK\$67,913,000 and net profit of HK\$854,000 to the Company's shareholders for the period from their respective acquisition dates up to 31 December 2020. If the acquisitions had occurred on 1 January 2020, the contributed revenue and loss attributable to Company's shareholders for the year ended 31 December 2020 would have been HK\$255,610,000 and HK\$1,947,000 respectively.

#### **34 COMMITMENTS**

(a) At 31 December 2020, the Group had capital commitments in respect of property, plant and equipment and acquisition of subsidiaries not provided for in these financial statements as follows:

	2020	2019
	HK\$'000	HK\$'000
Contracted but not provided for	823,367	715,865

(b) At 31 December 2020, the Group had future aggregate minimum lease payments under non-cancellable operating leases as follows:

	2020	2019
	HK\$'000	HK\$'000
Land and buildings:		
Within one year	73,558	58,861

The Group has recognised right-of-use assets for these leases, except for short-term and low-value leases, see note 15 for further information.

(c) The Group's future aggregate minimum lease payments receivable on leases of investment properties are disclosed in note 14(e).

### 35 PLEDGE OF ASSETS

At 31 December 2020, the Group's total bank loans of HK\$9,011,274,000 (2019: HK\$8,121,610,000) included an aggregate amount of HK\$833,187,000 (2019: HK\$1,019,537,000) which is secured. The Group's total bank overdrafts of HK\$220,865,000 (2019: HK\$233,750,000) included an aggregate amount of HK\$26,969,000 (2019: HK\$50,076,000) which is secured. The securities provided for the secured banking facilities available to the Group are as follows:

- (i) legal charges over certain investment properties, leasehold land and land use rights, freehold land and buildings, warehouse and logistics centres and port facilities with an aggregate net book value of HK\$2,656,318,000 (2019: HK\$2,866,665,000) (notes 14, 15 and 16);
- (ii) assignments of insurance proceeds of certain properties; and
- (iii) certain balances of restricted and pledged deposits.

### **36 SHARE OPTIONS**

#### **KPL SHARE OPTIONS SCHEMES**

The fair value of share options granted to the Directors and employees of the Group were recharged to the Group by KPL. There are 2 share option schemes of KPL as follows:

#### (a) 2011 SHARE OPTION SCHEME

The 2011 Share Option Scheme was adopted by KPL on 5 May 2011. Under the 2011 Share Option Scheme, the directors of KPL may, at their discretion, grant share options to executives and key employees and other persons who may make a contribution to KPL and its subsidiaries. The exercise price for any particular share option shall be such price as the board of directors of KPL may in its absolute discretion determine at the time of grant of the relevant share option subject to the compliance with the Listing Rules.

The 2011 Share Option Scheme was terminated on 20 May 2020 such that no further share options shall be offered but the share options which had been granted during its life shall continue to be valid and exercisable in accordance with their terms of issue and in all other respects its provisions shall remain in full force and effect.

Details of the movement of the share options granted to the Directors and employees of the Group under the 2011 Share Option Scheme are as follows:

	2020		2019	
	Weighted average exercise price in HK\$ per share	of share price in HK\$		Number of share options
At 1 January  Lapsed during the year	35.45 35.45	3,379,000 (200,000)	35.45 35.45	3,639,000 (260,000)
At 31 December (note (i))	35.45	3,179,000	35.45	3,379,000

Since no share option was exercised during the year ended 31 December 2020, there was no weighted average share price (2019: Nil), and no proceeds received (2019: Nil). No share option was granted, granted for adjustment or cancelled during the year (2019: Nil).

Note:

(i) Terms of share options at the end of the reporting period were as follows:

Exercise period Exercise price per share		Number of s	hare options	
	(HK\$)	2020	2019	
31/10/2012-29/04/2022 31/10/2013-29/04/2022	35.45 35.45	1,383,000 1,796,000	1,483,000 1,896,000	
		3,179,000	3,379,000	

# 36 SHARE OPTIONS (CONTINUED)

# KPL SHARE OPTIONS SCHEMES (CONTINUED)

#### (b) 2020 SHARE OPTION SCHEME

The 2020 Share Option Scheme was adopted by KPL on 20 May 2020. Under the 2020 Share Option Scheme, the directors of KPL may, at their discretion, grant share options to executives and key employees and other persons who may make a contribution to KPL and its subsidiaries. The exercise price for any particular share option shall be such price as the board of directors of KPL may in its absolute discretion determine at the time of grant of the relevant share option subject to the compliance with the Listing Rules.

No share option has been granted under the 2020 Share Option Scheme which will expire on 19 May 2030.

#### KLN SHARE OPTIONS SCHEMES

### (a) 2013 PRE-IPO SHARE OPTION SCHEME

The 2013 Pre-IPO Share Option Scheme was adopted by KLN on 25 November 2013. Under the 2013 Pre-IPO Share Option Scheme, the Directors of KLN may, at their absolute discretion, grant share options to motivate executives and key employees and other persons who may make a contribution to the Group, and enables KLN to attract and retain individuals with experience and ability and to reward them for their contributions. The exercise price of the options granted under the Pre-IPO Share Option Scheme is the offer price pursuant to the Global Offering of the shares of KLN.

Details of the movement of the share options granted to the Directors and employees of the Group under the 2013 Pre-IPO Share Option Scheme are as follows:

	2020		2019	
	Weighted		Weighted	
	average		average	
	exercise		exercise	
	price in HK\$		price in HK\$	
	per share	Number	per share	Number
At 1 January	HK\$10.2	17,358,500	HK\$10.2	25,588,500
Exercised during the year (note (i))	HK\$10.2	(6,385,500)	HK\$10.2	(8,000,000)
Lapsed during the year (note (ii))	-	-	HK\$10.2	(230,000)
At 31 December (note (iii))	HK\$10.2	10,973,000	HK\$10.2	17,358,500

For the share options exercised during the year ended 31 December 2020, the related weighted average share price at the time of exercise was HK\$15.13 (2019: HK\$14), and the total amount of proceeds received was approximately HK\$65,132,100 (2019: HK\$81,600,000). No share option was granted, granted for adjustment or cancelled during the year (2019: Nil).

# 36 SHARE OPTIONS (CONTINUED)

# KLN SHARE OPTIONS SCHEMES (CONTINUED)

# (a) 2013 PRE-IPO SHARE OPTION SCHEME (CONTINUED)

Notes:

(i) Details of share options exercised:

Exercise price per share (HK\$)	Number of share options	
	2020	2019
10.2	6,385,500	8,000,000
(ii) Details of share options lapsed:		
Exercise price per share (HK\$)	Number of share options	
	2020	2019
10.2	-	230,000

(iii) Terms of share options at the end of the reporting period were as follows:

	Exercise price per share	Number of s	hare options
Exercise period	(HK\$)	2020	2019
19/12/2013-01/12/2023 02/12/2014-01/12/2023	10.2 10.2	3,771,500 7,201,500	6,645,000 10,713,500
		10,973,000	17,358,500

(iv) The weighted average fair value of the share options granted on 2 December 2013 to the directors and employees of the Group was HK\$1.19 per share. The valuation was based on a Binomial Model with the following data and assumptions:

Share price at grant date: HK\$8.16
Exercise price: HK\$10.2
Expected volatility!: 30% per annum
Share options life: 10 years
Average risk-free interests rate!: 2.11% per annum
Expected dividend yield: 3.35% per annum

#### Notes:

- I It was determined based on historical share price movement.
- II It is taken to be equal to the yield of Hong Kong government bonds over the exercise period.

The valuation has also taken into account the assumed rate of leaving service of 10% per annum and the assumption of early exercise of the share options by the optionholders when the share price is at least 180% of the exercise price.

The value of the share options varies with different values of certain subjective assumptions. Any change in the variables so adopted may materially affect the estimation of the fair value of the share options.

### (b) 2013 POST-IPO SHARE OPTION SCHEME

The 2013 Post-IPO Share Option Scheme was adopted by the Company on 25 November 2013 and became effective on 19 December 2013 and, unless otherwise cancelled or amended will remain in force for 10 years from that date.

Under the 2013 Post-IPO Share Option Scheme, the Directors of the Company may, at their absolute discretion, grant share options to motivate executives and key employees and other persons who may make a contribution to the Group, and enables the Company to attract and retain individuals with experience and ability and to reward them for their contributions.

The maximum number of the Company's shares which may be issued upon exercise of all options to be granted under the Post-IPO Share Option Scheme and any other scheme of the Company shall not in aggregate exceed 30% of the total number of shares in issue.

The exercise period of the share options granted is determinable and notified by the directors, and may commerce after the date of grant but shall not be later than 10 years from the date of grant.

The exercise price of the share options must be at least the highest of (i) the nominal value of an ordinary share on the date of grant; (ii) the closing price of the Company's shares on the date of the offer of the share options; and (iii) the average closing price of the Company's shares for the five trading days immediately preceding the date of the offer.

Share options do not confer rights on the holders to dividends or to vote at shareholders' meetings.

# **36 SHARE OPTIONS (CONTINUED)**

# KLN SHARE OPTIONS SCHEMES (CONTINUED)

# (b) 2013 POST-IPO SHARE OPTION SCHEME (CONTINUED)

On 9 January 2015, a total of 4,350,000 share options were granted under the Post-IPO Share Option Scheme. Out of which, 2,175,000 share options are exercisable during the period from 9 January 2015 to 8 January 2020 and 2,175,000 share options are exercisable during the period from 9 January 2016 to 8 January 2020.

A total of 1,105,000 share options were exercised during the year ended 31 December 2020, the related weighted average share price at the time of exercise was HK\$13.18 (2019: HK\$14.12), and the total amount of proceeds received was approximately HK\$13,547,300 (2019: HK\$36,044,400). As at 31 December 2020, no share options was outstanding.

The weighted average fair value of share options granted on 9 January 2015 to the directors and employees of the Group was HK\$1.95 per share. The valuation was based on a Binomial Model with the following data and assumptions:

Share price at grant date: HK\$12.18

Exercise price: HK\$12.26

Expected volatility: 20% per annum

Share options life: 5 years

Average risk free interests rate: 1.24% per annum

Expected dividend yield: 1.40% per annum

#### 37 RELATED PARTY TRANSACTIONS

Except for the related party transactions disclosed in notes 17, 23 and 28 in the consolidated financial statements, the Group had the following material related party transactions carried out in the normal course of business during the year:

# (a) SALES/(PURCHASES) OF SERVICES

	<b>2020</b> HK\$'000	<b>2019</b> HK\$'000
Fellow subsidiaries		
Logistics services income	22,120	28,786
Warehouse management fee income	8,957	5,324
Rental expense	(18,540)	(17,440)
Associates of the Group/ Kerry Properties Limited/ Kerry Group Limited		
Logistics services income	4,926	8,368
Rental expense	(24,959)	(11,382)

During the year, no new long-term lease contract under HKFRS 16 was entered into with the related parties. In 2019, the Group entered into the lease contracts with fellow subsidiaries and associates of Kerry Properties Limited which recognised an addition of right-of-use assets of HK\$37,879,000 and HK\$7,523,000 respectively.

These transactions were conducted at terms in accordance with the terms as agreed between the Group and the respective related parties.

# 37 RELATED PARTY TRANSACTIONS (CONTINUED)

### (b) KEY MANAGEMENT COMPENSATION

The key management compensation includes the salaries and other short-term benefits, excluding share option benefits, of the Board of Directors and ten (2019: eleven) senior executives who report to the Board of Directors.

	2020	2019
	HK\$'000	HK\$'000
Salaries and other short-term benefits	112,962	103,779

(c) On 28 June 2019, the Group has completed the disposal of the entire issued share capital in Dec Limited and Belminton Inc. and its subsidiaries (the "Target Companies") at a cash consideration of HK\$3.6 billion to a subsidiary of KPL, a controlling shareholder and substantial shareholder of the Group, with a disposal gain of approximately HK\$2 billion. The Group, on the same day, has entered into the agreements with the Target Companies on the provision of building management and related services.

### **38 SUBSEQUENT EVENTS**

On 10 February 2021, a joint announcement was made amongst Flourish Harmony Holdings Limited (the "Offeror"), an indirectly wholly-owned subsidiary of S.F. Holding Co., Ltd., the Company and KPL, a controlling shareholder and substantial shareholder of the Group (the "Joint Announcement"). As set out in the Joint Announcement, J.P. Morgan Securities (Asia Pacific) Limited (acting on behalf of the Offeror) will make a pre-conditional voluntary partial cash offer to acquire 931,209,117 Shares (representing approximately 51.8% of the Shares in issue as at the date of the Joint Announcement), at the offer price of HK\$18.8 in cash per Share (the "Partial Offer"). The Offeror will extend an appropriate partial offer to the option holders to cancel a total of 51.8% of the outstanding share options as at the Final Closing Date (as defined in the Joint Announcement) at HK\$8.6 in cash per share option.

In addition to the offer price and subject to certain conditions (including the completion of the Warehouses Sale (as defined in the Joint Announcement), the requisite Shareholders' approvals having been obtained and the Partial Offer becoming or being declared unconditional in all respects), the Company will declare a special dividend of \$7.28 per Share. Therefore, the offer price plus special dividend received by a Shareholder for every Share in respect of which that Shareholder validly accepts the Partial Offer and which is taken up by the Offeror under the Partial Offer would amount to HK\$26.08.

# 38 SUBSEQUENT EVENTS (CONTINUED)

On 25 March 2021, the Group, as the vendor, entered into two definitive transaction documents with KHL, the ultimate holding company, as the purchaser, to sell (i) the entire share capital of 9 target warehouse companies at the total consideration of HK\$13,500 million and (ii) certain target companies in Taiwan at the aggregate consideration of approximately NTD4,537 million, subject to adjustments based on carrying book value in the completion accounts.

KHL will appoint Kerry Warehouse (Hong Kong) Limited (the "Warehouse Manager"), an indirect wholly-owned subsidiary of the Group, as the overall manager for the provision of warehouses management services for fees negotiated on an arms' length basis for an initial term of three years, commencing on the date of completion of the Warehouses Sale, and subject to the Warehouses Manager having duly performed and observed all terms and conditions of certain warehouse management agreement in all material respects, the term is renewable at the option of the Warehouse Manager for a further three years.

Upon the completion of the sale of warehouses and subject to certain conditions (including the Partial Offer becoming or being declared unconditional in all respects), the Company will declare the special dividend of HK\$7.28 per share to distribute substantially all of the proceeds from the Warehouse Sale. The proceeds from the Taiwan Business Sale (as defined in the Joint Announcement) are expected to be retained by the Company to support the ongoing growth and development of the Group.

# 39 STATEMENT OF FINANCIAL POSITION AND RESERVE MOVEMENT OF THE COMPANY

# STATEMENT OF FINANCIAL POSITION OF THE COMPANY

	<b>2020</b> HK\$'000	<b>2019</b> HK\$'000
ASSETS AND LIABILITIES		
Non-current asset		
Subsidiaries	1,724,125	1,815,042
Current assets		
Financial assets at fair value through profit or loss	121,426	116,615
Prepayments	3,632	8,689
Amounts due from subsidiaries	10,772,366	8,913,971
Cash and bank balances	267,370	604,520
	11,164,794	9,643,795
Current liabilities		
Accrued charges	89,251	43,978
Amounts due to subsidiaries	3,434,939	6,589,808
	3,524,190	6,633,786
ASSETS LESS LIABILITIES	9,364,729	4,825,051
EQUITY		
Share capital	898,600	858,102
Share premium	3,962,825	3,236,063
Retained profits	4,490,249	707,886
Share options reserve	13,055	23,000
TOTALEQUITY	9,364,729	4,825,051

The statement of financial position of the Company was approved by the Board of Directors on 25 March 2021 and was signed on its behalf.

KUOK Khoon Hua	MA Wing Kai William
Director	Director

# 39 STATEMENT OF FINANCIAL POSITION AND RESERVE MOVEMENT OF THE COMPANY (CONTINUED)

#### STATEMENT OF FINANCIAL POSITION OF THE COMPANY (CONTINUED)

				Share	
	Share	Share	Retained	option	
	capital	premium	profits	reserve	Total
	HK\$'000	HK\$'000	HK\$'000	HK\$'000	HK\$'000
At 1 January 2019	852,632	3,108,610	1,184,753	38,553	5,184,548
Profit for the year	-	-	551,103	-	551,103
2018 final dividend paid	-	-	(273,954)	-	(273,954)
2019 interim dividend paid	-	-	(154,326)	-	(154,326)
2019 special dividend paid	-	-	(599,964)	-	(599,964)
Exercise of pre-IPO share option scheme allotment	4,000	87,146	-	(9,546)	81,600
Exercise of post-IPO share option scheme allotment	1,470	40,307	-	(5,733)	36,044
Share option lapsed	-	-	274	(274)	-
At 31 December 2019	858,102	3,236,063	707,886	23,000	4,825,051
At 1 January 2020	858,102	3,236,063	707,886	23,000	4,825,051
Profit for the year	-	-	4,550,236	-	4,550,236
2019 final dividend paid	-	-	(322,917)	-	(322,917)
2020 interim dividend paid	-	-	(197,126)	-	(197,126)
2020 special dividend paid	-	-	(248,014)	-	(248,014)
Issuance of shares	38,223	673,102	-	-	711,325
Exercise of pre-IPO share option scheme allotment	3,193	69,545	-	(7,606)	65,132
Exercise of post-IPO share option scheme allotment	552	15,150	-	(2,155)	13,547
Shares buy back	(1,470)	(31,035)	-	-	(32,505)
Share option lapsed	-	-	184	(184)	-
At 31 December 2020	898,600	3,962,825	4,490,249	13,055	9,364,729

# 40 GROUP STRUCTURE - PRINCIPAL SUBSIDIARIES

At 31 December 2020, the Company held interests in the following principal subsidiaries:

	Name	Place of incorporation and principal place of operation	Principal activities	Issued share capital <sup>(7)</sup> / registered capital	Interest hel	d indirectly
					2020	2019
(12)	ABX Express (M) Sdn. Bhd.	Malaysia	Express business	MYR5,000,000 MYR20,000,000 <sup>(8)</sup>	100%	100%
(12)	APEX Maritime Co., Inc.	US	Freight forwarding	US\$238,203 <sup>(9)</sup>	100%	51%
(12)	APEX Maritime Co. (LAX), Inc.	US	Freight forwarding	US\$100,000 <sup>(9)</sup>	100%	51%
(1)(12)	ASAV Logistics Services Inc.	Turkey	Freight forwarding	TRY3,000,000	80%	70%
(1)(3)(12)	Beijing Kerry Logistics Ltd.	PRC	Logistics business	US\$12,000,000	100%	100%
(1)(4)	Beijing Tengchang International Transportation Service Co., Ltd.	PRC	Freight forwarding	RMB15,000,000	51%	51%
(1)(3)(12)	Chengdu Kerry Shudu Logistics Co., Ltd.	PRC	Logistics business	RMB50,000,000	100%	100%
	Columbia International Removals Limited	НК	Logistics business	HK\$5,000,000	90%	90%
(1)(3)(12)	CV Global Logistics (Beijing) Limited	PRC	Logistics business	RMB50,000,000	100%	100%
(12)	E.A.E. Freight & Forwarding Sdn. Bhd.	Malaysia	Road freight	MYR500,000	100%	100%
(12)	F.D.I Co.,Ltd	Vietnam	Freight forwarding	VND20,000,000,000	70%	70%
(12)	${\sf GlobalinkTransportationandLogisticsWorldwideLLP}$	Kazakhstan	Freight forwarding	KZT391,027,000	51%	51%
	International Enterprise Co. Limited	HK	Investment holding	HK\$10,010	100%	100%
(1)(3)(12)	Jiachang (Zhuhai) Logistics Limited	PRC	Logistics business	RMB121,500,000	100%	100%
(1)(2)(12)	KART (China) Co., Ltd	PRC	Road freight	RMB20,000,000	100%	100%
(1)(12)	KART (Thailand) Limited	Thailand	Road freight	THB80,000,000	100%	100%
(12)	KART (Viet Nam) Company Limited	Vietnam	Road freight	VND4,173,000,000	100%	100%
(12)	Kerry Adco Logistics B.V.	Netherlands	Freight forwarding	EUR227,000	100%	100%
	Kerry Business Outsourcing Solutions Limited	НК	Documents storage	HK\$2	100%	100%
	Kerry Cargo Centre Limited	НК	Warehouse ownership	HK\$2	100%	100%
(1)(3)(12)	Kerry Chemical Logistics (Zhangjiagang) Ltd.	PRC	Logistics business	RMB10,000,000	100%	-
	Kerry Coffee (Hong Kong) Limited	НК	Trading business	HK\$100,000	100%	100%
(1)(4)(12)	Kerry Cold Chain Solution Ltd.	PRC	Cold chain solution logistics	RMB50,000,000	51%	51%

		Place of				
		incorporation				
		and principal	Date stood	Issued		
	A.I.	place of	Principal	share capital <sup>(7)</sup> /		11 12 11
	Name	operation	activities	registered capital	Interest hel	d indirectly
					2020	2019
	Kerry Cold Store (Hong Kong) Limited	НК	Warehouse operator	HK\$20	100%	100%
	Kerry Distribution (Hong Kong) Limited	HK	Transportation and distribution services	HK\$500,000	100%	100%
	Kerry Distribution Services (Hong Kong) Limited	НК	Transportation and distribution services	HK\$10,000	100%	100%
(4)(12)	Kerry EAS Logistics Limited	PRC	Logistics business	RMB270,000,000	70%	70%
	Kerry eCommerce Limited	HK	Logistics business	HK\$10,000	60%	42.71%
	Kerry Express (Hong Kong) Limited	НК	Courier services and logistics	HK\$5,000,000	60%	83.75%
(1)(15)	${\sf KerryExpress(Thailand)PublicCompanyLimited}$	Thailand	Express business	THB870,000,000	52.14%	63%
(12)	Kerry Express (Viet Nam) Company Limited	Vietnam	Express business	VND206,000,000,000	100%	100%
(12)	Kerry Far East Logistics (Bangladesh) Limited	Bangladesh	Freight forwarding	BDT10,000,000	70%	70%
(1)(3)(12)	Kerry FFTZ Warehouse (Shenzhen) Ltd.	PRC	Logistics business	HK\$70,000,000	100%	100%
	Kerry Freight (Hong Kong) Limited	HK	Freight forwarding	HK\$2,760,000	100%	100%
(1)	Kerry Freight (Korea) Inc.	South Korea	Freight forwarding	KRW500,000,000 <sup>(9)</sup>	100%	100%
(12)	Kerry Freight (Senegal) Sarl	Senegal	Freight forwarding	XOF1,000,000	100%	100%
	Kerry Freight (Singapore) Pte. Ltd.	Singapore	Freight forwarding	SGD500,000	75%	75%
(12)	Kerry Freight (USA) Incorporated	US	Freight forwarding	US\$1,000,000	100%	51%
	Kerry Freight International Company Limited (Formerly known as Kerry Speedy Logistics Co., Ltd.)	Taiwan	Freightforwarding	NTD100,000,000	100%	71.47%
(12)	Kerry Freight Myanmar Limited	Myanmar	Freight forwarding	US\$100,000	100%	100%
(1)(3)(12)	Kerry IMS Chemical Logistics (Cangzhou) Ltd.	PRC	Logistics business	RMB10,000,000	100%	-
(1)(2)(12)	Kerry IMS Chemical Storage and Transportation (Shanghai) Co., Ltd (Formerly known as Shanghai Hui Cheng Logistics Co., Ltd.)	PRC	Logistics business	RMB30,000,000	100%	100%
(5)(6)(12)	Kerry Indev Logistics Private Limited	India	Freight forwarding	INR15,357,400	50%	50%
(12)	${\sf Kerry  Integrated  Logistics  (Viet  Nam)  Co., Ltd}$	Vietnam	Logistics business	US\$7,900,000	100%	100%
	Kerry Logistics (Australia) Pty Ltd	Australia	Logistics business	AUD2,000,000	100%	100%

		Place of				
		incorporation				
		and principal		Issued		
		place of	Principal	share capital <sup>(7)</sup> /		
	Name	operation	activities	registered capital	Interest hel	d indirectly
					2020	2019
(1)(12)	Kerry Logistics (Bangna) Limited	Thailand	Logistics business	THB500,000,000	100%	100%
(12)	Kerry Logistics (Cambodia) Pte. Ltd.	Cambodia	Freight forwarding	KHR96,960,000	100%	100%
	Kerry Logistics (Canada) Inc.	Canada	Freight forwarding	CAD301	95%	95%
(1)(3)(12)	Kerry Logistics (China) Investment Limited	PRC	Investment holding	US\$204,200,000	100%	100%
	Kerry Logistics (Germany) GmbH	Germany	Freight forwarding	EUR50,000	100%	100%
(1)(3)(12)	Kerry Logistics (Hainan) Co., Ltd.	PRC	Logistics business	US\$18,000,000	100%	-
	Kerry Logistics (Hong Kong) Limited	HK	Logistics business	HK\$10,000,000	100%	100%
(1)(12)	Kerry Logistics (Japan) Limited	Japan	Freight forwarding	JPY100,000,000	100%	100%
(1)(3)(12)	Kerry Logistics (Kunshan) Ltd.	PRC	Logistics business	HK\$128,000,000	100%	100%
(12)	Kerry Logistics (Macau) Limited	Macau	Logistics business	MOP100,000	51%	51%
(12)	Kerry Logistics (Oceania) Limited	New Zealand	Freight forwarding	NZD250,000	57.15%	57.15%
	Kerry Logistics (Oceania) Pty. Ltd.	Australia	Freight forwarding	AUD1,000,000	57.15%	57.15%
(12)	Kerry Logistics (Phils.), Inc.	Philippines	Freight forwarding	PHP16,000,000	51%	51%
(12)	Kerry Logistics (South Africa) (Pty) Ltd	South Africa	Freight forwarding	ZAR100,000	100%	100%
(12)	Kerry Logistics (Spain), S.A.U.	Spain	Freight forwarding	EUR120,202	100%	100%
	Kerry Logistics (Sweden) AB	Sweden	Freight forwarding	SEK500,000	100%	100%
(1)(12)	Kerry Logistics (Thailand) Limited	Thailand	Logistics business	THB160,000,000	100%	100%
	Kerry Logistics (UK) Limited	United Kingdom	Freight forwarding	GBP20,000	100%	100%
(3)(12)	Kerry Logistics (Wuxi) Co., Ltd	PRC	Logistics business	HK\$125,000,000	100%	100%
(3)(12)	Kerry Logistics (Xiamen) Co., Ltd.	PRC	Logistics business	RMB78,000,000	100%	100%
(3)(12)	Kerry Logistics (Zhengzhou) Limited	PRC	Logistics business	RMB50,000,000	100%	100%
(1)(3)(12)	Kerry Logistics Anhui Co., Ltd.	PRC	Logistics business	RMB36,000,000	100%	100%
(12)	Kerry Logistics Bahrain WLL	Bahrain	Freight forwarding	BHD80,000	100%	100%
(12)	Kerry Logistics Centre (Tampines) Pte. Ltd.	Singapore	Logistics business	SGD400,000	100%	100%
	Kerry Logistics Do Brasil – Transportes Internacionais Ltda	Brazil	Freight forwarding	BRL8,334,374	100%	100%

		Place of				
		incorporation				
		and principal		Issued		
		place of	Principal	share capital <sup>(7)</sup> /		
	Name	operation	activities	registered capital	Interest hel	d indirectly
					2020	2019
	Kerry Logistics Engineering Limited	HK	Logistics solution engineering and consultancy services	HK\$5,000,000	41%	41%
(12)	Kerry Logistics Management (Asia) Pte. Ltd.	Singapore	Management services	SGD230,500,000	100%	100%
(1)(3)(12)	${\sf Kerry Logistics Management (Shanghai) Company Limited}$	PRC	Supply chain solutions	US\$2,000,000	100%	100%
	Kerry Logistics Mexico S.A. de C.V.	Mexico	Freight forwarding	MXN150,000 <sup>(10)</sup> MXN100,000 <sup>(11)</sup>	100%	100%
(12)	Kerry Logistics Services (Middle East) FZCO	UAE	Freight forwarding	AED10,000,000	75%	75%
(5)(12)	Kerry Logistics Lanka (Private) Limited	Sri Lanka	Freight forwarding	LKR30,000,000	51%	51%
	Kerry Medical Limited	HK	Pharmaceutical logistics business	HK\$10,000	80%	80%
	Kerry PC3 Limited	HK	Logistics business	HK\$1	100%	100%
	Kerry Pharma (Hong Kong) Limited	HK	Pharmaceutical logistics business	HK\$500,000	80%	80%
(12)	Kerry Project Logistics (Italia) S.p.A.	Italy	Logistics business	EUR3,000,000	100%	100%
(12)	Kerry Project Logistics (Kazakhstan) LLP	Kazakhstan	Logistics business	KZT88,800,000	100%	100%
(1)(12)	Kerry Project Logistics (Turkmenistan) ES	Turkmenistan	Logistics business	TMT80,000	100%	100%
(12)	Kerry Project Logistics Middle East LLC	UAE	Logistics business	AED500,000	100%	100%
(1)	Kerry Siam Seaport Limited	Thailand	Seaport operation	THB650,000,000	79.92%	79.92%
(13)	Kerry TC Warehouse 1 (Block A) Limited	BVI,HK	Warehouse ownership	US\$1	100%	100%
(13)	Kerry TC Warehouse 1 (Block B) Limited	BVI,HK	Warehouse ownership	US\$1	100%	100%
	Kerry TC Warehouse 2 Limited	HK	Warehouse ownership	HK\$10,000	100%	100%
(1)(6)(12)(1	4) Kerry TJ Logistics Company Limited	Taiwan	Logistics business	NTD4,670,004,980	49.67%	49.67%
	Kerry Warehouse (Fanling 1) Limited	HK	Warehouse ownership	HK\$2	100%	100%
	Kerry Warehouse (Hong Kong) Limited	HK	Warehouse operator	HK\$25,000,000	100%	100%
	Kerry Warehouse (Kwai Chung) Limited	HK	Warehouse ownership	HK\$30,000	100%	100%
	Kerry Warehouse (Sheung Shui) Limited	HK	Warehouse ownership	HK\$5,000,000	100%	100%

219

		Place of				
		incorporation				
		and principal		Issued		
		place of	Principal	share capital <sup>(7)</sup> /		
	Name	operation	activities	registered capital	Interest hel	d indirectly
					2020	2019
	Kerry Warehouse (Tsuen Wan) Limited	HK	Warehouse ownership	HK\$2	100%	100%
	KerryFlex Supply Chain Solutions Limited	HK	Supply chain solutions	HK\$5,000,000	100%	100%
(1)(4)(12)	Pacific Logistics Corporation Limited	PRC	Rail logistics	RMB55,016,130	50%	50%
(12)	PT. Kerry Logistics Indonesia	Indonesia	Freight forwarding	IDR21,681,266,732	51%	51%
(3)(12)	$\label{thm:constraints} QingdaoSCODemoZoneKerryLogisticsCo., Ltd.$	PRC	Logistics business	US\$15,000,000	100%	100%
	Saison Food Service Limited	HK	Trading business	HK\$300,000	100%	100%
(1)(3)(12)	Shanghai Fengjia Warehouse Services Co., Ltd.	PRC	Logistics business	US\$40,000,000	100%	100%
(1)(4)	Shanghai TCI Freight Forwarding Co., Ltd.	PRC	Freight forwarding	RMB70,000,000	51%	51%
(1)(2)	ShanghaiWisdomGlobalLogisticsCo., Ltd.	PRC	Freight forwarding	RMB10,000,000	70%	70%
(1)(4)(12)	Shenzhen Kerry Yantian Port Logistics Company Limited	PRC	Logistics business	RMB88,000,000	55%	55%
	Taishan Insurance Brokers Limited	HK	Insurance brokers	HK\$1,000,000	100%	100%
(12)	Taiwan Kerry Investment Company Limited	Taiwan	Investment holding	TWD200,000,000	100%	100%
	The Meat Lab Limited	НК	Semi-automated raw meat processing and packing	HK\$10,000	51%	51%
	Times E-commerce Limited	HK	Logistics business	HK\$2,000,000	60%	42.71%
	Times Express Limited	HK	Express business	HK\$100	60%	-
	Transpeed Cargo (S) Pte. Ltd.	Singapore	Freight forwarding	SGD100,000	75%	75%
(12)	Tuvia Italia S.p.A.	Italy	Freight forwarding	EUR1,130,050	100%	90%
(12)	UTS Logistics Sdn. Bhd.	Malaysia	Express business	MYR500,000	100%	100%
	Wah Cheong Company, Limited	HK	General merchants	HK\$15,000,000	100%	100%

There is no non-controlling interest that is individually significant to the Group.

None of the subsidiaries had issued any debt securities outstanding at the end of the year or at any time during the year.

Notes: (1) English translation of name only (2) Domestic corporation (3) Wholly foreign-owned enterprise (4) Sino-foreign equity joint venture enterprise (5) Companies having a financial accounting period which is not coterminous with the Group (6) Control is obtained by the Group through obtaining power over the investee, exposure or rights, to variable returns from its involvement with the investee, and the ability to use its power over the investee to affect the amount of the investor's returns. (7) All being ordinary shares and fully paid up except otherwise stated (8) Redeemable preference shares (9) Common shares/common stock (10) Fixed capital shares (11) Variable capital shares (12) Companies not audited by Pricewaterhouse Coopers (13) Companies incorporated in BVI and operating in HK (14) Listed company on Taiwan Stock Exchange Corporation. The market value of the Group's investment in Kerry TJ amounted to HK\$2,869,000,000 as at

- (15) Listed company on The Stock Exchange of Thailand. The market value of the Group's investment in Kerry Express Thailand amounted to HK\$11,532,000,000 as at 31 December 2020.
- HK Hong Kong Special Administrative Region
- BVI British Virgin Islands

31 December 2020.

UAE United Arab Emirates

# **DEFINITIONS**

"1H" or "2H" first half or second half

"3PL" third party logistics

"AGM" annual general meeting of the Company to be held on Wednesday, 26 May 2021

"Apex" or "Kerry Apex"

14 wholly-owned US subsidiaries of KLN Investment, an indirect wholly-owned

subsidiary of the Company

"Asia" Asia continent, for the purpose of this annual report only, excludes Greater China

and Middle East

"Board" the board of Directors

"Bye-laws" the bye-laws of the Company, as amended from time to time

"Caninco" Caninco Investments Limited, a wholly-owned subsidiary of KHL

"CG Code" the Corporate Governance Code contained in Appendix 14 to the Listing Rules

"Companies Ordinance" the Companies Ordinance of Hong Kong (Chapter 622 of the Laws of Hong

Kong), as amended, supplemented or otherwise modified from time to time

"Company" or "KLN" Kerry Logistics Network Limited, incorporated in the British Virgin Islands and

continued into Bermuda to become an exempted company with limited liability,

the Shares of which are listed on the Main Board of the Stock Exchange

Controlling

Shareholder(s)"

shall have the meaning ascribed to it under the Listing Rules

"Darmex" Darmex Holdings Limited, a wholly-owned subsidiary of KHL

"Director(s)" director(s) of the Company

"Dividend Payout Ratio" the percentage of the Group's core net profit paid to Shareholders as dividends,

excluding special dividend

**Executive Director** 

Europe, Middle East and Africa

**Environmental Management Systems** 

environmental, social and governance

food and beverage

the audited consolidated financial statements of the Group for the year ended

31 December 2020

gross floor area

"Global Offering" the initial public offering of the Shares whereby the Shares were listed on the

Main Board of the Stock Exchange on 19 December 2013

"Greater China" Mainland China, Hong Kong, Macau and Taiwan

the Company and its subsidiaries

"HACCP" Hazard Analysis Critical Control Point

"HK\$" or "HKD" Hong Kong dollars, the lawful currency of Hong Kong

Hong Kong Accounting Standards

"HKFRS" Hong Kong Financial Reporting Standards

"HKICPA" Hong Kong Institute of Certified Public Accountants

"HKSAR"

Hong Kong Special Administrative Region of PRC

Hong Kong warehousing business

Hopemore Ventures Limited, a subsidiary of KHL

223

"IATA" International Air Transportation Association

"IFF" international freight forwarding

"L" integrated logistics

"INED" Independent Non-executive Director

"Joint Announcement" the announcement jointly published by the Company, KPL and the Offeror on

10 February 2021

"KEAS" Kerry EAS Logistics Limited, a limited company established under the law of the

PRC, an indirect 70%-owned subsidiary of the Company

"Kerry Europe" Kerry Logistics Holding (Europe) Limited, an indirect wholly-owned subsidiary of

the Company

"Kerry Express Thailand" Kerry Express (Thailand) Public Company Limited, a public company with limited

liability registered in Thailand and listed on The Stock Exchange of Thailand on

24 December 2020 (stock code: KEX), is a subsidiary of the Company

"Kerry Mining" Kerry Mining (Mongolia) Limited, a subsidiary of KHL

"Kerry TJ" Kerry TJ Logistics Company Limited, incorporated under the laws of Taiwan and

listed on Taiwan Stock Exchange (stock code: 2608), is a deemed subsidiary of

the Company

"Kerry US" Kerry Logistics Holding (US) Limited, an indirect wholly-owned subsidiary of the

Company

"KGL" Kerry Group Limited, one of the Controlling Shareholders of the Company

"KHL" Kerry Holdings Limited, a wholly-owned subsidiary of KGL

"KLN Investment" KLN Investment (US) LLC, a limited liability company incorporated in Delaware,

an indirect wholly-owned subsidiary of the Company

"KPL" Kerry Properties Limited, an exempted company incorporated in Bermuda with

limited liability, the shares of which are listed on the Main Board of the Stock Exchange (stock code: 683), and is one of the Controlling Shareholders of the

Company

"Listing Rules" the Rules Governing the Listing of Securities on the Stock Exchange, as amended

from time to time

"Macau" Macao Special Administrative Region of PRC

"Mainland China" The People's Republic of China and, for the purpose of this annual report only,

excludes Hong Kong, Macau and Taiwan

"Majestic" Majestic Tulip Limited, a subsidiary of KHL

"Medallion" Medallion Corporate Limited, a subsidiary of KHL

"Model Code" the Model Code for Securities Transactions by Directors of Listed Issuers as set

out in Appendix 10 to the Listing Rules

"MT Programme" Management Trainee Programme

"NED" Non-executive Director

"NVOCC" non-vessel operating common carrier

"Ocean Fortune" Ocean Fortune Enterprises Limited, a subsidiary of KGL

"Oceania" Australia and New Zealand, for the purpose of this annual report only

"Offeror" Flourish Harmony Holdings Company Limited, a company incorporated in the

Cayman Islands, an indirect wholly-owned subsidiary of S.F. Holding

Ordinary Share(s) or

"Share(s)

share(s) of nominal value of HK\$0.50 each of the Company, or, if there has been a subdivision, consolidation, reclassification or reconstruction of the share capital of the Company, shares forming part of the ordinary share capital of the

Company

"Post-IPO Share

Option Scheme"

post-IPO share option scheme of the Company

"PRC" The People's Republic of China

"Pre-IPO Share pre-IPO share option scheme of the Company

**Option Scheme**"

"Proposed Acquisition" the proposed acquisition by KLN Investment of the remaining shares of the

Target Group, representing 49% equity interests of each of the entities forming

the Target Group

"Proposed Spin-off" the proposed spin-off and separate listing of the shares of Kerry Express

Thailand on The Stock Exchange of Thailand

"Q1 or Q2" first quarter or second quarter

"R&D" research and development

"Registers of Members" registers of members of the Company

"Renminbi" or "RMB" Renminbi, the lawful currency of Mainland China

"Rubyhill" Rubyhill Global Limited, a subsidiary of KHL

"S.F. Holding" S.F. Holding Co., Ltd., a joint stock company incorporated in the PRC with limited

liability and the shares of which are listed on the Shenzhen Stock Exchange

"Science Park Logistics" Science Park Logistics Co., Ltd., incorporated under the laws of Taiwan with

limited liability by shares, a deemed subsidiary of the Company

"SFO" Securities and Futures Ordinance (Chapter 571 of the Laws of Hong Kong)

"Share Award Scheme" share award scheme of the Company

"Shareholders" the holders of the Shares

"Stock Exchange" The Stock Exchange of Hong Kong Limited

"Transpeed" Transpeed Cargo (S) Pte. Ltd., a private company limited by shares incorporated

in Singapore, an indirect 75%-owned subsidiary of the Company

"UNICEF" The United Nations Children's Fund

"United Beauty" United Beauty Limited, a subsidiary of KHL

"United States" or "US" the United States of America, its territories and possessions, any State of the

United States, and the District of Columbia

"Vencedor" Vencedor Investments Limited, a subsidiary of KHL

"YEA" Kerry Logistics Young Executives Academy



# VOICE

**VALUE CREATION** We create real value for growth. **OPENNESS** We believe in true openness and at every level of the organisation. **INTEGRITY** Our company. **COMMITMENT** As a service provider expectations. **EXCELLENCE** We believe in excellence

#### ANNUAL REPORT 2020

www.kln.com



(Incorporated in the British Virgin Islands and continued into Bermuda as an exempted company with limited liability)

